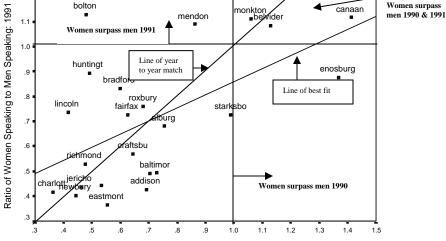
FIGURE X-I Women's Participation Compared to Men's: Back to Back Meetings

Plot 1 Ratios of Women to Men Speaking

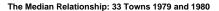
Plot 2 Ratios of Women to Men Speaking

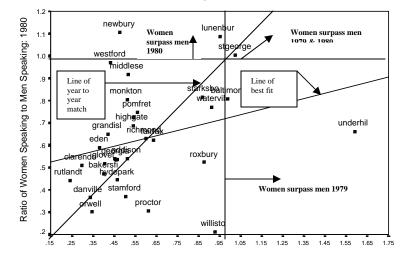


1.2



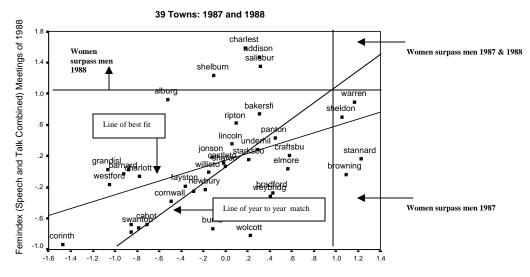
Ratio of Women Speaking to Men Speaking: 1990





Ratio of Women Speaking to Men Speaking: 1979





Femindex (Speech and Talk Combined) Meetings of 1987