
## MU 109 (Feurzeig) Assignment 2 (3 pages)

Name:
-------

## Read MGTA, chapters 3 and 5 and complete the following.

Identify these key signatures.






Write the requested key signatures.


Make sure you place accidentals in the conventional order and octave.

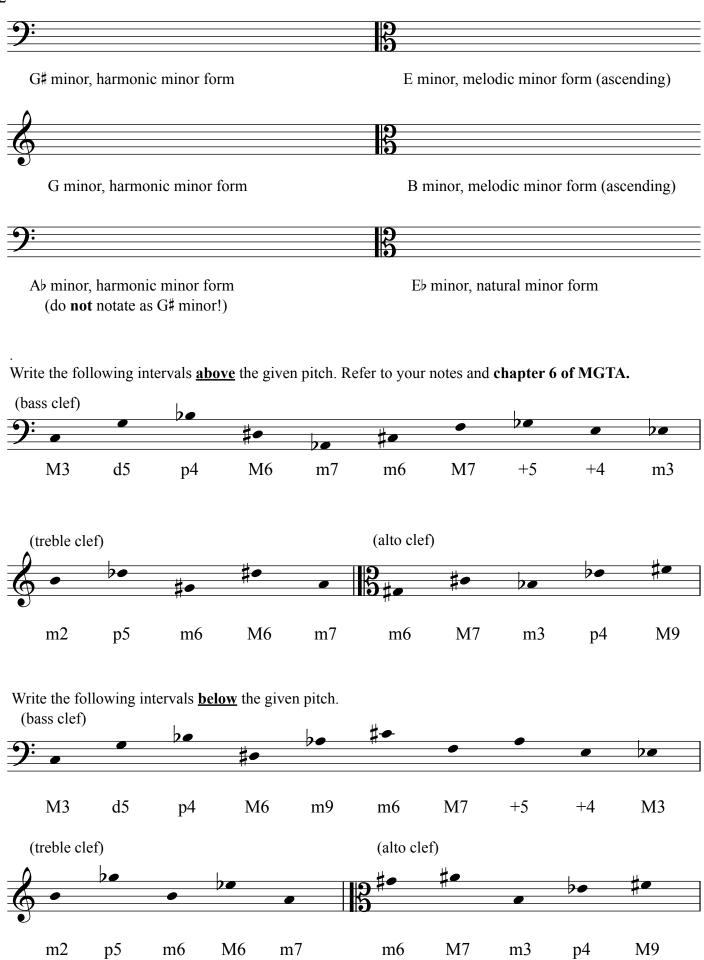
Make your accidentals the right size (spanning a 5th top to bottom), with left-right lines angled slightly upwards.



Write the requested scale forms **without** notating the key signatures, using individual accidentals instead. Be sure to note the **clef**.


Use **half notes** to practice drawing stems of proper length and on the proper side of the notehead.






Write the indicated major pentatonic scales scale forms **without** notating the key signatures, using individual accidentals instead. Refer to **MGTA pp. 63-64**.

Be sure to note the **clef and use <u>half notes</u>** with stems of proper length and on the proper side of the notehead. Write the corresponding major scale degree under each note, as in the example.



Write the indicated major pentatonic scales scale forms using key signatures.

Be sure to note the **clef and use <u>half notes</u>** with stems of proper length and on the proper side of the notehead. Write the corresponding major scale degree under each note.



Also memorize the standard scale degree names (tonic, supertonic, mediant, etc.). Refer to MGTA pp. 62-63.

Finally: be sure you not only understand these scale concepts, but can write and recognize them <u>fluently</u>. Online drills such as those at **teoria.com** may be useful.