



Grape Origins

Vitis vinifera: Middle East into Mediterranean Europe

- Evidence of winemaking traced to at least 6000 B.C.
- Domestication occurred ~3200 B.C.
- Shiraz known by 800's AD

Romans spread winemaking across Europe

By 100 AD, Rhine valley (Germany) had extensive plantations

Spanish initially brought wines and vines to America during exploration and settlement

- East coast vines died
- West (Califonia, NM) flourished



Modern Advances in Viticulture

Late 1800's, *Phylloxera* spread to France & other parts of Europe

- Rootstocks from North American vines were (are) used to confer resistance
- · 'French American' hybrids developed to breed resistance

Fungal diseases from New World (Downy Mildew)

Bordeaux mixture, 1880's

Commodification of grapes and wine

· Research on trellis design, cultivars, clones

2000: Spread to non-traditional sites

- North: Idaho, Iowa, VT
- South: Florida, TX



Grapes in Vermont (and other crazy cold places)

Vermont: 22 bonded (grape) wineries; ~ 200 acres grapes?

Minnesota: 30 wineries, 700 acre (2009)

Iowa: 85 wineries, 1200 acres (2010)

Kentucky: 50 wineries, 500 acres

Idaho: 40+ wineries, 1500 acres



Why is there a developing winegrape industry in Vermont now?

GLOBAL WARMING??

Breeding of cold-hardy, high quality wine












"New" Cold-Hardy Wine Grape Cultivars



Grape growing limitations

COLD!!

Majority of grapes (table, wine) are vinifera

-15°F at best

Native grape industry includes Concord (#1), Delaware, Himrod, Catawba

- -20 to -30°F BUT
- Require long growing season and...
- Commodity markets in major growing areas depress prices for marginal sites



Is your site suitable for grapes?

Climate	Topography	Soils	
• Winter	• Relative	• Drainage	
Temperatures *	Elevation*	Moisture Holding	
Spring Frosts	Nearness to a	Capacity	
 Length of Growing 	large body of water*	• pH	
Season	11 010 01	 Fertility 	
 Growing Degree 	• Degree of	 Organic Matter 	
Days	Slope		
Precipitation	 Direction of 		
ricopitation	Slope		



Winter Temperatures

Determine what cultivars can be grown & how productive they will be.

Cane buds are the most tender portion of a grape vine.

A compound bud with the potential to produce 3 or more shoots.

- 1° bud: The most productive.
- 2° bud: Less productive; varies with type & cultivar.
 - American types 50% or less productive
 - French hybrids 60-80% as productive.
- 3° bud: Very un-productive





Challenges with Growing Grapes in Vermont

Bud injury occurs between -10 and -25 degrees F.

Select cultivars which mature within your growing season (frost free period).

Success depends upon selected cultural management practices

KEY-

- Protect vines from cold at the most critical stages
 - Variety selection (genetic hardiness)
 - Site selection (meso/micro climate)
 - Winter protection (training/protection)
 - Vegetative management (healthy tissue, retard bud break)



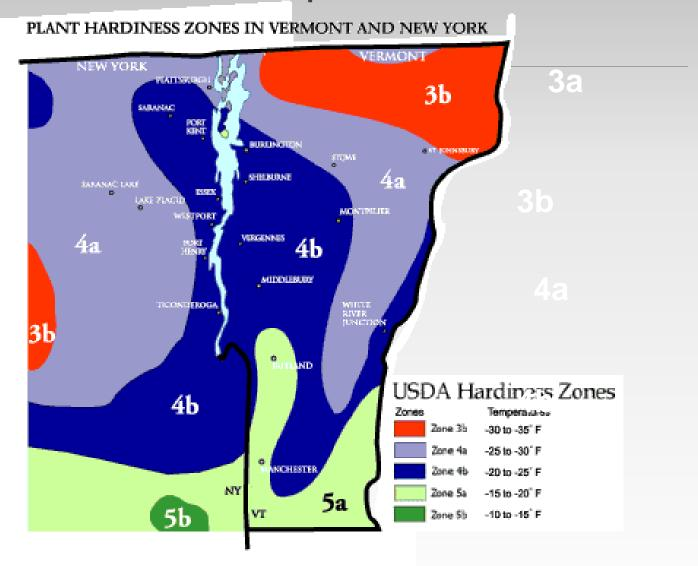
Classification of Vine Hardiness

Based on the temperature at which injury begins to occur

Temp. (F°)	Category	Suitable Type	
≥ 0	Very cold tender	Almost any.	
- 5	Cold tender	Most northern vinifera.	
- 10	Moderately Hardy	Hardy <i>vinifera</i> , moderately hardy French hybrids.	
- 15	Hardy	Hardy French hybrids, most <i>labrusca</i> .	
≤ - 20	Very hardy	Hardy <i>labrusca</i> , most <i>riparia</i> hybrids.	



USDA Hardiness Zone Map





Length of the Growing Season

Frost-Free Days	Suitability for Grapes		
< 150	Unacceptable ?		
150 to 160	Marginal: Only early season maturing varieties.		
160 to 170	Satisfactory: Early & most mid-season maturing varieties.		
170 to 180	Good: Early, mid-season & some late-season varieties.		
> 180	Excellent: Most varieties.		

Is often very site specific.



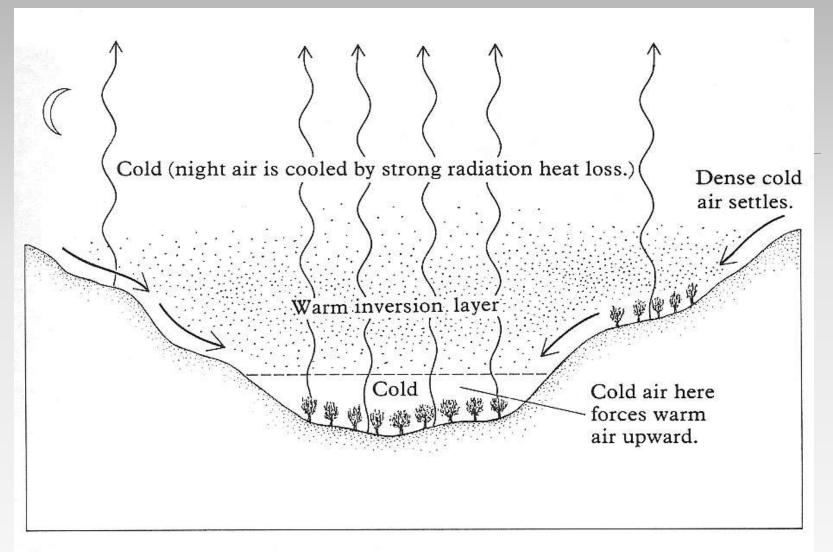


Figure 15-17 A schematic view of a valley with trees planted on the floor and up a slope. On clear, still nights, strong radiation heat loss at the earth's surface cools the air. The dense cold air that is formed settles at the bottom of the valley, forcing warmer air up to a higher level—thus producing a temperature inversion, which is advantageous to the trees on the slope on frosty nights.




UNIVERSITY OF VERMONT

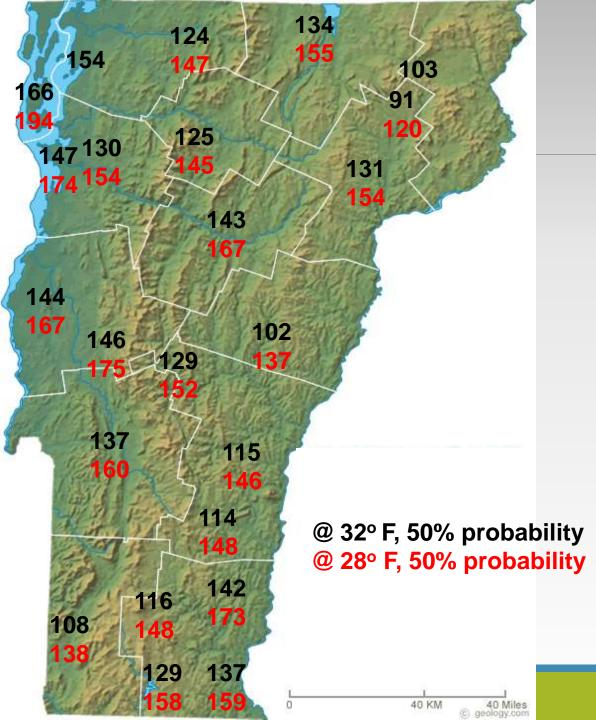
Lake effects





Lake effects





Frost Free Days

Sample Weather Data

Climate Variables for VT Locations, 1971-2000 (NOAA)

	Last<29	First<29	FFD (29F)	GDDb50
Burlington	24-Apr	16-Oct	175	2373
Berlin	29-Apr	11-Oct	165	1865
Cornwall	25-Apr	10-Oct	168	2331
East Haven	16-May	5-Sep	112	1046



Soil Selection Factors Internal Drainage

Moisture Holding Capacity

Texture
Depth
pH
Fertility



Reasons for Poor Soil Drainage

Poor surface runoff Slope

Depressions

Lateral seepage

On slopes

Textural change

Texture

High clay content

Impervious layer in substrata

Clay layer

Compacted layer

Abrupt textural change

High water table



What Can be Done to Improve Soil Drainage

Sub-soil before planting

 Effective for compacted soils if there is good soil below.

Plant on raised beds

- Suitable on moderately well drained soils.
- Maybe okay for somewhat poorly drained soils.

Install drainage tile

- Suitable for somewhat poorly drained soils.
- Maybe okay of poorly drained soils (distance between tile lines & cost become a factor).



Soil pH for Grapes Desired range: 5.5 to 6.5

- American: 5.0 to 6.5 (~ 6.0 optimum)
- French Hybrid: 5.5 to 6.5; (6.0 to 6.5 optimum)

 Will tolerate a pH up to ~ 7.0

Adjust Soil pH:

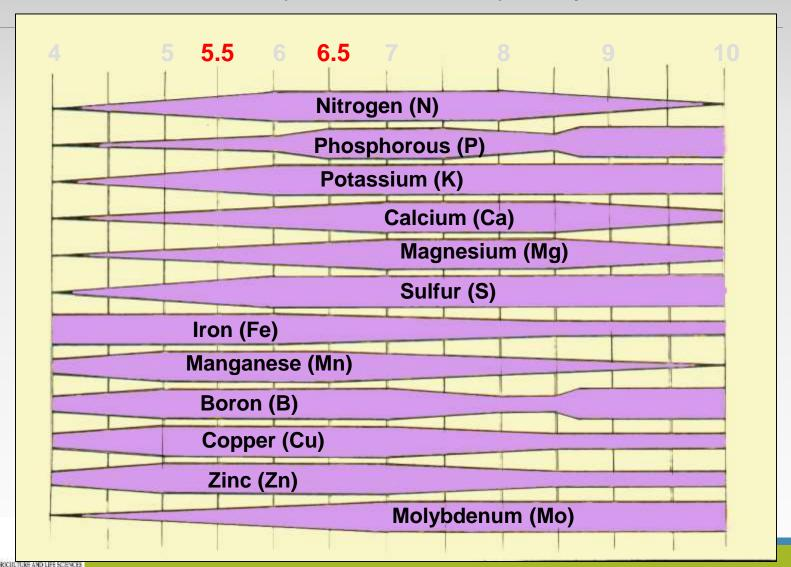
- Below 6.0: bring up to 6.0 or 6.5 with lime.
- Above 6.8 or 7.0: consider lowering to 6.5 or 6.0 with sulfur, or using acid forming fertilizers (ammonium sulfate).



Soil pH

UNIVERSITY OF VERMONT

Nutrient Availability as Influenced by Soil pH



Soil Fertility Least concern when selecting a site.

Can amend the soil.

Concerns:

- Immobile in the soil.
 - Pre-plant application is the only economical chance to correct a shortage.
 - Often high where manure has been applied.
- Grapes have a high requirement for K.
 - Can stratify where cultivation is not practiced as in a vineyard.
 - Excessive soil Mg can inhibit the uptake of K.
- Mg Can be low in many eastern soils, particularly on sandier soils.
 - Uptake of Mg can be inhibited where K has been over-applied.
- Tn Grapes have a relatively high requirement for Zn.



Grape growth habit

Grapes are a *liana*: a climbing vine

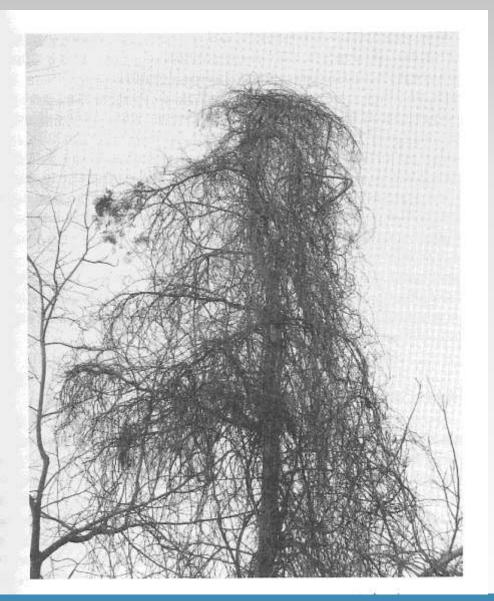
- Generally require support
- Ecological niche: canopy climbers
 - Strong apical dominance
 - 'Plastic' growth habit, malleable to grower's training systems
 - Allows Growers to manipulate the plant for commercial needs
 - Yield
 - Mechanization
 - Cold Hardiness
 - Ripening



Grape Habit

Wild vine growth uses existing structures (trees) for support

Apical dominance encourages growth vertically to exploit solar reception

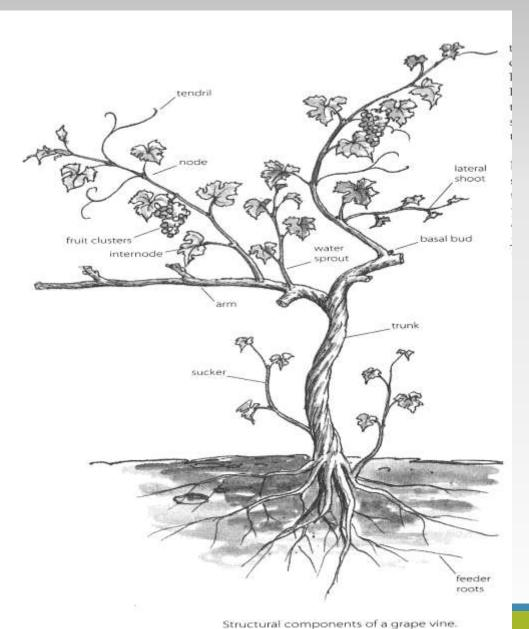




Source: Creasy & Creasy, Grapes

Grape Plant Structur

Trunk
Arm/Cordon
Buds
Suckers
Lateral Shoots
Tendrils





Grape Flowers

Wild grapes typically are dioecious

Most grape *cultivated* varieties have hermaphroditic, self-fertile flowers



Getting Started with your home vineyard

Site Selection - full sun Sources of vines - propagation

- Northeast Vine Supply
- Double A Vineyards

Spacing 6-8 ft x 10 ft
Build the trellis before planting?
Plan training system

Planning the vineyard

Expect 10-20 pounds of grapes per mature vine

Expect 1-2 gallons wine from those grapes *if hardy and well-managed*Vines require 50-100 sq feet of space SO:

- A vinyard to support a 25 gallon annual home winery would require:
 - 25 vines
 - 6 x 10 ft spacing = 60 sq ft each
 - =1500 sq feet of vineyard



Planting Vines

Early spring is the best time to plant grapevines.

Fall planting is not recommended because plants are likely to be lost to heaving and cold damage.

During the first year, the vines are normally tied to a stake to keep them off the ground.

Season 1: Tie all growth to a vertical stake and control weeds

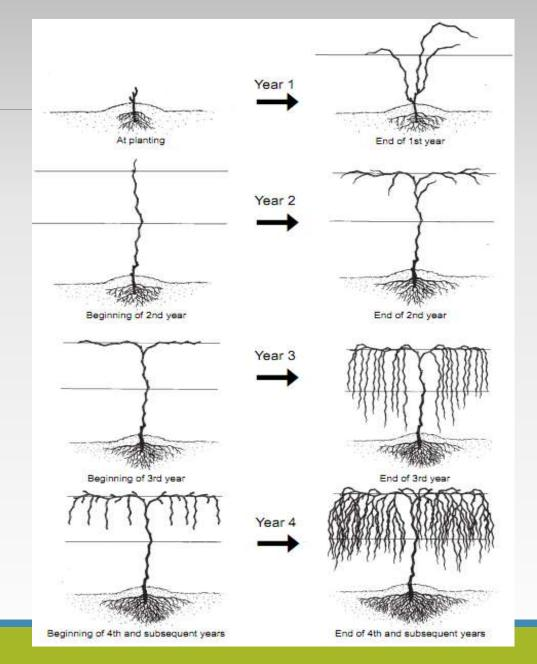
Season 2: Train a single trunk plus one renewal spur to the wire, remove all else

Season 3: Develop fruiting arms (cordons) or vine head



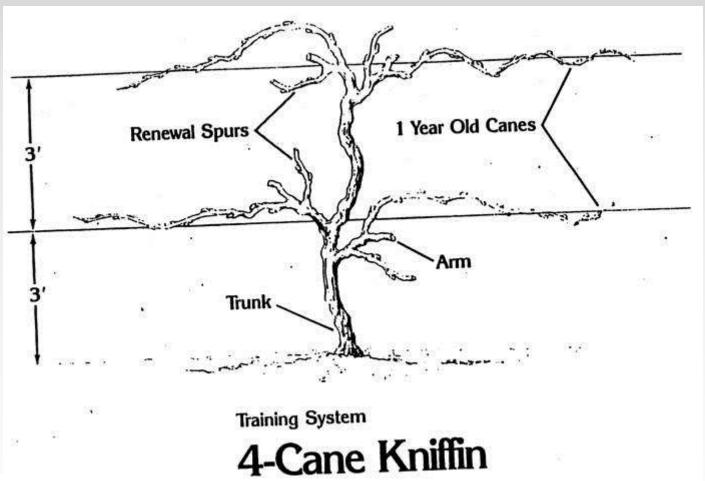
Early vine training





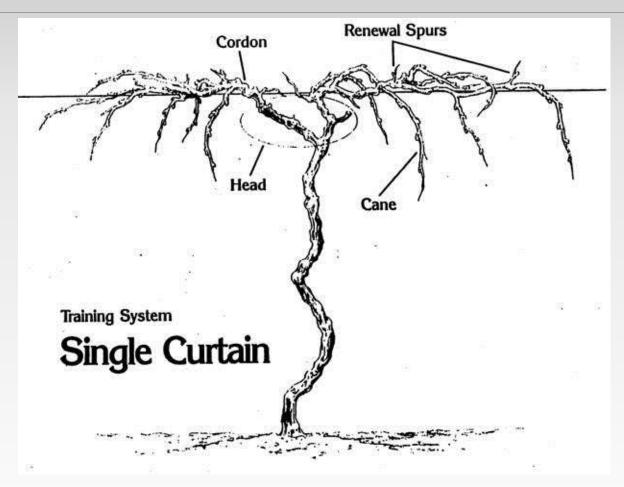


Training System 4-Cane Kniffin





Training System Single Curtain



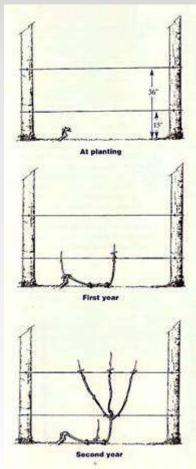
Training System Single Curtain





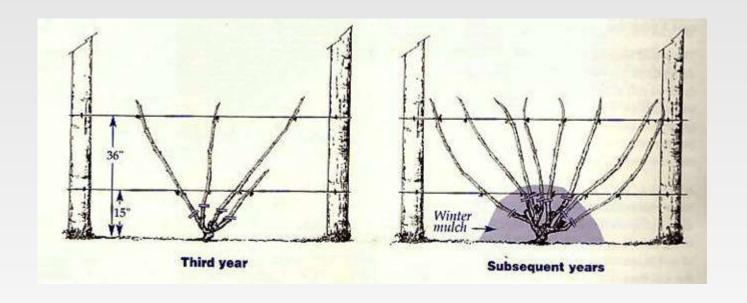
UNIVERSITY OF VERMONT

Training System Open Fan





Fan System (with mulch potential)



Winter Mulch

Snow

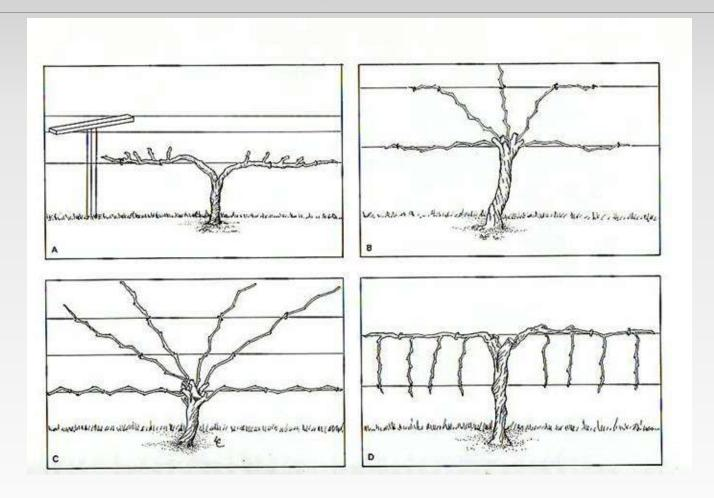
Bury in Soil

Use organic mulch (hay, straw, etc...mice can be a problem.)


Uncover and trellis before spring growth begins.



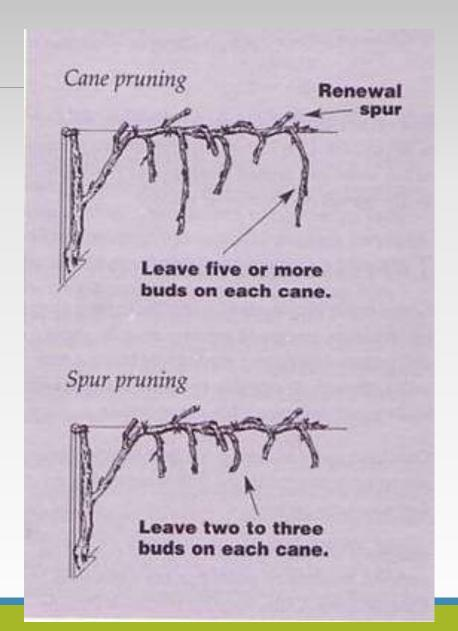
Spur and Cane Training



Cane Pruning Systems



Seasonal Pruning (About 40 buds per plant)





Annual pruning is important in maintaining a uniform yearly production of quality fruit.

The best time to prune grapevines is in the dormant season after the danger of severe cold weather has past.

When 'Lay-down' management is used, prune mildly in fall and complete pruning at spring trellising.



Mature vines:

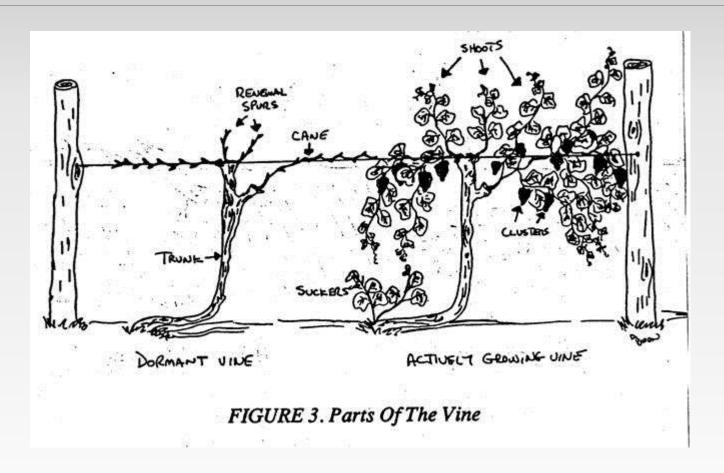
- Prune to a determined # of buds
- Rule of thumb, 6 buds/foot of canopy
 - Remove some if no cold damage
- Cold-damaged vines, leave more buds BUT
 - If too much fruit sets (>4 clusters/foot of canopy), remove fruit clusters just after set



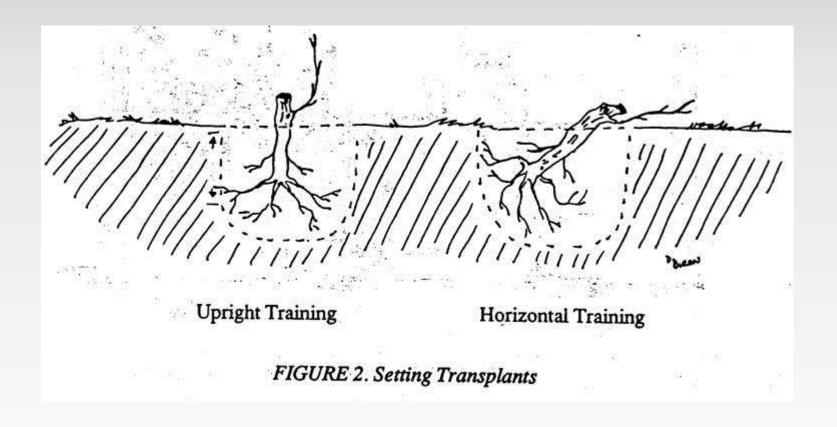




Training System Lazy 'J' for Horizontal Lay-down



Planting for Training System



Before Spring Pruning




Save canes from last seasons growth...contains fruiting buds



Spring Pruned



Training a New Trunk (Used to replace old/damaged)



Summer Growth





Summer Growth



Summer Maintenance

Shoot thinning @ 6" growth

4-6 shoots per ft of canopy

Shoot positioning (combing)

- Direct shoots down (high wire)
- or up (low wire)
- or tie to wires (fan, kniffin)

Cluster thinning

• 1-2 clusters per shoot

Hedging

Trim shoots when on ground or coming up over top wire



Shoot combing





UNIVERSITY OF VERMONT

Shoot combing







Cluster thinning





Fertilizing

Grapes perform best where the soil pH is between 5.5 and 6.5.

Apply 8 ounces of 10-0-10 fertilizer per plant seven days after planting.

An equivalent of 30 lbs N per acre (or about 0.05 lb actual N per vine) in the first three years about just as new growth begins in the spring.

An equivalent of 50lbs N per acre (or about 0.08 lb actual K per vine) after fruiting commences in year four and later. Potassium fertilizers should be applied in June or July. Adequate soil moisture is critical to transport potassium into the plant.

Do not concentrate fertilizer at the base of the trunk. Keep fertilizer 6 to 12 inches from the trunk and spread evenly under the spread of the vine.



Weed Management/Mulch

For best vine performance, avoid using thick organic mulches...heat is needed for growth.

Use tillage, herbicides or black plastic mulch to control weeds.







Summer growth, year 2



Herbicide Injury



Diseases

Common grape diseases are black rot, downy mildew, powdery mildew, anthracnose, phomopsis cane and leaf spot, and botrytis bunch rot or gray rot.

Proper spacing for air circulation, inoculum removal

Spray program:

http://ohioline.osu.edu/b780/b780.pdf

http://www.uvm.edu/~fruit/grapes/gr_ipm/AnInitialIPMStrategy.pdf





Insects

Major insects and mites on grapes are **grape berry moth**, **Japanese beetle**, grape flea beetle, European red mite, grape root borer, and grape phylloxera.







Summary of Cultural Practices

Select cultivars to match your climate

Train vines for winter and summer

Weed control, black plastic

Fertilize before spring growth begins

Prune annually

Winter care: hardy cultivars, otherwise lay-down and rely on snow mulch or bury.



Table Grapes- Hardiness

Valiant Other Swenson cvs.

Beta (Alpha) Worden

King of the North Fredonia

Bluebell Concord

Swenson Red Somerset Seedless

Eidelweiss Trollhaugen



Table Grapes- Maturity

Valiant (late Aug.)

Beta

Swenson Red (early

Sept.)

Bluebelle (mid to late

Sept.)

Eidelweiss

Suelter (late Sept.)

King of the North

Worden

Somerset Seedless

Trollhaugen

Mars

Vanessa

Wine Grapes

St Croix

St. Pepin

Lacrosse

Kay Gray

Petite Pearl

Frontenac

Prairie Star

Louise Swenson

Swenson White

Corot Noir (Tender)

Leon Millot

Marquette



Traminette: 1996 Cornell release



- Greatest winter injury in two of three years
- Lowest cordon length 2010
- Among lowest pre-thinning cluster count each year
- •Among lowest crop yield each year: mean 1.7 tons/ac (3.8 MT/ha)
- Lowest juice pH in two of three years
- Disease resistance relatively good under low pressure/good coverage
- Removed from planting after 2011

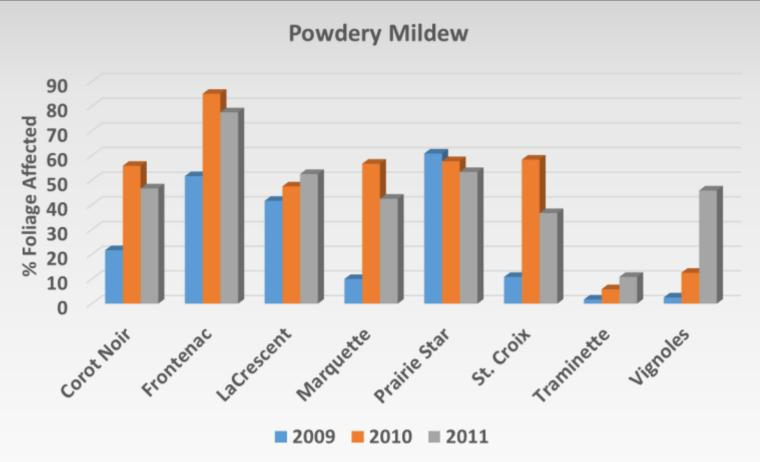
Vignoles: 1949 French-hybrid release



- •Cold hardiness questionable: among lowest % live buds that pushed shoots in each year
- Lowest pruning weight in each year
- Lowest pre-thinning cluster count in one of two years
- Crop yield among lowest in all years: mean 0.8 tons/ ac (1.8 MT/ha)
- Very susceptible to Downy Mildew
- Removed from planting after 2011

Foliar Disease Incidence 2009-2012

'Typical' 4-5 Fungicide Program

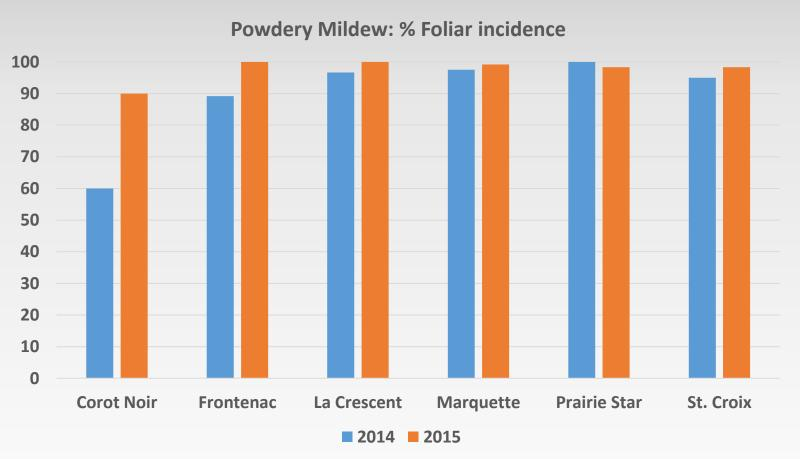


Berkett, L.P, Bradshaw, T.L., Kingsley-Richards, S.L., and M.C. Griffith. 2013. Disease evaluation of selected cold climate wine grape cultivars in Vermont, USA. IOBC-WPRS Bulletin 105:29-33.



Foliar Disease Incidence 2014-2015

'Typical' 4-5 Fungicide Program

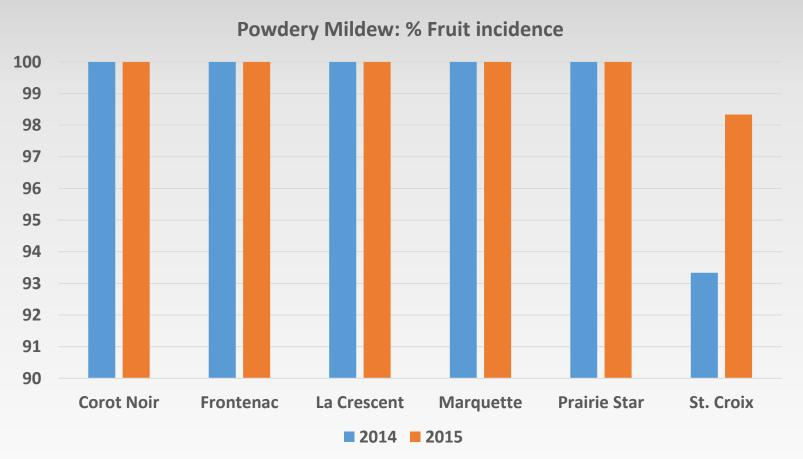


Unpublished data



Fruit Disease Incidence 2014-2015

'Typical' 4-5 Fungicide Program

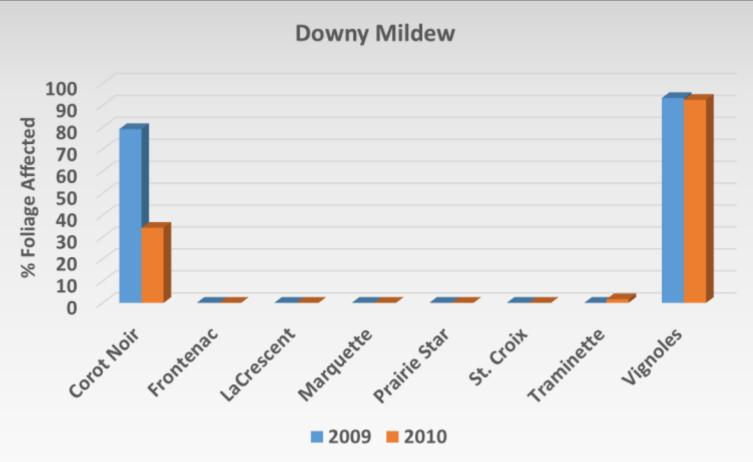


Unpublished data



Foliar Disease Incidence 2009-2012

'Typical' 4-5 Fungicide Program



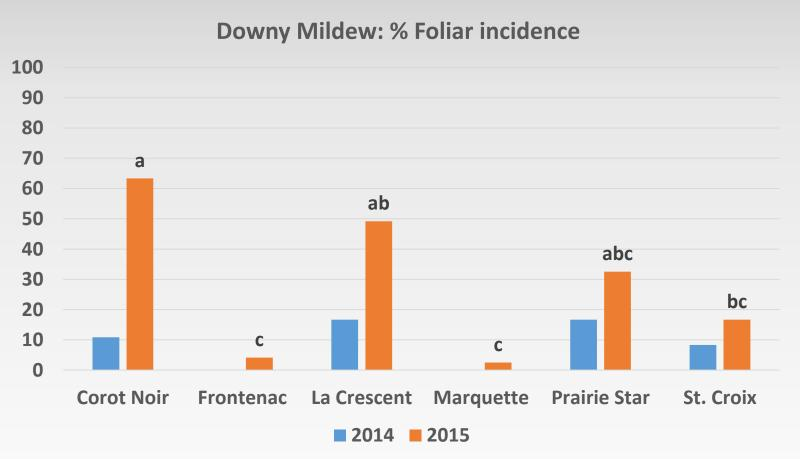
Berkett, L.P, Bradshaw, T.L., Kingsley-Richards, S.L., and M.C. Griffith. 2013. Disease evaluation of selected cold climate wine grape cultivars in Vermont, USA. IOBC-WPRS Bulletin 105:29-33.



UNIVERSITY OF VERMONT

Foliar Disease Incidence: 2014-2015

'Typical' 4-5 Fungicide Program



Unpublished data



Disease Incidence

'Typical' 4-5 Fungicide Program

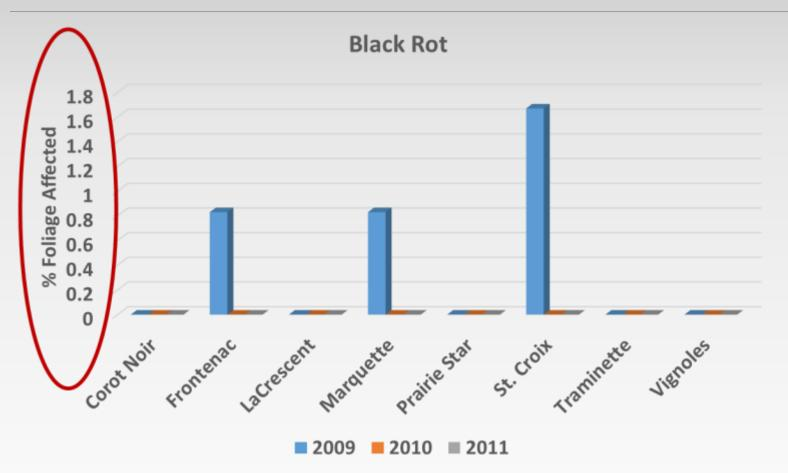


Unpublished data



Foliar Disease Incidence: 2009-2012

'Typical' 4-5 Fungicide Program



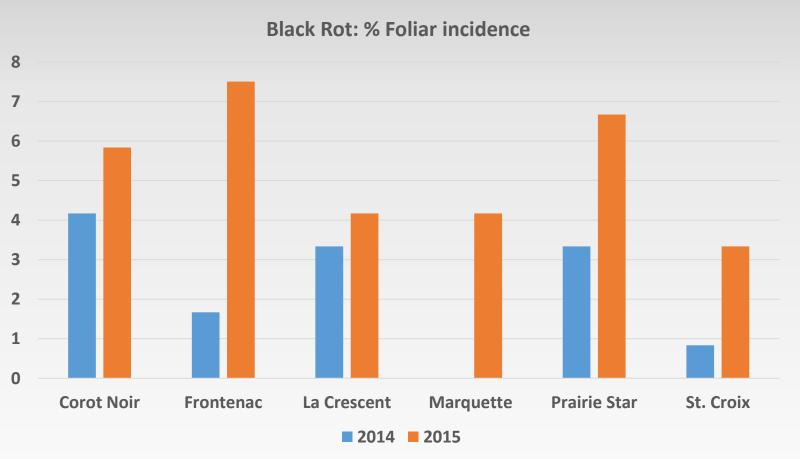
Berkett, L.P, Bradshaw, T.L., Kingsley-Richards, S.L., and M.C. Griffith. 2013. Disease evaluation of selected cold climate wine grape cultivars in Vermont, USA. IOBC-WPRS Bulletin 105:29-33.



UNIVERSITY OF VERMONT

Foliar Disease Incidence: 2014-2015

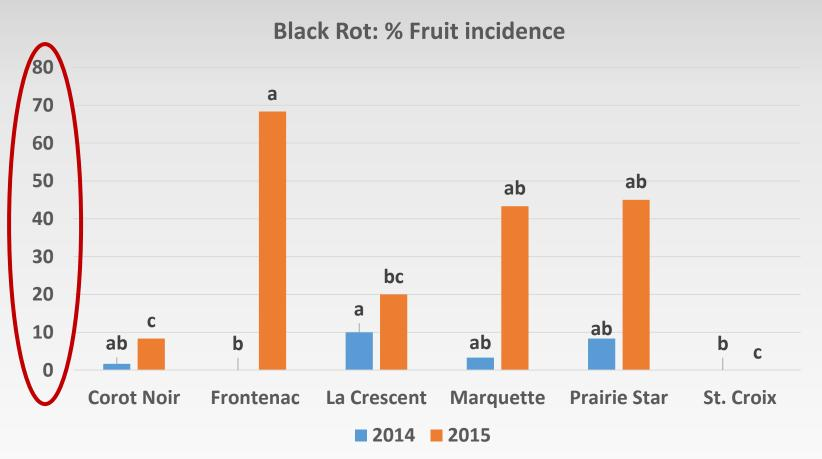
'Typical' 4-5 Fungicide Program





Cluster Disease Incidence: 2014-2015

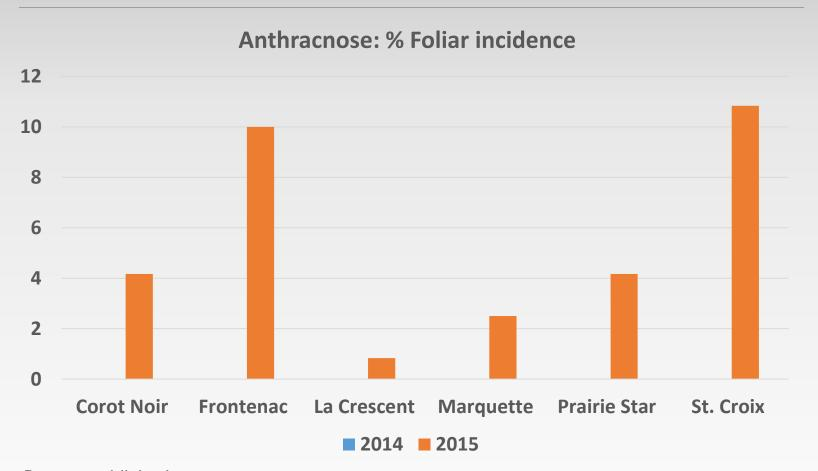
'Typical' 4-5 Fungicide Program





Foliar Disease Incidence: 2014-2015

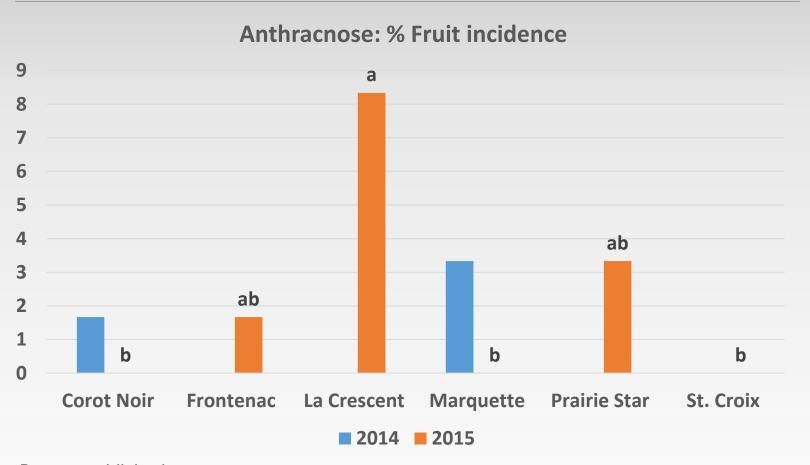
'Typical' 4-5 Fungicide Program



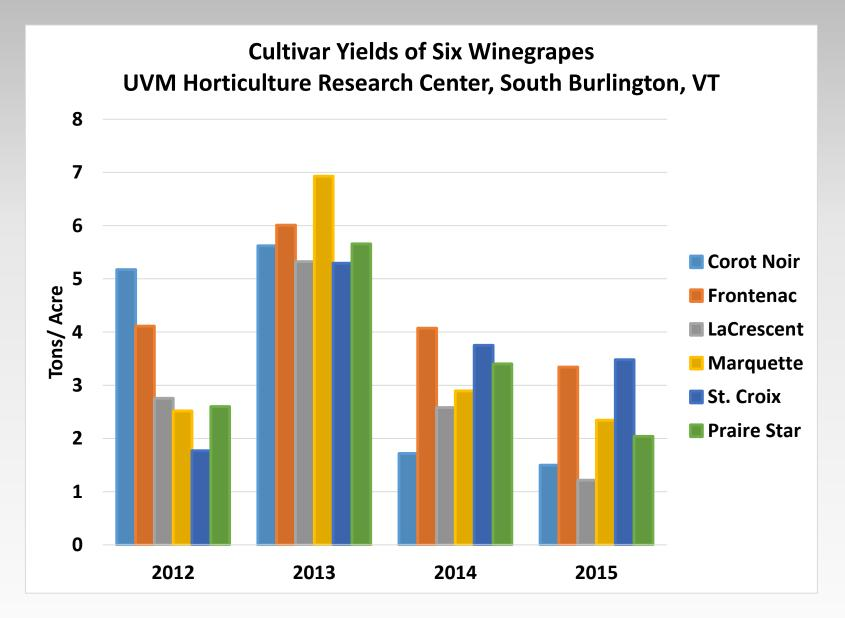


Fruit Disease Incidence: 2014-2015

'Typical' 4-5 Fungicide Program

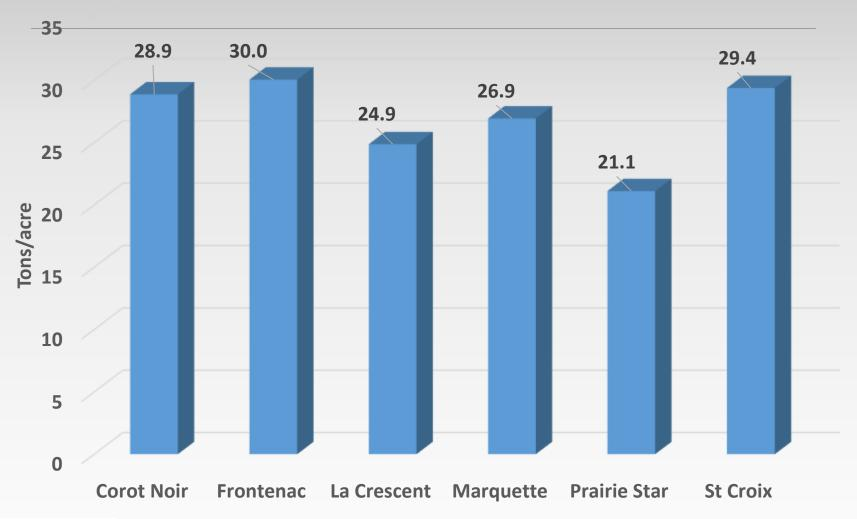






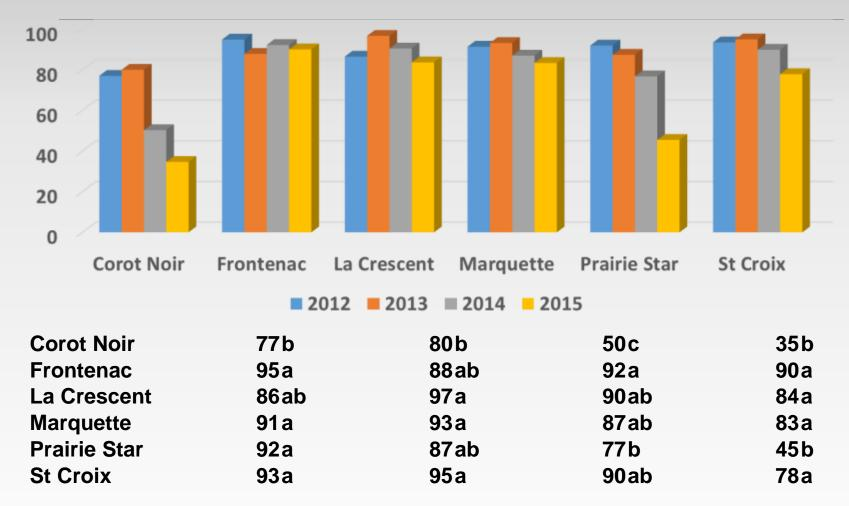


Cumulative Yield, 2009-2015 UVM Horticulture Research Ctr, S. Burlington, VT





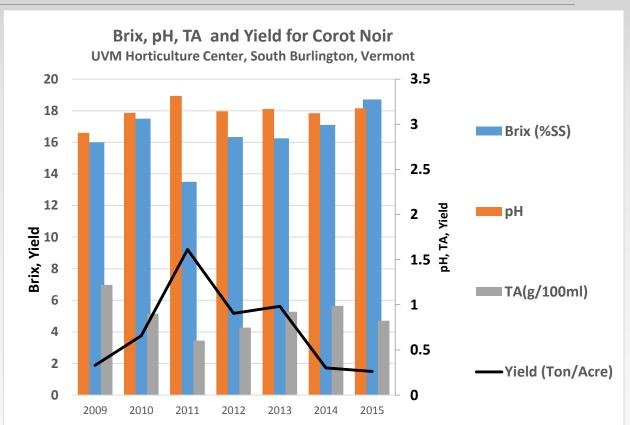
Percent primary bud survival UVM NE1020 Vineyard, S. Burlington, VT



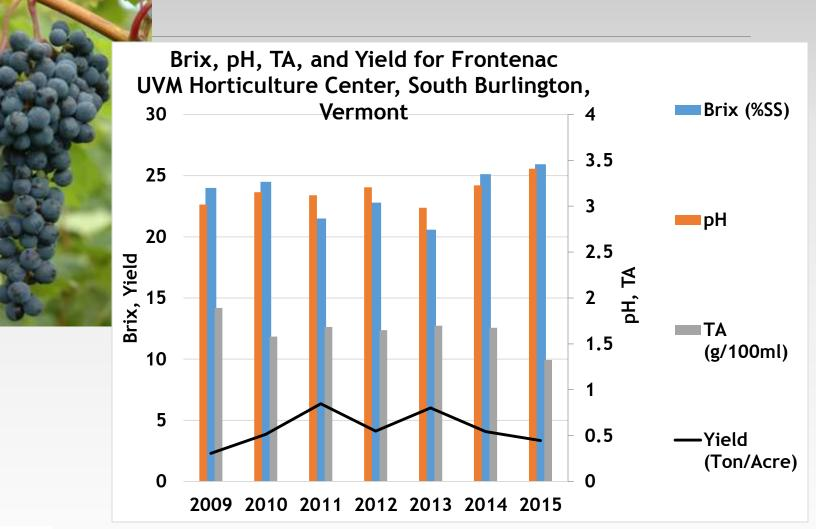


Corot Noir: 2006 Cornell release





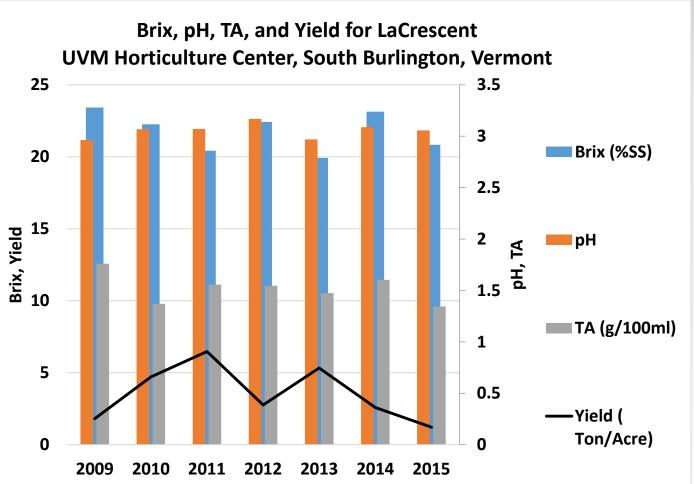
Frontenac: 1996 University of Minnesota release





LaCrescent: 2002 University of Minnesota release

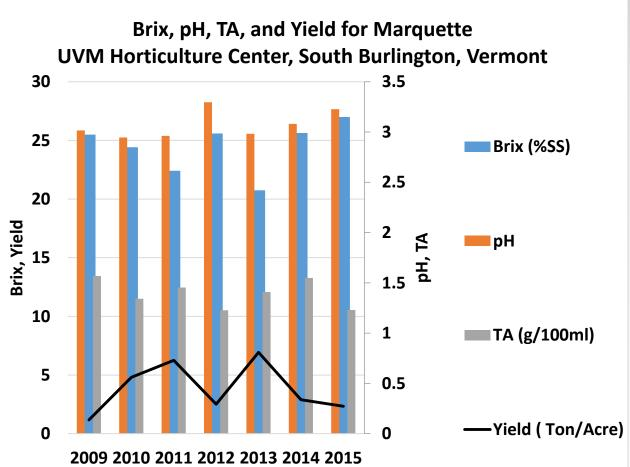






Marquette: 2006 University of Minnesota release

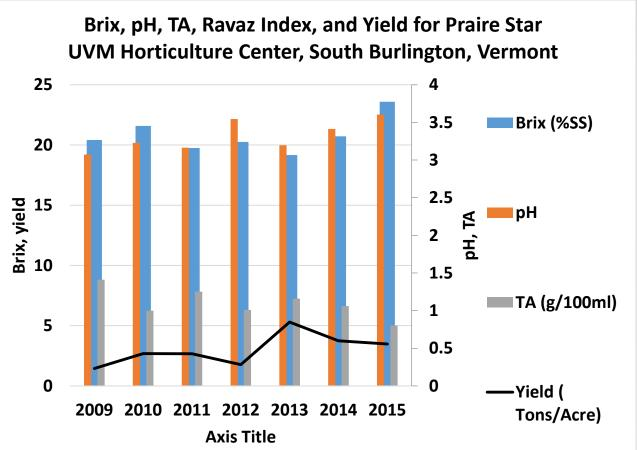






Prairie Star: 2000 Elmer Swenson release

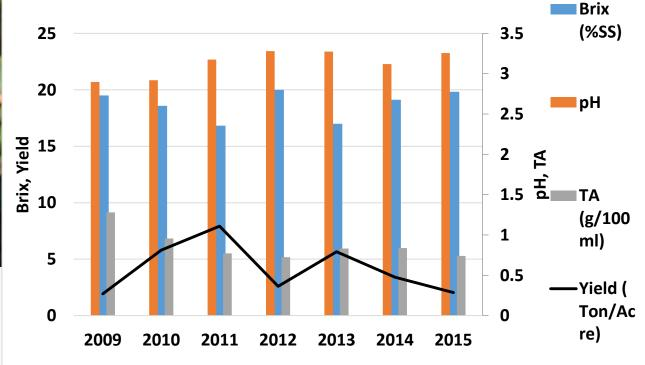




St Croix



Brix, pH, TA, Ravaz Index, and Yield for Marquette UVM Horticulture Center, South Burlington, Vermont





'St. Croix'

'Corot noir'





'Frontenac'

'Marquette'






'Prairie Star'

'La Crosse'





'Brianna'

'La Crescent'





'Frontenac Gris'

'Louise Swenson'





'Mars'

'Swenson Red'





Grape Cultivar Information

Iowa State University Viticulture:

http://viticulture.hort.iastate.edu/cultivars/culti
vars.html

