Weed Management and Cultivation Equipment for Vegetable Farms

Vern Grubinger



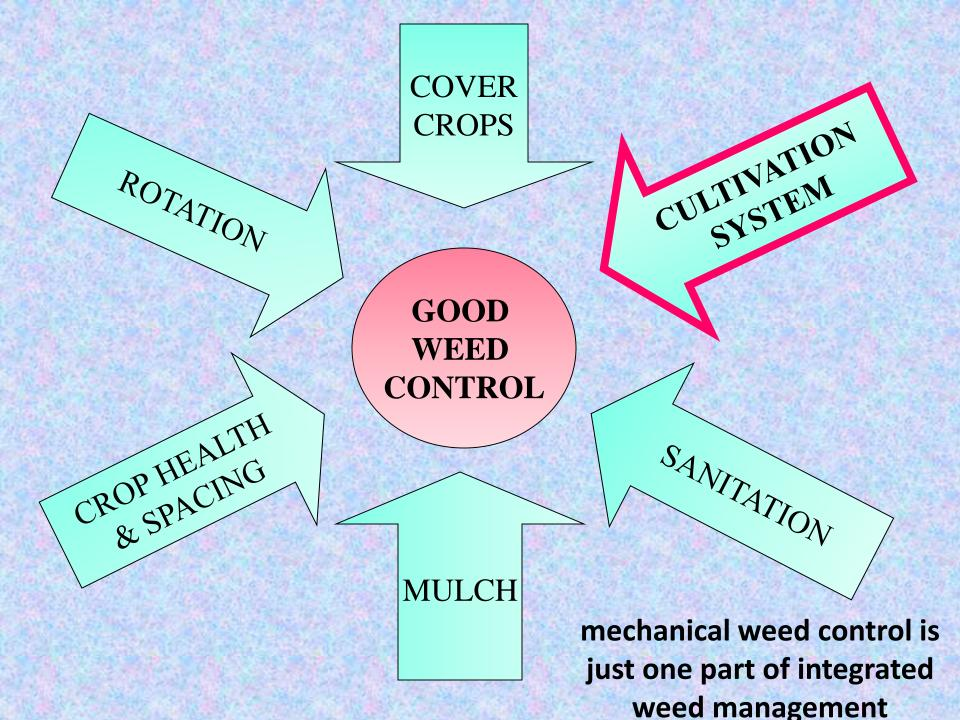


topics to cover

a bit of weed ecology

review of 'common' cultivators - chime in!

a look at some new cultivation tools

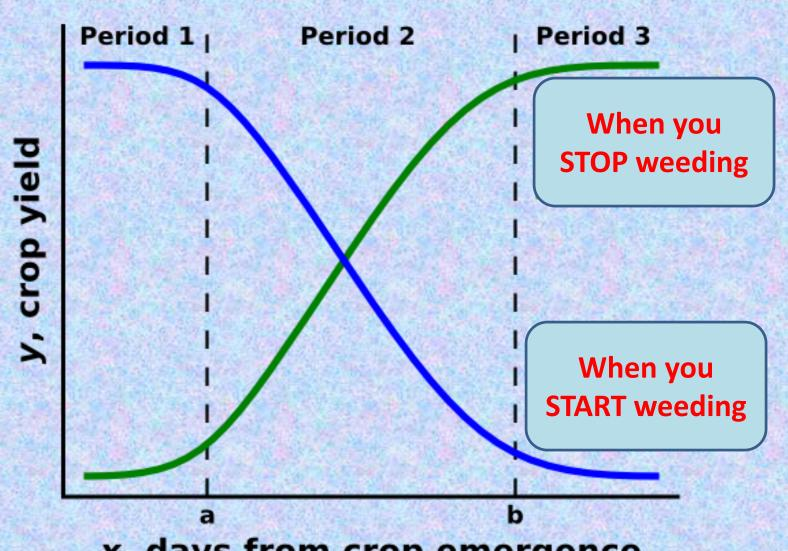


two key concepts:

- critical weed-free period
 - -short term management

- weed seedbank
 - -long term management


Critical Weed-Free Period = avoiding yield reduction

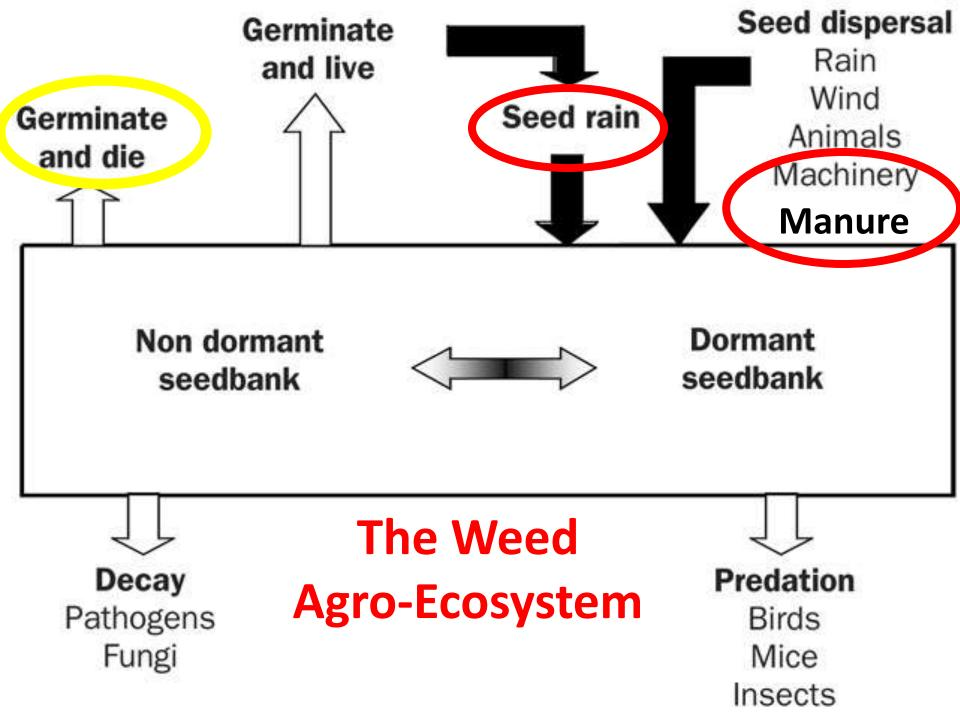


x, days from crop emergence

vs. ease of cultivation, weed seed bank...











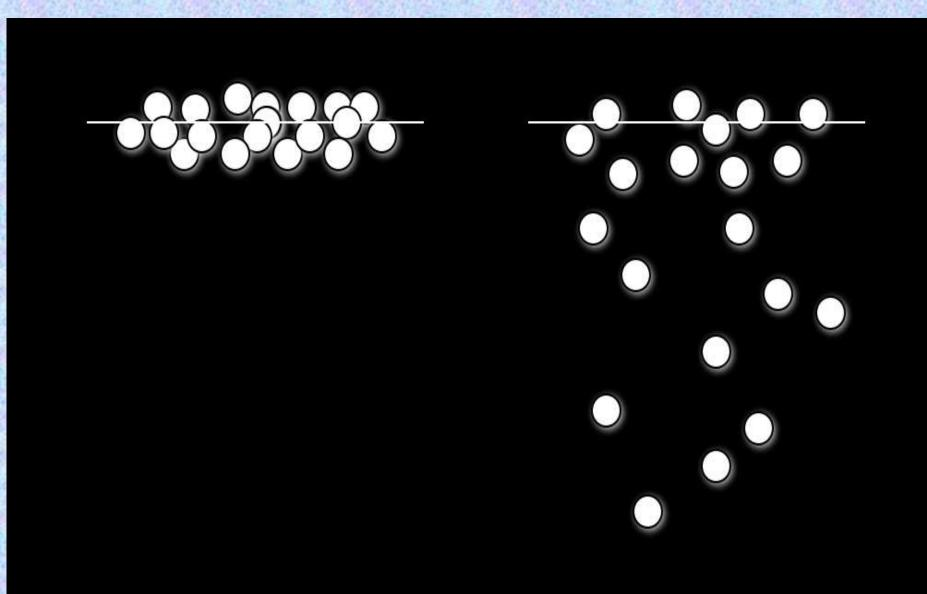




cover crops and weeds

- in weedy fields, use short-term covers
- fallow / stale bed before long-term covers
- use high seeding rates; drill seed if possible
- scout long term cover crops for weeds
- time cover kill to avoid key weed reproduction

the weed seed bank is 3-dimensional



General effect of weed seed depth on dormancy, germination, and mortality

from: www.extension.org/article/18528

<u>Depth</u> (inches)	<u>Dormancy</u>	<u>Germination</u>	<u>Mortality</u>
0–0.5	Low	High	High
0.5–2	Low	High	Medium
2–5	Medium	Low	Low
5–10	High	Very low	Low

Small seeded weeds tend to have low dormancy and high germination at the soil surface; large seeded weeds have medium—high dormancy and low germination at the surface.



- equipment fits row spacings / bed width
- tools properly adjusted, sharp
- straight, parallel rows with uniform spacing
- stimulate weed germination early
- cultivate shallow as possible
- withhold irrigation afterwards
- have a back up plan...



Beefed up Buckeye bed former with side mounted cow mats to prevent spillover of soil on next bed. Roxbury Farm, Kinderhook NY

bed / row marking is important

cultivation timing: crop

Pre-Plant -- Pre-Emerge -- Seedling

Growing on -- Mature -- Post- Harvest

cultivation timing: weeds

White Thread -- Seedling Growing on -- Seed Set

cultivation location

Between Row -- In Row -- Tire Tracks

Whole Bed -- Whole Field -- Alleyways

blind cultivation

- entire field is 'stirred' 0.5 to 1.5 inches deep
- small germinating weeds dry out and die
- first pass usually right before crop emergence
- second pass about a week later
- most effective in dry soil, with sunshine, wind
- equipment includes: rotary hoe, tine weeder, spike tooth harrow, spring tooth harrow, chain link harrow





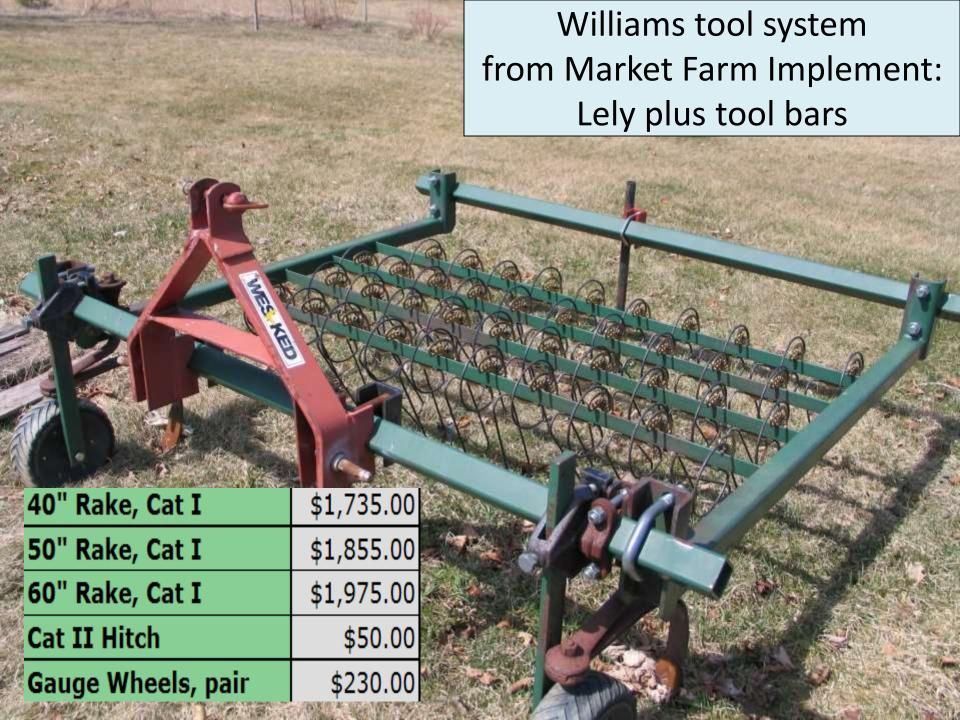
flex-tine weeder – white thread or just-emerged weeds

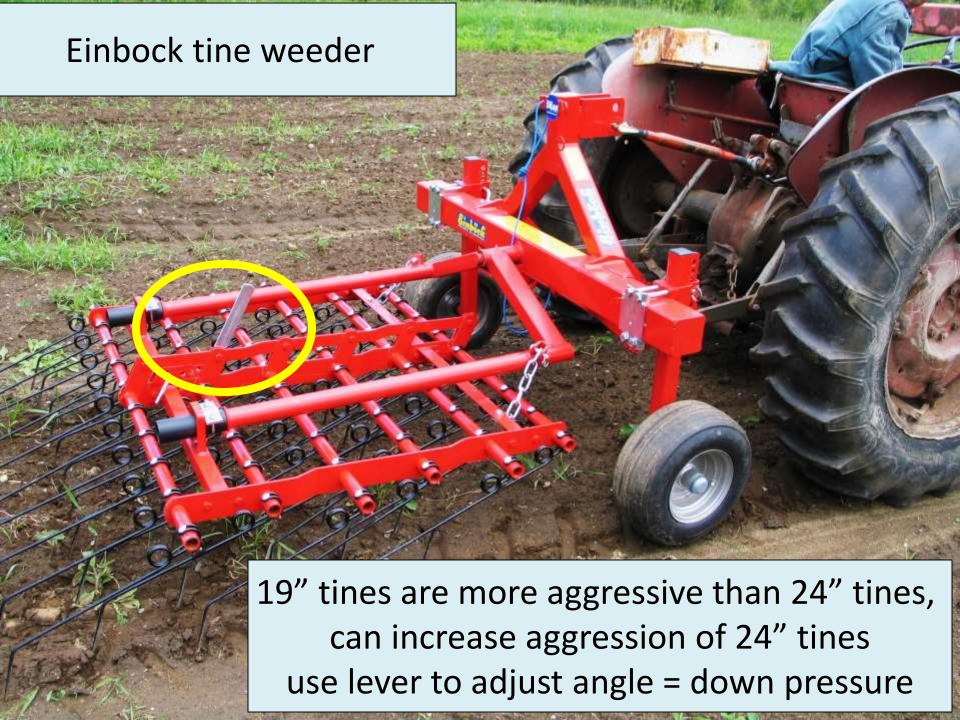





















tine diameter, tine bend angle, and tine length also affect Kovar aggressiveness







tine diameters: 1/4" or 5/16"

14" straight tine 25" tine with 45-degree bend 23.5" tine with 80-degree bend





lawn de-thatcher tines plus spyders used for aggressive stale bedding sandy soil beds

farm-made cultivation tools

hay rake tines belly-mounted on Cub, removable for different crop row spacings "I am a huge fan of tine weeding Brassicas. I absolutely nailed a half acre of fall broccoli this year. We did one pass 10 days after transplanting and then exactly zero hand weeding.

Timing is of course important as is bed prep and your transplants have to be good. I use a 2-meter Einbock, with the longer tines set at the shallowest angle and driven at a very particular speed that depends on conditions but is almost always on the fast side.

The degree of damage you do to the crop plants guides you to the correct speed. There will be a moderate number of leaves ripped off and a small number of plants uprooted - not too many. Soil moisture/texture has to be on the dry/friable side; it won't work with wet soil or even an overcast day."


--NY Farmer 12/31/14























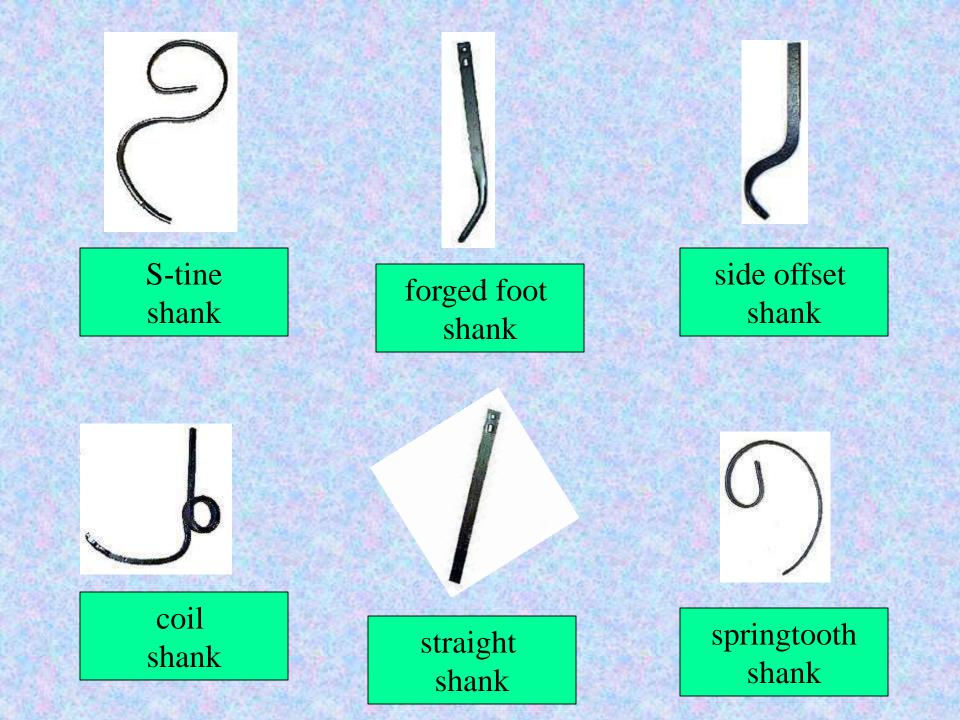
70" frame, 3 row, 10" baskets with 6" outside baskets. ~3,500 new from Buddingh; used \$2,250 Roeters Farm Equip.







sweeps, shovels, knives, etc. attach to some type of shank






springtine shank with sweep

side knives on straight shanks


























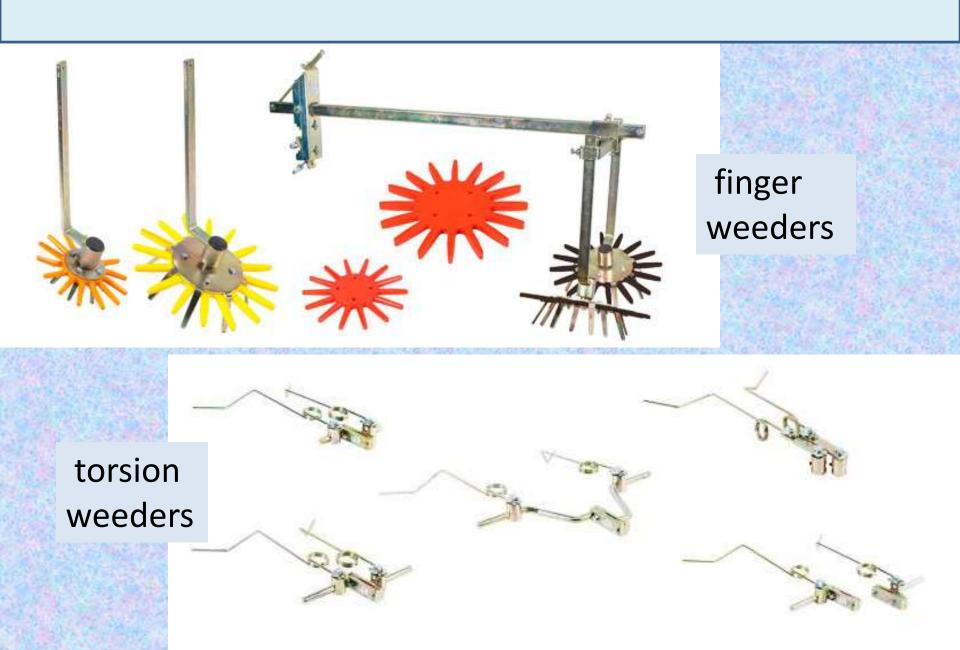








HAK tools - Dutch








Polyurethane finger weeders are suitable for most crops.

Brush finger weeders are an option for more delicate crops.





Finger Weeder, 13" (340 mm)

Finger Weeder, 9" (220 mm)

Finger Weeder, 16" (400 mm)

\$215.00

\$190.00

\$226.00

Details Add to Cart

Details

Add to Cart





Eco-weeder 'hub' options: 16, 10 and 7-inch










different passes for in-row and between-row weeds



Ted Blomgren, Wildflower Farm NY put Steketee cultivators on a modified G independent between-row cultivation on rocky uneven ground









Ted also fabricated a steerable cultivator for better in-row cultivation on rocky uneven ground





all adjustments are made with a ¾" wrench, including sweep depth, finger tension, and finger separation



according to Ted...

Pros:

Tractors with a 3-pt hitch become cultivators

Person steering the implement sees all the tools and can make adjustments

Cons:

Two operators are required

Communication breakdowns can lead to problems (person in rear seat must speak up)





tine weeder with gauge wheels plus belly-mounted baskets

Kress: modern in-row and between-row tools on one unit.








tractor-pulled hand-weeder, Roxbury Farm, Kinderhook NY



Weed-Control Machines

This video features nine New England vegetable farmers who explain and demonstrate how they use of a variety of weed management equipment.

Time	Discription	- Marie	NAME OF TAXABLE PARTY.
1:25*	Four Corners Farm	Bob Gray	Nawbury,VT
2:30 7:35 8:45 10:40	Custom field cultivator for between p Lilliston rolling cultivator Sweeps Buddingh in-row weeder		
13:30	Arena Farins	John Arena, Jr.	Concord, MA
14:50	Custom cultivator for plastic edget		4 年 年 5
17:30	Crossroads Farm	Tim Taylor	Post Mills, VT
18:45 21:10 22:05 24:45	Rotary hoe Buddingh basket weeder Custom "batwing" shovels Perfects field cultivator		
25:50	Fiddlehead Farm	Chuck Armstrong	Brownsville, VT
27:00 27:50	Lely spring-tine weeder Bezzerides cultivator		
30:45	Edgewater Farm	Pooh Sprague	Pjainfield, NH
31:30 34:00 36:20	Lely spring-tine weeder Buddingh basket weeder Sweeps		
42:20	Harvest Farm	Gary Gemme	Whately, MA
44:55 47:15	Buddingh basket weeder Sweeps		
48:40	Kestrel Farm	Tom Harlow	Westminster, VT
49:25 52:35	Custom-made flame weeder Roller for state seedbed		
53:40	Applefield Farm	Steve & Ray Mong	Stow, MA
55:55 61:40	Bezzerides cultivator Flame weeders		
65:15	KildosrForm	Jake Guest	Norwich, VT
65:50 69:50	Backpacker flame weeder Tractor-drawn flame weeder		



on line: Video Clips on Organic Weed Management www.extension.org/article/19644



nd flaming equipment

