

THE BENEFITS OF TILE DRAINAGE

Or

So You Really Expect Me To Pay For My Farm

All Over Again?



RIVER BEND FARM AGRICULTURAL AND ENVIRONMENTAL SERVICES



Assisting Fellow Farmers in the Feeding of Seven Billion People




























































WHAT DOES TILE COST TO INSTALL?

| | DESCRIPTION | RATE | TOTAL |
|-----|--------------------------------|----------|-------------|
| | DESCRIPTION . | | |
| | 435 ft - 8" tile | \$1.80 | \$783.00 |
| /11 | 34350 ft - 4" tile | \$0.35 | \$12,022.50 |
| | 750 ft - 6" tile | \$0.94 | \$705.00 |
| | 35535 ft - tile installed | \$0.55 | \$19,544.25 |
| | 35535 ft - survey charge | \$0.02 | \$710.70 — |
| | 1 - 8" tee | \$12.00 | \$12.00 |
| | 16 - 6" X 4" tees | \$8.00 | \$128.00 |
| | 9 - 4" Tees | \$4.00 | \$36.00 |
| | 26 - 4" end caps | \$1.50 | \$39.00 |
| | 1 - 8" X 6" reducer | \$6.00 | \$6.00 |
| | 1 -6" X 4" reducer | \$4.00 | \$4.00 |
| | 1 - 8" outlet | \$40.00 | \$40.00 |
| | 2 - 8" couplers | \$4.50 | \$9.00 |
| | Filling ditches | | |
| | | \$130.00 | \$390.00 |
| | 3 hrs - D6 | \$130.00 | |
| | 5 hrs - D6 | \$130.00 | |
| | 3 hrs - D6 | \$75.00 | |
| | 4 hrs - Backhoe clearing brush | \$75.00 | \$500.00 |
| | | | |
| | | | |
| | | | 407 -00 |
| | | Total | \$35,769.45 |
| 1 | | | |
| | | -1 400/ | |


1 1/20/ nor month on balances over 30 days, which is an annual rate of 18%.

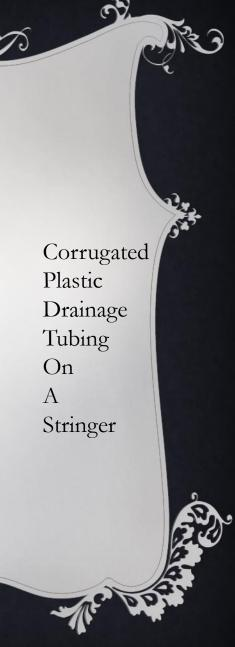


CROP YIELD MONITORS















HOW LONG IS PAYBACK?

❖GRAIN CORN

TARGET.....200

BUSHELS PER ACRE

*****CORN SILAGE

TARGET.....30 TONS

♦ ALFALFA

TARGET...7 TONS

PER ACRE DRY

MATTER IN 4

CUTTINGS

GRAINS

Organization Continuodity Liles

| Commodity | Units | Price | Change | % Change | Contract | Time(ET) |
|-------------------|---------|----------|--------|----------|----------|----------|
| CBOT Corn | USd/bu. | 402.00 | +1.75 | +0.44% | Mar 15 | 14:24:22 |
| CBOT Wheat | USd/bu. | 555.50 | -8.25 | -1.46% | Mar 15 | 14:15:00 |
| CBOT Oats | USd/bu. | 298.25 | -5.00 | -1.65% | Mar 15 | 14:15:00 |
| CBOT Rough Rice | USD/cwt | 11.46 | -0.09 | -0.7496 | Mar 15 | 14:15:00 |
| CBOT Soybeans | USd/bu. | 1,016.00 | -36.25 | -3.44% | Mar 15 | 14:15:00 |
| CBOT Soybean Meal | USD/st | 341.20 | -7.90 | -2.26% | Mar 15 | 14:15:00 |
| CBOT Soybean Oil | USd/lb. | 32.60 | -1.08 | -3.2196 | Mar 15 | 14:23:21 |
| ICE Canola | CAD/mt | 446.60 | -5.60 | -1.2496 | Mar 15 | 14:21:03 |

SOFTS

| Commodity | Units | Price | Change | % Change | Contract | Time(ET) |
|--|----------|----------|--------|----------|----------|----------|
| ICE Cocoa | USD/mt | 2,994.00 | +26.00 | +0.88% | Mar 15 | 13:29:58 |
| ICE Coffee "C" | USd/lb. | 176.75 | -3.30 | -1.83% | Mar 15 | 13:29:59 |
| ICE Sugar #11 | USd/lb. | 14.76 | -0.15 | -1.0196 | Mar 15 | 12:59:59 |
| ICE Orange Juice Conc | USd/lb. | 143.30 | +0.90 | +0.63% | Mar 15 | 14:00:00 |
| ICE Cotton #2 | USd/lb. | 59.73 | -1.03 | -1.70% | Mar 15 | 14:19:58 |
| SFE Greasy Wool | cents/kg | | | -96 | Feb 15 | |
| CME Lumber | USD/tbf | 316.80 | 0.00 | 0.00% | Mar 15 | 17:00:00 |
| TOCOM Rubber | JPY/kg | 208.20 | | | Jun 15 | 04:59:59 |
| CME Ethanol | USD/gal. | 1.46 | | | Feb 15 | 17:15:00 |
| Section Section Control of the Contr | | | | | | |

Find Company Name or Symb

Recommended Symbols: USDRUB (CUR) | BCOM (IND) | I (CUR) | DXY (CUR)

BloombergBusiness.c Launching January 20 @business

AGRICULTURAL NEWS

USDA Montana Spot Grain Closing Pric for January 12

Updated 1 hour ago

Soybeans Tumble Most Since June as
USDA Forecasts Rising Supply

China Water Stress May Worsen Even Wit Transfer Projects

bostes 2 ponts elle

More Commodities News N

FUTURES IN FOCUS

CME Group

LIVESTOCK

THE REAL PROPERTY.

Char

Change

Contract

Tim

38







COMPETANT CONTRACTOR







