

The University of Vermont's current operating budget is expected to total \$669M for FY 2018. This document provides a summary of UVM's Total Budget and provides details on UVM's unrestricted operating budget: the General Fund and Income/Expense activities.

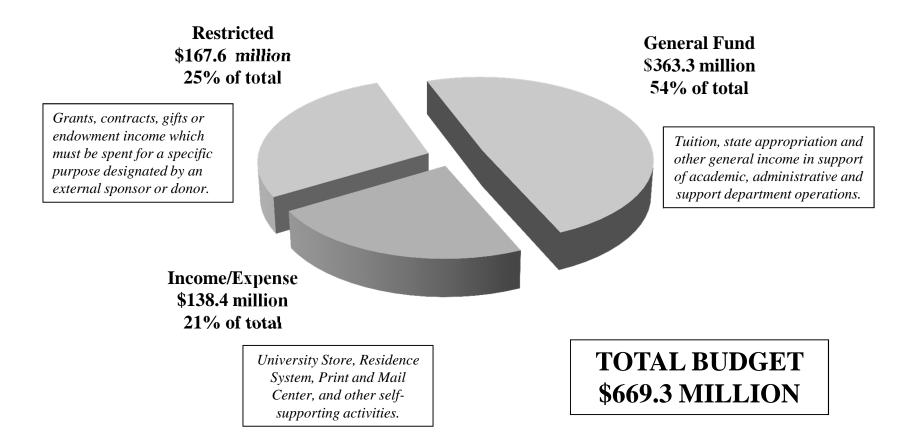
If you are interested in learning more about what these numbers mean and how they can be aggregated and compared with prior years' information, please contact Financial Analysis & Budgeting (802-656-3244). Additional information on past and projected financial and enrollment information can be obtained from the UVM Sourcebook, which is available from the Publications link on the Office of Financial Analysis & Budgeting website, http://www.uvm. edu/~ofabweb.

Table of Contents

Introduction
Total Revenue and Expenditure Summary
General Fund Revenue Summary 5
General Fund Expenditure Summary 6
Income/Expense Revenue and Expenditure Summary 7
General Fund Revenue Details
General Fund Expenditure Details 14 - 22
Income/Expense Details

FY 2018 Operating Budget (in millions)

All revenues received and all expenditures for general operations in one business cycle (fiscal year) are depicted below. These are the funds that are part of the budget approved by the Board of Trustees and managed by departments across the campus.



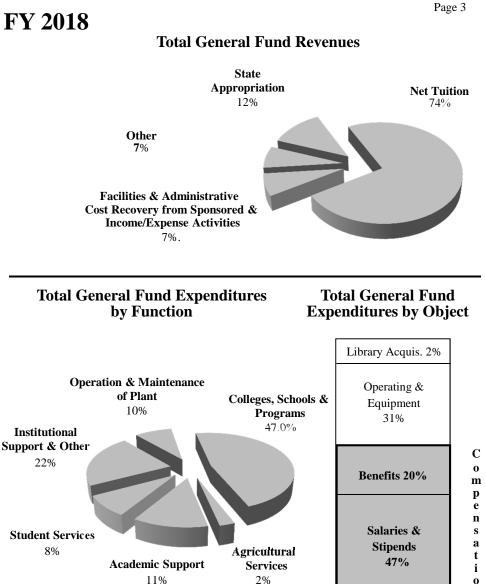
The University of Vermont's FY 2018 budget for current operations totals \$669 million, an increase of 2.3% from the FY 2017 budget. This amount consists of: the general fund, income/expense activities, and current restricted funds. This document provides summary and detailed information about the general fund and income/expense activities only. Unlike restricted funds, these areas are directly influenced by institutional policy and management decisions and therefore can be budgeted closely.

The charts to the right analyze the total general fund budget for FY 2018. The top graph shows budgeted revenues by source of \$363m (Unrestricted student financial aid is presented as a discount on tuition, not an expense.)

The lower two graphs show budgeted expense, by function and by object of expenditure.

General fund revenues are summarized on page 5, and detailed on pages 8-13. General fund expenditures are summarized on page 6, and detailed on pages 14-22.

The final section of this document shows budgets for income/expense activities that generate income to directly offset its costs. Each activity is expected to operate on a break-even basis. Activities as large as the Residence Halls and the University Store and as small as copiers or vehicles used by several departments are included in this section. A summary of FY 2018 budgets for income/expense activities is on page 7. Detailed reports are on pages 23-29.



0 n 67%

UNIVERSITY OF VERMONT Summary of Revenues and Expenditures FY 2017 and FY 2018

	FY 2017	FY 2018	% of
<u>REVENUES</u>	TOTAL BUDGET	TOTAL BUDGET	<u>Total</u>
Unrestricted Funds			
General Fund			
State Appropriation	\$42,509,000	\$42,509,093	6%
Net Tuition	256,551,185	270,217,040	40%
Facilities & Admin Overhead Cost Recovery			
from Sponsored Projects	24,914,971	25,234,204	4%
Other Income	24,540,840	25,385,790	4%
Subtotal, General Fund *	348,516,000	363,346,125	54%
Income/Expense Activities	141,506,829	138,363,707	21%
Subtotal, Unrestricted Funds	490,022,829	501,709,832	75%
Restricted Funds	164,327,000	167,614,000	25%
TOTAL CURRENT FUND REVENUES	\$654,349,829	\$669,323,830	100%
EXPENDITURES			
Unrestricted Funds			
General Fund			
Base Budget	\$348,516,000	\$363,346,125	54%
Subtotal, General Fund *	348,516,000	363,346,125	54%
Income/Expense Activities	141,506,829	138,363,707	21%
Subtotal, Unrestricted Funds	490,022,829	501,709,832	75%
Restricted Funds	164,327,000	167,614,000	25%
TOTAL EXPENDITURES	\$654,349,829	\$669,323,830	100%
BALANCE/ (SHORTFALL)	\$0	\$0	

*The difference between \$363,346,000 and the Board Approved budget of \$363,708,000 is due to unit-level scholarships awarded by the individual Colleges/Schools. These scholarships were included in operating expenses within the budget approved by the Board but are shown as a contra-revenue account above. As a result both General Fund Revenues and Expenses appear lower in the Budget Book.

Summary of Budgeted Total General Fund Revenues FY 2017 and FY 2018

	Base Bu	dget
	FY 2017	FY 2018
State Appropriation	42,509,000	42,509,093
<u>Net Tuition</u>		
Undergraduate Tuition & Student Aid	199,998,837	208,901,126
Graduate Tuition & Student Aid	13,507,480	16,066,343
Non-Degree Tuition & Student Aid	7,410,735	6,644,422
Summer Tuition & Student Aid	11,642,835	13,308,609
Medical Tuition	23,991,298	25,296,540
Net Tuition	256,551,185	270,217,040
<u>Miscellaneous Student Fees</u>	7,108,706	8,041,573
Facilities & Admin Overhead Cost Recovery		
Sponsored Research/Other F&A Recovery	24,914,971	25,234,204
Income/Expense Activities Gen Fund Suppt	6,447,299	6,228,000
Facil & Admin Overhead Cost Recovery	31,362,270	31,462,204
<u>Unrestricted Endowments</u> Undesignated Unrestricted Endowments	2,345,167 2,345,167	2,345,167 2,345,167
Unrestricted Endowments	2,545,107	2,545,107
Operating Investment Income	1,900,000	1,900,000
Unrestricted Annual Giving	1,000,000	1,000,000
Other Sources		
Administrative Dept Sales & Services	1,733,200	1,477,300
Academic Suppt Dept Sales & Services	526,287	526,287
Educ & Student Svc Dept Sales & Services	2,123,984	2,300,015
Buildings & Land Rental	1,356,197	1,567,448
Other Sources	5,739,668	5,871,050
	240 51 5 000	
TOTAL	348,516,000	363,346,125

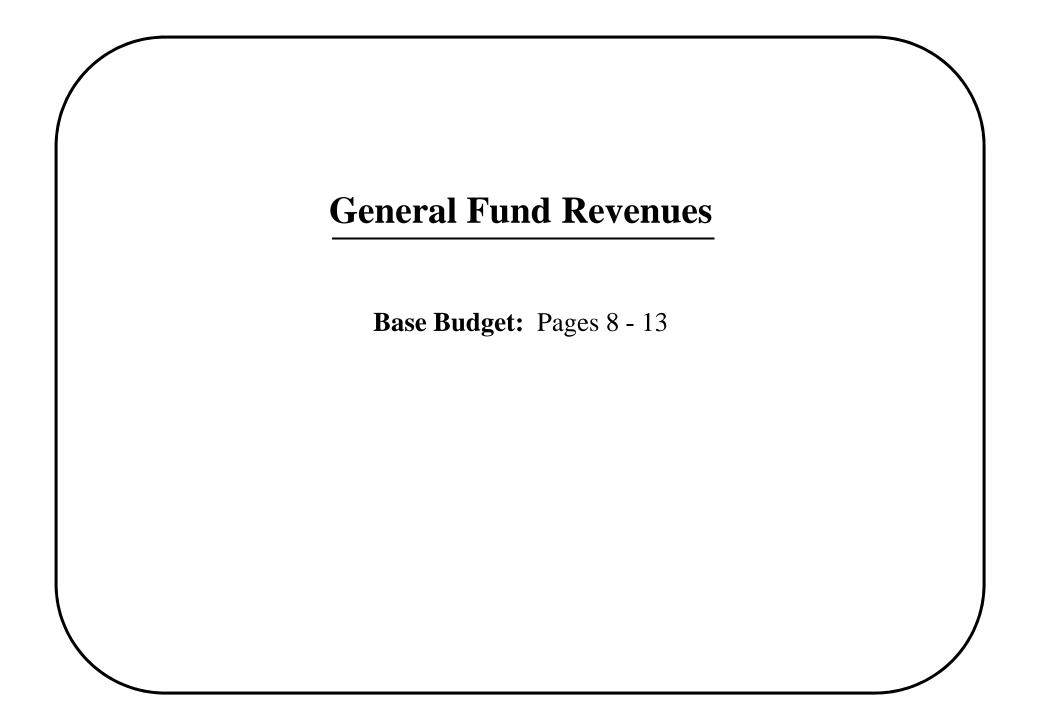
*The difference between \$363,346,000 and the Board Approved budget of \$363,708,000 is due to unit-level scholarships awarded by the individual Colleges/Schools. These scholarships were included in operating expenses within the budget approved by the Board but are shown as a contra-revenue account above. As a result both General Fund Revenues and Expenses appear lower in the Budget Book.

Summary of Budgeted Total General Fund Expenditures FY 2017 and FY 2018

	Base Budget		
	FY 2017	FY 2018	
Colleges, Schools, Programs			
College of Agriculture & Life Sciences	10,700,373	10,993,437	
College of Arts & Sciences	50,514,414	52,651,209	
College of Education & Social Services	10,854,809	11,941,822	
College of Engineering & Mathematical Sci.	18,615,915	19,069,006	
College of Nursing and Health Sciences	11,794,697	12,452,900	
Graduate College/Graduate Fellowships	2,469,367	2,499,421	
Grossman School of Business	9,136,580	9,843,680	
Honors College	863,367	957,912	
Larner College of Medicine	40,626,422	41,740,451	
Rubenstein Sch of Env & Natl Resources	7,051,791	6,653,550	
Other Instructional Programs	877,813	899,505	
Colleges, Schools, Programs	163,505,548	169,702,893	
Extension System	4,828,001	4,515,913	
Ag Research & Related Services			
Experiment Station	3,093,498	3,171,025	
McIntire/Stennis	444,436	453,311	
Related Agricultural Services	544,541	565,965	
Ag Research & Related Services	4,082,475	4,190,301	
A so donn's Summ out			
Academic Support	22 127 202	22 627 006	
Libraries and Learning Resources	23,127,808	23,637,996	
Other Academic Support	13,608,702	14,959,039	
Academic Support	36,736,510	38,597,035	
Student Services	29,815,897	30,636,294	
Institutional Support	57,674,033	59,407,852	
Operations & Plant Maintenance	31,187,496	34,935,681	
Debt Svc., Transfers, & Central Funds	20,686,036	21,360,156	
TOTAL	348,516,000	363,346,125	

*The difference between \$363,346,000 and the Board Approved budget of \$363,708,000 is due to unit-level scholarships awarded by the individual Colleges/Schools. These scholarships were included in operating expenses within the budget approved by the Board but are shown as a contra-revenue account in the Budget Book. As a result both General Fund Revenues and Expenses appear lower in the Budget Book.

Income/Expense Activities by Functional Area:	Direct Revenue	General Fund Support	TOTAL REVENUES	Faculty & Admin Salaries	Staff Salaries	Staff Hourly Wages	Other Wages & Comp	Grad Student	Benefits	Operating Equip C & Library Acquis	General Fund Support Costs	Total Expenditures
Colleges, Schools, Programs												
College of Ag & Life Sciences	389,600	0	389,600	7,500	132,876	0	28,000	11,750	65,609	80,030	63,835	389,600
College of Arts & Sciences	1,817,078	0	1,817,078	134,136	,	13,487	175,232	,	222,050	766,603	213,108	1,817,078
College of Eng & Math Sci	158,215	0	158,215	15,681	33,447	0	1,285		22,173	57,240	25,269	158,215
College of Educ & Social Serv	1,503,964	270,300	1,774,264	86,409	,	14,412	52,117	,	323,326	527,316	142,917	1,774,264
College of Nursing and Hlth Sci	601,420	2/0,000	601,420	105,358	,	0	40,700		90,973	226,643	45,740	601,420
Larner College of Medicine	4,892,714	0	4,892,714	278,664	1,230,229	0	16,520		665,958	2,186,447	514,896	4,892,714
Rubenstein Sch of Env&Natl Res	384,058	8,116	392,174	0		0	30,259		34,261	187,250	59,948	392,174
Grossman School of Business	320,216	0	320,216	0	,	0	0	,	31,620	204,345	12,713	320,216
Colleges, Schools, Prog	10,067,265	278,416	10,345,681	627,748		27,899	344,113	25,870	1,455,970	4,235,874	1,078,426	10,345,681
UVM Extension System	856,515	0	856,515	10,122	117,174	0	69,400	0	63,481	464,418	131,920	856,515
Related AG Services	1,578,650	0	1,578,650	25,149	,	0	58,350		205,625	770,337	92,672	1,578,650
Academic Support				, i i i i i i i i i i i i i i i i i i i							-	
Continuing & Distance Edu	1,832,522	0	1,832,522	47,423	0	0	60,003	0	11,172	1,413,924	300,000	1,832,522
Instrum&Model/Tech Support	8,011,659	0	8,011,659	0		0	60,900		1,303,117	3,532,800	174,877	8,011,659
Other Research Support	1,285,766	462,574	1,748,340	46,886	, ,	0	6,250		95,504	1,059,312	372,994	1,748,340
Global Gateways	5,298,959	0	5,298,959	703,505	,	0	30,267	0	502,559	1,646,257	1,984,500	5,298,959
PreMasters Program	618,204	0	618,204	64,827	51,640	0	0	37,211	55,944	290,582	118,000	618,204
All Other Academic Support	368,672	0	368,672	9,642	7,125	0	8,408	0	8,221	317,338	17,938	368,672
Academic Support	17,415,782	462,574	17,878,356	872,283	3,597,995	0	165,828	37,211	1,976,517	8,260,213	2,968,309	17,878,356
Student Services												
Athletics	185,000	0	185,000	0		0	46,000		4,082	62,627	72,291	185,000
Ctr For Health & Wellbeing	8,396,617	0	8,396,617	93,765	, ,	0	62,460	,	2,179,506	1,094,543	128,699	8,396,617
Davis Student Center	8,059,273	0	8,059,273	0	,	0	563,129	,	404,010	5,866,847	292,332	8,059,273
Residential Life	62,478,347	0	62,478,347	303,546	, ,	3,795,193	222,540		3,252,761	49,622,119	1,806,476	62,478,347
Stndt Afairs&Other Stdnt Serv	3,518,318	0	3,518,318	0		0	129,755		92,047	3,048,479	61,325	3,518,318
Student Services	82,637,555	0	82,637,555	397,311	8,994,860	3,795,193	1,023,884	438,163	5,932,406	59,694,615	2,361,123	82,637,555
Institutional Support												
CATCard Service Center	757,787	0	757,787	0		0	13,500		158,222	161,511	68,000	757,787
Conference & Event Svcs	4,086,437	0	4,086,437	0	,	129,016	132,135		383,325	2,591,521	133,800	4,086,437
Parking Services	2,560,991	0	2,560,991	0	,	500,852	26,450		343,678	1,320,249	98,500	2,560,991
Print and Mail Center	800,000	0	800,000	0		0	0		118,708	352,447	60,274	800,000
Telecommunications	4,935,224	0	4,935,224	0		0			510,928	2,948,487	163,140	4,935,224
Transportation Services	1,677,736	0	1,677,736	0	,	454,895	58,640		278,589	656,297	64,528	1,677,736
University Store	9,885,000	0	9,885,000	0		0	92,615	0	517,814 49,071	8,003,515	118,000	9,885,000
All Other	333,475 25,036,650	9,500 9,500	342,975	0		47,220 1,131,983	3,700 530,820	0	<u>49,071</u> 2,360,335	125,008 16,159,035	55,048 761,290	342,975 25,046,150
Institutional Support		,	25,046,150		1,101,007	, ,	,		, ,		,	, ,
Operation & Maint of Plant	0	20,800	20,800	0	, v	0	0	v	0	20,000	800	20,800
ΤΟΤΑΙ	137,592,417	771,290	138,363,707	1,932,613	19,789,014	4,955,075	2,192,395	501,244	11,994,334	89,604,492	7,394,540	138,363,707



Estimated General Fund Base Revenues for the Fiscal Year Ending June 30, 2018

	Base Budget FY 2018	
STATE APPROPRIATION		
State Appropriation - VT	42,509,093	
State Appropriation		42,509,093
NET TUITION		
Undergraduate Tuition & Student Aid		
Undergraduate Tuition - In State	42,152,000	
Undergraduate Tuition - Out of State	281,252,192	
Subtotal, Undergraduate Tuition		323,404,192
All Inclusive Exchange Program	582,568	
Tuition & Fees Exchange Program	747,022	
Subtotal, UG Exchange Tuition		1,329,590
Athletic Scholarship Men's	(3,198,004)	
Athletic Scholarship Women's	(4,283,458)	
College Eng & Math Tuition Waiver	(46,800)	
F&S Dependent Scholarship	(5,303,543)	
G W Henderson Scholarship	(3,000,000)	
GGP International Tuition Scholarship	(800,000)	
Merit Scholarship - In State	(6,700,000)	
Merit Scholarship - Out of State	(64,844,023)	
NEBHE UnderGrad Scholarship	(958,000)	
Out of State Grants	(17,400,000)	
RegNurse to B.S. Scholarship	(62,400)	
State Aid to Vermonters	(500,000)	
Unit Scholarship	(361,874)	
USDA Tuition Remission	(100,000)	
UVM Grant	(5,014,964)	
VT College Tuition Exchange	(930,000)	
Work Study & SEOG Offset	(1,000,000)	

All Inclusive Exchange Program Scholarship Tuition & Fees Exchange Program Scholarship	(582,568) (747,022)	
Subtotal, UG Exchange Tuition Aid		(1,329,590)
Net Undergraduate Tuition & Student Aid		208,901,126
Graduate Tuition & Student Aid		
Graduate Tuition - In State	8,830,736	
Graduate Tuition - Out of State	22,707,607	
Subtotal, Graduate Tuition		31,538,343
Grad MBA Tuition Scholarship	(150,000)	
Grad Research Credits Scholarship	(10,000)	
Grad Tuition Difftnl Scholarship	(10,000)	
Graduate Tuition Scholarship	(15,092,000)	
NEBHE Grad Scholarship	(200,000)	
Provost Special Scholarship Waiver	(10,000)	
Subtotal, Graduate Student Aid		(15,472,000)
Net Graduate Tuition & Student Aid		16,066,343
Non-Degree Tuition & Student Aid		
Non-Degree Tuition - In State	3,774,073	
Non-Degree Tuition - Out of State	3,483,759	
Subtotal, Non-Degree Tuition		7,257,832

F&S Spouse Scholarship	(175,000)	
Military Study Tuition Waiver	(14,040)	
PostBac PreMed Scholarship	(45,000)	
Senior Citizen Scholarship	(325,287)	
Springs Semester Scholarship	(40,000)	
VT Teacher Scholarship	(14,083)	
Subtotal, Non-Degree Student Aid		(613,410)
Net Non-Degree Tuition & Student Aid		6,644,422
Summer Tuition		
Summer Tuition - In State	5,828,727	
Summer Tuition - Out of State	7,541,321	
Subtotal, Summer Tuition		13,370,048
Outreach Scholarship	(21,439)	
SESP Scholarship	(40,000)	
Subtotal, Summer Program Aid		(61,439)
Net Summer Tuition & Student Aid		13,308,609
Medical Tuition		
Medical Tuition - In State	4,599,400	
Medical Tuition - Out of State	20,697,140	
Subtotal, Medical Tuition		25,296,540
Net Tuition		270,217,040

MISCELLANEOUS STUDENT FEES

Academic Support Program Fee	520,150	
Acceptance Fees	1,399,651	
Admissions Application Fees	650,000	
Athletic Student Fee	3,276,804	
Career Services Fees	368,030	
Credit by Exam Fees	25,000	
Graduate Application Fees and Advance Degree Fee	129,000	
Late Payment Fees	428,230	
Medical Application Fee	317,000	
Miscellaneous Fees	162,048	
Study Abroad Fee	165,660	
Travel Course Fees	600,000	
Miscellaneous Student Fees		8,041,573
FACILITIES & ADMINISTRATIVE COST RECOVERY		
Sponsored Project F & A Recovery	25,234,204	
Facilities & Admin Cost Recovery		25,234,204
INCOME/EXPENSE ACTIVITIES-GF SUPPORT COSTS		
Net Income/Expense Contribution from Colleges/Schools/Extension	1,308,278	
Net Income/Expense Contribution from Other Units	4,919,722	
Income/Expense Activities - GF Support Costs		6,228,000

Estimated General Fund Base Revenues for the Fiscal Year Ending June 30, 2018

UNRESTRICTED ENDOWMENTS

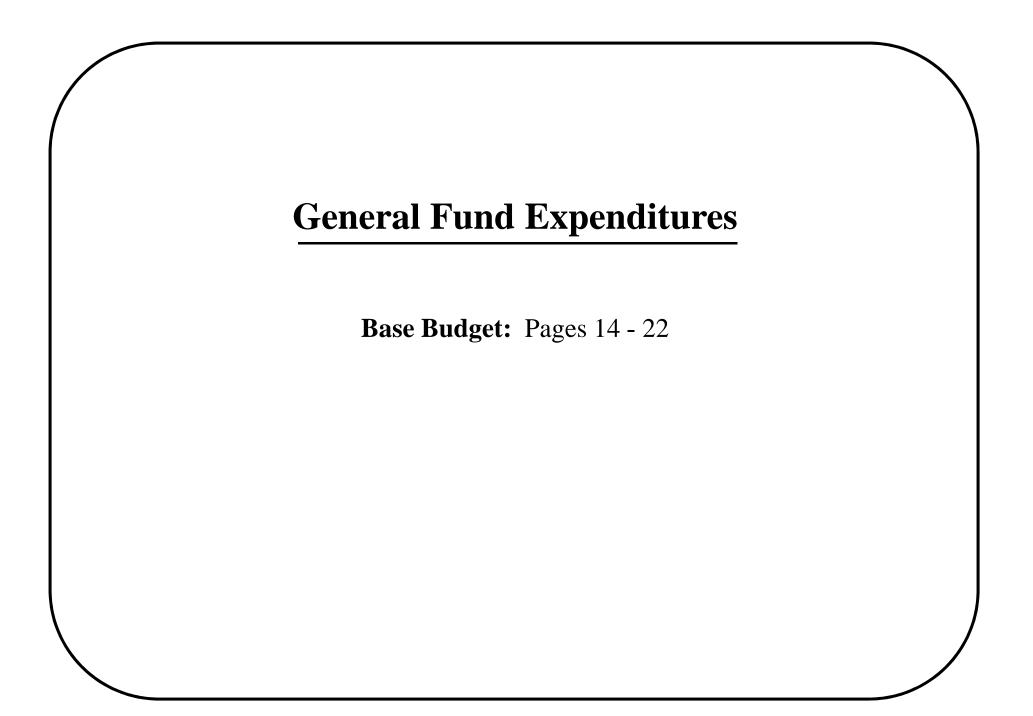
Undesignated Endowments		
Endowment Management Fee	760,237	
Unrestricted Endowment Income	1,584,930	
Undesignated Endowments		2,345,167
OPERATING INVESTMENT INCOME		
Operating Investment Income	1,900,000	
Unrestricted Operating Investment Income		1,900,000
UNRESTRICTED ANNUAL GIVING		
Unrestricted Annual Giving	1,000,000	
Unrestricted Annual Giving		1,000,000
OTHER REVENUE SOURCES		
Administrative Dept Sales & Services		
Athletics Basic Instruction	230,000	
Athletics Marketing	550,000	
Royalty Income	14,100	
University Communications - VT Quarterly	70,000	
Vending Contracts	613,200	
Administrative Dept Sales & Service		1,477,300
Academic Support Dept Sales & Services		
B/H Library Fines & Fees	51,176	
Dana/FAHC Use	475,111	
Academic Support Dept Sales & Service		526,287

Educational & Student Services Sales & Service		
Athletics Life Skills	537,500	
Athletics NCAA Income	500,000	
Athletics Ticket Income	1,225,881	
Living/Learning Support Services	36,634	
Educational & Student Services Sales & Service		2,300,015
Building and Land Rental		
Rental Income	1,567,448	
Building and Land Rental		1,567,448

*The difference between \$363,346,000 and the Board Approved budget of \$363,708,000 is due to unit-level scholarships awarded by the individual Colleges/Schools. These scholarships were included in operating expenses within the budget approved by the Board but are shown as a contra-revenue account above. As a result both General Fund Revenues and Expenses appear lower in the Budget Book.

Page 13

363,346,125



			Faculty &		Staff Hourly	Other	Graduate		Operating, Eq &	
	Dept	Total Expenditures	Admin Salaries	Staff Salaries	Wages	Wages/Compens	Student	Benefits	Libr Acquisition	Carry Forward
Colleges, Schools, & Programs										
College of Agr & Life Sciences										
CALS Dean's Office	51000	3,227,554	1,339,685	507,045	-	-	-	816,255	564,569	-
Animal Science	51020	1,433,098	742,045	159,906	-	-	46,500	404,241	80,406	-
CALS MMG	51090	115,839	80,332	-	-	-	-	35,507	-	-
Com Dev & Applied Economics	51040	2,068,707	1,207,558	140,142	-	-	28,200	599,068	93,739	-
Nutrition & Food Sciences	51080	1,437,211	849,308	63,771	-	-	45,100	408,993	70,039	-
Plant & Soil Science	51070	992,166	555,817	68,163	-	-	35,700	280,084	52,402	-
Plant Biology	51030	1,718,862	834,688	169,275	-	19,850	108,387	458,823	127,839	-
Total	-	10,993,437	5,609,433	1,108,302	-	19,850	263,887	3,002,971	988,994	-
Rubenstein Sch of Env & Natl Resources										
RSENR Dean's Office	57000	6,420,252	3,072,583	799,534	-	-	278,080	1,744,844	525,211	-
Environmental Program	57060	233,298	24,772	88,191	-	40,906	-	49,929	29,500	-
Total	-	6,653,550	3,097,355	887,725	-	40,906	278,080	1,794,773	554,711	
College of Arts & Sciences										
A&S Dean's Office	52000	6,747,396	1,915,255	1,282,573	-	87,966	2,136,075	1,670,185	600,427	(945,085
Critical Race & Ethnic Studies	52010	20,930	8,000	-	-	-	-	3,536	9,394	
Anthropology	52020	1,334,922	858,268	43,064	-	-	-	398,389	35,201	
Art	52040	2,529,156	1,498,952	184,400	-	20,000	-	746,122	79,682	
Asian Languages & Literatures	52350	809,622	511,326	23,837	-	-	-	236,542	37,917	
Biology	52060	2,726,544	1,477,316	297,317	-	-	-	784,387	167,524	
Center for Rsch on VT	52080	37,593	19,470	-	-	-	-	8,606	9,517	
Chemistry	52090	2,919,619	1,391,613	504,716	-	-	-	838,176	185,114	
Classics	52100	772,256	496,608	18,899	-	-	-	227,854	28,895	
College Computing Svcs	52110	478,869	-	227,862	-	-	-	100,715	150,292	
Economics	52140	2,321,416	1,530,933	47,114	-	-	-	697,496	45,873	
English	52150	5,596,838	3,675,604	102,067	-	-	-	1,669,731	149,436	
Geography	52160	1,003,376	630,507	39,949	-	-	-	296,341	36,579	
Geology	52170	1,462,020	862,447	118,005	-	-	-	433,360	48,208	
German & Russian	52180	927,778	603,681	23,847	-	-	-	277,367	22,883	-
Global & Regional Studies	52030	87,510	8,000	39,893	-	-	-	21,169	18,448	
Historic Preservation	52190	24,469	10,900	4,704	-	-	-	6,897	1,968	-
History	52200	3,320,835	2,179,356	67,859	-	-	-	993,269	80,351	-
Holocaust Studies	52210	2,807	-	-	-	-	-	-	2,807	
Language Resource Center	52240	80,206	-	51,558	-	-	-	22,789	5,859	
Music	52250	1,811,420	1,109,706	90,758	-	-	-	530,604	80,352	-
Philosophy	52260	1,423,324	926,803	31,498	-	-	-	423,569	41,454	-
Physics	52270	2,082,873	1,112,046	279,770	-	-	-	615,182	75,875	-
Political Science	52280	2,767,745	1,773,028	89,965	-	-	-	823,443	81,309	-
Psychology	52290	3,586,374	2,243,835	135,111	-	-	-	1,051,494	155,934	-

			Faculty &		Staff Hourly	Other	Graduate		Operating, Eq &	
	Dept	Total Expenditures	Admin Salaries	Staff Salaries	Wages	Wages/Compens	Student	Benefits	Libr Acquisition	Carry Forward
Religion	52300	960,722	628,741	18,899	-	-	-	286,256	26,826	-
Romance Languages	52310	3,253,567	2,132,753	66,437	-	-	-	972,042	82,335	-
Sociology	52320	2,047,856	1,339,700	46,318	-	-	-	612,621	49,217	-
Theatre	52330	1,447,424	748,265	206,800	-	-	-	422,138	70,221	-
Women's & Gender Studies	52340	65,742	8,000	30,038	-	-	-	16,813	10,891	-
Total	-	52,651,209	29,701,113	4,073,258	-	107,966	2,136,075	15,187,093	2,390,789	(945,085)
College of Education & Social Svcs										
CESS Dean's Office	53000	1,893,371	413,637	532,497	-	30,000	26,500	424,492	466,245	-
CESS Student Services	53040	385,277	-	237,900	-	-	-	105,152	42,225	-
Ctr on Disability & Community	53030	69,216	48,000	-	-	-	-	21,216	-	-
Education	53010	4,764,640	2,882,499	142,675	-	-	178,875	1,358,591	202,000	-
Leadership and Developmental Sciences	53020	3,104,534	1,987,041	76,570	-	-	16,050	914,043	110,830	-
Social Work	53050	1,724,784	992,496	87,932	-	-	48,150	483,327	112,879	-
Total	-	11,941,822	6,323,673	1,077,574	-	30,000	269,575	3,306,821	934,179	-
College of Eng & Mathematical Sci										
CEM Dean's Office	54000	5,088,898	917,644	596,200	-	7,000	194,800	692,495	2,680,759	-
CEM Computer Facility	54004	333,718	-	176,157	-	-	-	77,861	79,700	-
CEM Student Services	54002	398,539	-	258,584	-	2,807	-	114,294	22,854	-
Civil & Env Engineering	54030	2,214,900	1,361,792	39,886	-	-	96,300	631,098	85,824	-
Computer Science	54050	2,120,182	1,309,427	43,413	-	-	96,300	609,512	61,530	-
Elec & Biomed Engineering	54020	1,564,215	923,775	39,078	-	-	96,300	437,137	67,925	-
Mathematics & Statistics	54040	5,051,672	2,938,450	87,315	-	15,800	304,950	1,374,718	330,439	-
Mechanical Engineering	54010	2,197,000	1,329,823	47,103	-	-	112,350	622,083	85,641	-
School of Engineering	54005	-	-	-	-	-	-	-	-	-
Transportation Research Center	30014	99,882	-	34,461	-	-	-	15,232	50,189	-
Total	-	19,069,006	8,780,911	1,322,197	-	25,607	901,000	4,574,430	3,464,861	
Grossman School of Business										
Grossman School of Business	58000	9,843,680	5,263,478	851,055	-	71,500	-	2,703,822	953,825	-
Larner College of Medicine										
COM Office of the Dean	55000	7,819,653	895,066	67,996	-	-	-	345,443	6,572,264	(61,116)
Anesthesiology	55500	651,949	153,000	20,000	-	-	-	43,418	435,531	-
Biochemistry	55110	1,378,001	629,106	291,823	-	-	-	407,051	50,021	-
COM Admissions	55008	682,145	167,506	214,501	-	-	-	168,847	131,291	-
COM General	55034	810,000	-	24,480	-	-	644,000	88,100	53,420	-
COM Information Systems	55006	2,479,657	20,968	1,041,503	-	16,260	-	471,729	929,197	-
COM Microbio & Molec Genetics	55120	1,390,900	661,103	192,315	-	-	4,404	377,210	155,868	-
COM Ofc of Med Ed	55024	4,076,958	528,981	870,823	-	-	-	551,689	2,125,465	-
COM Public Relations	55012	1,050,455	-	615,368	-	7,592	-	272,107	155,388	-

College of Nursing & Health Sciences 56000 2.328,520 887,310 287,723 - - 53,000 525,725 574,762 CNHS Student Services 56002 501,048 - 330,080 - - - 145,895 25,073 Nursing 56001 3.648,532 2,330,558 88,535 - - 1069,239 160,200 Rehab & Movement Sciences 56020 3.229,992 1.996,688 1162,239 - - 330,00 Communication Sciences 52120 1.476,846 858,659 132,035 - - 437,887 48,265 Total 12,452,200 6,796,606 1,024,676 - - 53,000 3,463,368 1,115,259 Homos College 58100 957,912 289,468 336,528 - 3,936 - 277,161 50,819 Graduate College 58100 957,912 289,468 312,276 - - - 198,270 59,973 Graduate College <th></th> <th></th> <th></th> <th>Faculty &</th> <th></th> <th>Staff Hourly</th> <th>Other</th> <th>Graduate</th> <th></th> <th>Operating, Eq &</th> <th></th>				Faculty &		Staff Hourly	Other	Graduate		Operating, Eq &	
Partally Medicial S510 99,117 401,112 404,021 S24,023 . <th></th> <th>Dept</th> <th>Total Expenditures</th> <th>Admin Salaries</th> <th>Staff Salaries</th> <th>Wages</th> <th>Wages/Compens</th> <th>Student</th> <th>Benefits</th> <th>Libr Acquisition</th> <th>Carry Forward</th>		Dept	Total Expenditures	Admin Salaries	Staff Salaries	Wages	Wages/Compens	Student	Benefits	Libr Acquisition	Carry Forward
Makician 5000 141,870 81,870 10,233 - - 40,58 9,549 Makician 535x 52,020,00 10,2153 535,830 - 20,803 20,103 23,813 9,119 13,234 Machican 55800 22,974,64 14,88,649 40,5342 - 20,005 20,013 17,481 Obscriptics & Gyacology 5610 81,848 400,701 198,943 - - 200,015 17,681 Othor IntelWynon Research 5500 22,97,064 188,142 31,802 - - 99,973 54,956 Pathology 5569 13,814,125 656,873 30,774 - - 99,928 44,92,37 1,318,26 Pathology 55700 1,484,378 87,773 40,133 - 42,033 313,324,34 Pharmacology 53730 1,265,590 87,373 40,133 - 22,040 406,559 Pharmacology 5379 1,265,590 87,373 <t< td=""><td>Continuing Med Education</td><td>55090</td><td>43,668</td><td>-</td><td>30,283</td><td>-</td><td>-</td><td>-</td><td>13,385</td><td>-</td><td>-</td></t<>	Continuing Med Education	55090	43,668	-	30,283	-	-	-	13,385	-	-
Makicair 55xx 5.004/09 1.91531 835.13 95.101 1.38,513 96.101 1.38,513 96.101 1.38,513 96.101 1.38,513 96.101 1.38,513 96.101 1.38,513 96.101 1.38,513 96.101 1.38,513 96.101 1.38,513 96.101 1.38,513 96.101 1.38,513 96.103 1.38,513 96.103 1.38,513 96.103 1.38,513 96.104 1.08,549 1.02,528 . . 2.02,053 1.02,010	Family Medicine	55510	951,127	403,042	246,625	-	-	-	214,511	86,949	-
Molecular Physiqy & Biophysics 5510 0.234,94 0.234,94 4.42,28 - 2.0,480 2.04,94 1.09,394 1.09,394 Neuroluptial Sciences 5590 9.234,644 1.358,649 405,342 - - 2.00,03 177,681 Obtacries, & Gynacology 55610 818,488 401,701 198,943 - - 9.09,975 54,056 Othoregetias, & Rehabilitation 55640 3.95,417 306,0774 - 9.92,204 422,646 96,333 Pathology 55530 1.964,018 860,773 401,351 - 14,391 - 430,173 131,836 Pathology 55500 1.068,006 543,073 - - 2.60 332,400 408,559 Radiology 55700 1.068,007 723,407 - - 170,343 354,813 Suppy 55700 402,556 670,607 723,607 - 170,345 44,835 Suppy 55700 402,556 723,650 854,9	Medical Biostatistics	55080	141,871	81,530	10,233	-	-	-	40,559	9,549	-
Networkpical Sciences 5500 2.9.4,964 1.98,943 - - 2.0,00 79.2,141 104,049 Orkostris, & Greescalay 55700 2.01,027 - 135.273 - - - 2.01,03 - 99.975 54.955 Pathology 5550 1.944,125 84.874 300,173 - - 99.975 54.955 Pathology 5550 1.944,175 84.874 300,173 - - 304.00 71.556 Pathology 5550 1.945,506 543.0713 - - 2.2,600 304.00 73.556 Pathology 5550 1.668,408 505.60 343.073 - - 2.2,600 304.00 73.556 Pathology 5550 1.668,513 556.06 343.073 - - 6.1,043 86.8,277 7.67.39 1.41,343 Suggy 55760 1.068,133 556.08 566.298 - - 6.1,043 86.8,277 7.67.39 1.8,793<	Medicine	555xx	5,209,409	1,991,551	835,809	-	-	38,513	961,191	1,382,345	-
Observie & Gynecology 5510 88.888 40.701 199.893 - - - 200.163 17.81 Obt Gri Health Proor Research 5500 20.027 - 135.273 - 3.00 - 59.975 121.63 Ordopactic & Rahabilinition 5560 1844.128 84.874 360,774 - - 99.975 54.966 Pathology 55130 1.845.073 84.573 400.137 113.836 - - - - - 400.197 113.836 Pharmacology 55130 1.006.59 543.733 414.181 - - - - - 7.9371 449.859 Pachiary 5570 1.008.408 556.008 356.002 356.000 356.000 356.000 356.000 356.000 356.000 356.000 356.000 356.000 366.827 7.077.39 13.739.00 Vermour Cherter 5000 5.257.65 574.762 - 5.000 525.75 574.762 574	Molecular Physlgy & Biophysics	55140	923,979	526,414	42,258	-	-	20,450	260,392	74,465	-
Ofe of Hahl Promo Research \$5000 2.2.002 . 13.5.2 . 5.000 . 99.791 2.1.363 Outhougsics Rehubilitation \$5640 356.31 39.172 201.528 99.791 121.363 Publicits \$5700 1.85.078 871.373 401.351 . .420.177 131.320 Premacology \$5130 1.065.590 \$513.713 441.811 . . .420.177 131.320 Premacology \$5730 1.065.590 \$513.713 441.811 20.000 350.000 408.550 Radiology \$5730 1.065.590 \$513.73 00.00 \$51.023 \$34.314 . Vermont Cacer Canter \$5000 2.238.501 \$87.310 287.73 . . .53.000 .525.75 \$74.962 CMHS Student Sciences \$5000 2.398.501 \$85.452 . . .51.958 <td>Neurological Sciences</td> <td>55800</td> <td>2,974,684</td> <td>1,588,649</td> <td>405,342</td> <td>-</td> <td>-</td> <td>28,000</td> <td>792,344</td> <td>160,349</td> <td>-</td>	Neurological Sciences	55800	2,974,684	1,588,649	405,342	-	-	28,000	792,344	160,349	-
Octopsection & Rechabilitation 55400 395,631 99,712 201,028 - - - 99,975 54,956 Pathology 5550 1.845,078 877,373 401,351 - - - 90,013 131,826 Polianics 55700 1.845,078 877,373 401,351 - - - 304,001 713,566 Psychiany 55750 1.005,510 543,713 141,413 - - - - 304,001 72,566 Surgery 55760 1.005,510 273,940 - - - - - - - - 33,113 44,883 Surgery 55760 402,536 273,940 - - - 10,033 354,314 Vermont Caucer Center 55700 810,060 - 384,02 - - 10,033 354,314 Childs Sharer Office 56002 2,28,552 887,310 237,723 37,003 53,000 525,725	Obstetrics & Gynecology	55610	818,488	401,701	198,943	-	-	-	200,163	17,681	-
Pathology 5560 1.804.125 84.874 30.774 - . 9.280 42.284 96.333 Peduarios 5570 1.84.5078 877.733 40.131 - - 30.007 73.566 Psychatry 5575 1.608.408 505.606 314.373 - - 83.10 44.883 Suggry 5576 2.186.133 565.08 66.298 - 19.00 51.000 510.233 23.43.1 44.883 Vermont Career Center 5506 2.186.133 556.088 66.828 - 19.000 51.033 354.314 44.883 Vermont Career Center 41.740.451 11.718.383 7.766.182 - 53.000 510.735 10.7728 7.607.739 10.7729 10.7728.983 60.200 CMIS Dato String & Health Sciences 56002 50.10.48 33.0080 - - 1.45.955 2.57.73 No CMIS Dato String & Health Sciences 56002 32.49.24 86.355 - - 145	Ofc of Health Promo Research	55070	220,027	-	135,273	-	3,600	-	59,791	21,363	-
Pediancions 55700 1.445.078 877.73 401.31 - 1.4.301 - 420.37 133.44 133.86 Phamacology 55130 1.608.408 505.606 343.073 - - 22.680 328.490 408.589 Rabidogy 5750 2.086.133 566.068 566.298 - - - 2.00 83.713 44.883 Vermor Cancer Center 5750 2.186.133 566.088 686.298 - 19.200 51.000 51.023 35.131 Vermor Cancer Center 51000 51.000 51.002 51.000 51.023 37.778 93.44 Vermor Cancer Center 41.740.441 11.718.883 7.766.182 - - 61.043 868.527 7.677.39 91.030 College of Nursing & Heilth Sciences 56002 50.1048 - 330.080 - - 93.915 25.725 74.762 2.007.3 Nursing 56010 3.648.52 2.330.58 88.731 - <	Orthopaedics & Rehabilitation	55640	395,631	39,172	201,528	-	-	-	99,975	54,956	-
Pharmacology 55130 1.065.509 543,713 141.81 - - - 304.09 73.56 Psychiatry 5576 4.02.56 273.940 - - 22.60 328.490 328.490 348.55 Sargery 5576 4.02.56 273.940 - 19.200 51.00 51.02.3 354.31 Vermont Cancer Center 5500 810.00 - 385.402 - 61.043 88.9.27 7.607.348 254.310 Total 41.740.451 11.718.38 7.766.182 - 61.043 88.9.27 7.607.348 256.73 CNHS Sanderi Services 5000 2.228.520 887.310 287.725 - 41.895 25.073 10.002.39 10.020.39 10.020.99 10.020.99 10.020.9 10.020.9 10.020.9 10.020.9 10.020.9 10.020.9 10.020.9 10.020.9 10.020.9 10.020.9 10.020.9 10.020.9 10.020.9 10.020.9 10.020.9 10.020.9 10.020.9 10.020.9	Pathology	55650	1,804,125	864,874	360,774	-	-	59,280	422,864	96,333	-
Pychiany 5770 1,08,408 505,006 345,073 - 2,2,680 328,400 408,539 Radiology 55760 402,536 273,940 5760 402,536 273,940 - - 2,2,680 332,400 448,83 Surgery 557x 2,186,133 56,686 666,298 - - - 7,007,79 3,77,7983 60 College of Nursing & Health Sciences 60000 2,388,702 - - 53,000 55,255 57,74,762 61,043 866,327 7,007,79 13,779,893 60 College of Nursing & Health Sciences 56000 2,388,50 88,731 2,87,723 - - 145,895 2,573 Nursing Nursing 56010 3,648,532 2,300,58 88,535 - - - 145,895 2,573 Nursing Nursing 56010 3,648,532 2,300,58 88,535 - - - 437,887 44,265 Controp Callege 5000	Pediatrics	55700	1,845,078	877,373	401,351	-	14,391	-	420,137	131,826	-
Radiology 55760 402,336 273,940 - - - - 83,713 44,833 Surgery 557xx 2,186,133 565,088 686,298 - 19,200 51,000 510,233 354,314 Vermort Cancer Center 550x0 810,060 - 385,402 - - 170,488 24,410 Total 41,740,451 11,718,383 7,766,182 - 61,043 868,237 7,607,739 13,779,893 60. CNHS Dents Office 56000 2,228,520 887,510 287,723 - - 53,000 525,725 574,762 CNHS Nuchen Services 56002 3,014,84 - 330,080 - - 145,895 25,073 Nursing 6610 3,648,522 2,303,558 88,553 - - 145,895 25,073 Nursing Kehab & Novement Sciences 56020 3,239,92 1,996,688 116,239 - - 433,787 44,265 Tota	Pharmacology	55130	1,065,509	543,713	144,181	-	-	-	304,049	73,566	-
Surger/ Vermont Cancer Center 557xx 2,186,133 560,088 686,298 - 19,200 51,000 510,233 354,314 Vermont Cancer Center 5506 810,006 - 385,402 - - 170,348 254,310 College of Nursing & Health Sciences 56000 2,528,520 887,310 - - 53,000 525,725 574,762 CNHS Student Services 56000 3,648,532 2,330,558 - - - 1,069,239 160,200 Nursing 56010 3,648,532 2,330,558 88,535 - - - 933,015 211,50 Medical Lab & Radiation Sciences 56030 1,237,962 723,391 7,004 - - - 933,000 - Total 487,873 482,65 - - 437,887 482,65 - Total - 437,887 482,65 - - 437,887 482,65 - Total - - 437,887 482,65 -	Psychiatry	55750	1,608,408	505,606	343,073	-	-	22,680	328,490	408,559	-
Vermont Cancer Center 5500 810.060 - 385,402 - - - 170.348 254,310 Total 41,740,451 11,718,383 7,766,182 - 61,043 868,327 7,807,739 13,779,393 (61 Callege of Nursing & Health Sciences 5000 2,328,520 887,310 287,723 - - 53,000 525,725 574,762 CMIS Deark Office 5000 2,328,520 887,310 287,723 - - 53,000 525,725 574,762 CMIS Deark Office 5000 3,239,929 1,996,688 116,239 - - - 145,895 25,073 Nursing 5010 3,445,352 230,558 88,555 - - - 330,915 213,150 Medical Lab & Radiation Sciences 5020 3,239,902 7,296,498 316,528 - - - 43,7636 1,115,259 Honors College S100 95,7912 289,468 336,528 - 3,936	Radiology	55760	402,536	273,940	-	-	-	-	83,713	44,883	-
$ \begin{array}{c c c c c c c c c c c c c c c c c c c $	Surgery	557xx	2,186,133	565,088	686,298	-	19,200	51,000	510,233	354,314	-
College of Nursing & Health Sciences 56000 2,328,520 887,310 287,723 - - 53,000 525,725 574,762 CNHS Student Services 56001 3648,532 2,330,558 88,535 - - 1,069,239 160,000 Rehab & Movement Sciences 56030 3,259,992 1,966,688 116,239 - - 933,915 213,150 Medical Lab & Radiation Sciences 56030 1,237,962 723,391 70,064 - - 350,000 3,463,368 1,115,259 Communication Sciences 52120 1,476,846 858,659 132,035 - - 437,887 48,265 Total 12,452,000 6,796,606 1,024,676 - - 53,000 3,463,368 1,115,259 Honors College 706,817 136,298 336,528 - 3,936 - 277,161 50,819 Graduate College 58100 957,912 289,468 312,276 - - 198,270 59,973	Vermont Cancer Center	55060	810,060	-	385,402	-	-	-	170,348	254,310	-
CNHS Dearls Office 56000 2.328,520 887,310 287,723 - - 53,000 525,725 574,762 CNHS Student Services 56002 501,048 - 330,080 - - - 145,895 25,073 Rehab & Movement Sciences 56020 3,259,992 1.996,688 116,239 - - - 933,915 213,150 Medical Lab & Radiation Sciences 56030 1.237,962 723,391 70,064 - - - 437,887 48,265 Total 12,452,900 6,796,606 1,924,676 - - 53,000 3,463,368 1,115,250 Honors College 6 957,912 289,468 336,528 - 3,936 - 277,161 50,819 Graduate College 706,817 136,298 312,276 - - 198,270 59,973 Cell & Molecular Biology Program 58200 711,036 12,616 43,056 - - 198,270 59,973	Total	-	41,740,451	11,718,383	7,766,182	-	61,043	868,327	7,607,739	13,779,893	(61,116)
CN18 Dearls Office 56000 2.328,520 887,310 287,723 - - 53,000 525,725 574,762 CN18 Student Services 56002 501,048 - 330,080 - - - 145,895 25,073 Nursing 56010 3.648,352 2.33,058 88,535 - - - 145,895 25,073 Rehab & Movement Sciences 56020 3.259,992 1.996,688 116,239 - - - 933,915 213,150 Communication Sciences 56020 1.279,62 723,391 70,064 - - - 437,887 48,265 Total 12,455,900 6,796,606 1,924,676 - - 53,000 3,463,368 1,115,250 Honors College 6 957,912 289,468 336,528 - 3,936 - 277,161 50,819 Graduate College 706,817 136,298 312,276 - - 198,270 59,973 Cell &	College of Nursing & Health Sciences										
CNHS Student Services 56002 501,048 - 330,080 - - - 145,895 25,073 Nursing 50010 3,648,532 2,30,558 88,535 - - - 1,069,239 160,020 Medical Lab & Radiation Sciences 50020 3,259,992 1,996,688 116,239 - - - 333,015 213,150 Medical Lab & Radiation Sciences 5020 1,237,962 723,391 70,064 - - - 350,007 93,800 Communication Sciences 52120 1,476,846 858,659 132,035 - - - 437,887 48,265 Total 12,452,900 6,796,606 1,024,676 - - 53,000 3,463,368 1,115,250 Honors College 58100 957,912 289,468 336,528 - 3.936 - 277,161 50,819 Graduate College 58100 957,912 289,468 331,2276 - - 474,546 85,946 - Graduate Scholarship 58200 51,192 2,1616		56000	2 328 520	887 310	287 723	-	-	53 000	525 725	574 762	-
Nursing 56010 3,648,532 2,30,558 88,535 - - - 1,069,239 160,200 Rehab & Movement Sciences 50020 3,259,992 1,996,688 116,239 - - 933,915 213,150 Medical Lab & Raditation Sciences 50130 1,237,962 723,391 70,064 - - 933,915 482,651 Total 12,452,900 6,796,606 1,024,676 - - 437,887 482,651 Honors College 706,817 136,298 336,528 - 3,936 - 277,161 50,819 Graduate College 706,817 136,298 312,276 - - 198,270 59,973 Cell & Molecular Biology Program 58200 710,036 12,616 43,056 - - 542,640 89,724 22,000 Grad Teach & Research Scholarship 58200 531,492 - - 1,341,444,126 - 110,160 36,946 - Neurosciences Program 58200 <td></td> <td></td> <td></td> <td></td> <td></td> <td>-</td> <td>-</td> <td>-</td> <td></td> <td></td> <td>-</td>						-	-	-			-
Rehab & Movement Sciences 56020 3,259,992 1,996,688 116,239 - - - 933,915 213,150 Medical Lab & Radiation Sciences 56030 1,237,962 723,391 70,064 - - - 350,077 93,800 Communication Sciences 52120 1,476,846 858,659 132,035 - - 437,887 482,665 Total 12,452,900 6,796,606 1,024,676 - - 53,000 3,433,668 11,12,250 Honors College - - 53,000 3,43,368 11,2250 - - - - - 933,915 213,150 Graduate College - 12,452,900 6,796,606 1,024,676 - - - 53,000 3,43,368 11,529 Graduate College - <td></td> <td></td> <td></td> <td>2 330 558</td> <td></td> <td>-</td> <td>-</td> <td>-</td> <td></td> <td></td> <td>-</td>				2 330 558		-	-	-			-
Medical Lab & Radiation Sciences 56030 1,237,962 723,391 70,064 - - - 350,707 93,800 Communication Sciences 52120 1,476,846 858,659 132,035 - - - 437,887 48,265 Total 12,452,900 6,796,606 1,024,676 - - 530,000 3,463,368 1,115,250 Honors College 58100 957,912 289,468 336,528 - 3,936 - 277,161 50,819 Graduate College 6raduate College 706,817 136,298 312,276 - - 542,640 89,724 22,000 Graduate College 706,817 136,298 312,276 - - 542,640 89,724 22,000 Graduate College 706,817 136,298 312,276 - - 542,640 89,724 22,000 Graduate College 700,336 12,416 43,056 - - 542,640 89,724 22,000	8					-	-	-			-
Communication Sciences 52120 1,476,846 858,659 132,035 - - 437,887 48,265 Total 12,452,900 6,796,606 1,024,676 - - 53,000 3,463,368 1,115,250 Honors College 58100 957,912 289,468 336,528 - 3,936 - 277,161 50,819 Graduate College 6706,817 136,298 312,276 - - 542,640 89,724 22,000 Graduate College 710,036 12,616 43,056 - - 542,640 89,724 22,000 Graduate College 710,036 12,616 43,056 - - 542,640 89,724 22,000 Grad 700,817 136,298 312,276 - - 542,640 89,724 22,000 Grad 710,036 12,616 43,056 - - 542,640 89,724 22,000 Grad 710,036 12,616 43,056 - <t< td=""><td></td><td></td><td>, ,</td><td></td><td>,</td><td>-</td><td>-</td><td>-</td><td>,</td><td></td><td>-</td></t<>			, ,		,	-	-	-	,		-
Total 12,452,900 6,796,606 1,024,676 - - 53,000 3,463,368 1,115,250 Honors College 58100 957,912 289,468 336,528 - 3,936 - 277,161 50,819 Graduate College 6raduate College 706,817 136,298 312,276 - - 198,270 59,973 Cell & Molecular Biology Program 58200 710,036 12,616 43,056 - - 542,640 89,724 22,000 Grad tack & Research Scholarship 58200 531,492 - - - 474,546 56,946 - - Neurosciences Program 58200 333,062 8,341 44,126 - - 214,200 48,895 17,500 Spire Food Systems Program 58200 218,014 12,105 41,578 - - 110,160 36,946 17,225 Total 2,499,421 169,360 441,036 - - 1,541,546 430,781 116,698 Other Instructional Programs 140,000 51,751 - - - - <			, ,	,	,	-	-	-			-
Honors College 58100 957,912 289,468 336,528 - 3,936 - 277,161 50,819 Graduate College 706,817 136,298 312,276 - - - 198,270 59,973 Cell & Molecular Biology Program 58200 710,036 12,616 43,056 - - 542,640 89,724 22,000 Grad Teach & Research Scholarship 58200 531,492 - - - - 474,546 56,946 - Neurosciences Program 58200 333,062 8,341 44,126 - - 110,010 36,946 17,205 Spire Food Systems Program 58200 218,014 12,105 41,736 - - 1,341,546 430,946 17,225 Total 2000 51,751 - - - - 1,341,546 430,946 116,698 Mumanities Center 30000 51,751 - - - - - 51,751							-	53,000			-
Honors College 58100 957,912 289,468 336,528 - 3,936 - 277,161 50,819 Graduate College 706,817 136,298 312,276 - - - 198,270 59,973 Cell & Molecular Biology Program 58200 710,036 12,616 43,056 - - 542,640 89,724 22,000 Grad Teach & Research Scholarship 58200 531,492 - - - - 474,546 56,946 - Neurosciences Program 58200 333,062 8,341 44,126 - - 110,010 36,946 17,255 Total 24,9421 169,360 41,035 - - 1,341,546 430,942 116,698 Other Instructional Program 58200 51,751 - - - 1,341,546 430,94 116,698 Other Instructional Center 30000 51,751 - - - - - 51,751 Living & Learning Center	Honors College										
Graduate College 706,817 136,298 312,276 - - 198,270 59,973 Cell & Molecular Biology Program 58200 710,036 12,616 43,056 - - 542,640 89,724 22,000 Grad Teach & Research Scholarship 58200 531,492 - - - 474,546 56,946 - Neurosciences Program 58200 333,062 8,341 44,126 - - 214,200 48,895 17,500 Spire Food Systems Program 58200 218,014 12,105 41,578 - - 110,160 36,946 17,225 Total 2,499,421 169,360 441,036 - - 1,341,546 430,781 116,698 Other Instructional Programs 1 - - - - 51,751 - - - 51,751 - - - 51,751 - - - 51,751 - - - 51,751 - - - 51,751 - - - 51,751 - - -<		58100	957,912	289,468	336,528	-	3,936	-	277,161	50,819	-
Cell & Molecular Biology Program 58200 710,036 12,616 43,056 - - 542,640 89,724 22,000 Grad Teach & Research Scholarship 58200 531,492 - - - 474,546 56,946 - Neurosciences Program 58200 333,062 8,341 44,126 - - 214,200 48,895 17,500 Spire Food Systems Program 58200 218,014 12,105 41,578 - - 110,160 36,946 17,225 Total 2,499,421 169,360 441,036 - - - 1,341,546 430,781 116,698 Other Instructional Programs 2 - - - - - - 51,751 Living & Learning Center 30020 51,751 - - - - - 51,751 Military Studies 31200 54,787 - 26,795 - - 118,43 16,149 Residential Learning Communities 3021 483,731 50,193 258,487 24,509 8,030 139,	Graduate College										
Grad Teach & Research Scholarship 58200 531,492 - - - 474,546 56,946 - Neurosciences Program 58200 333,062 8,341 44,126 - 214,200 48,895 17,500 Spire Food Systems Program 58200 218,014 12,105 41,578 - - 110,160 36,946 17,225 Total 2,499,421 169,360 441,036 - - 1,341,546 430,781 116,698 Other Instructional Programs 7 - - - - - 51,751 Humanities Center 30000 51,751 - - - - 51,751 Living & Learning Center 30230 309,236 - 146,285 - 15,415 20,216 68,019 59,301 Military Studies 31200 54,787 - 26,795 - - 11,843 16,149 Residential Learning Communities 30231 483,731 50,193 258,487 - 24,509 8,030 139,061 3,451 Total<	Graduate College		706,817	136,298	312,276	-	-	-	198,270	59,973	-
Neurosciences Program 58200 333,062 8,341 44,126 - - 214,200 48,895 17,500 Spire Food Systems Program 58200 218,014 12,105 41,578 - - 110,160 36,946 17,225 Total 2,499,421 169,360 441,036 - - 1,341,546 430,781 116,698 Other Instructional Programs Humanities Center 30000 51,751 - - - - - 51,751 Living & Learning Center 30230 309,236 - 146,285 - 15,415 20,216 68,019 59,301 Military Studies 31200 54,787 - 26,795 - - - 11,843 16,149 Residential Learning Communities 30231 483,731 50,193 258,487 - 24,509 8,030 139,061 3,451 Total 899,505 50,193 431,567 - 39,924 28,246 218,923 130,	Cell & Molecular Biology Program	58200	710,036	12,616	43,056	-	-	542,640	89,724	22,000	-
Spire Food Systems Program 58200 218,014 12,105 41,578 - - 110,160 36,946 17,225 Total 2,499,421 169,360 441,036 - - 1,341,546 430,781 116,698 Other Instructional Programs Humanities Center 30000 51,751 - - - - 51,751 Living & Learning Center 30230 309,236 - 146,285 - 15,415 20,216 68,019 59,301 Military Studies 31200 54,787 - 26,795 - - - 118,433 16,149 Residential Learning Communities 30231 483,731 50,193 258,487 - 24,509 8,030 139,061 3,451 Mutual 899,505 50,193 431,567 - 39,924 28,246 218,923 130,652	Grad Teach & Research Scholarship	58200	531,492	-	-	-	-	474,546	56,946	-	-
Total2,499,421169,360441,0361,341,546430,781116,698Other Instructional Programs Humanities Center3000051,75151,751Living & Learning Center30230309,236-146,285-15,41520,21668,01959,301Military Studies3120054,787-26,79511,84316,149Residential Learning Communities30231483,73150,193258,487-24,5098,030139,0613,451Total899,50550,193431,567-39,92428,246218,923130,652	Neurosciences Program	58200	333,062	8,341	44,126	-	-	214,200	48,895	17,500	-
Other Instructional Programs 30000 51,751 - - - - - 51,751 Humanities Center 30230 309,236 - 146,285 - 15,415 20,216 68,019 59,301 Living & Learning Center 30230 54,787 - 26,795 - - - 11,843 16,149 Residential Learning Communities 30231 483,731 50,193 258,487 - 24,509 8,030 139,061 3,451 Total Suppose 50,193 431,567 - 39,924 28,246 218,923 130,652	Spire Food Systems Program	58200	218,014	12,105	41,578	-	-	110,160	36,946	17,225	-
Humanities Center 30000 51,751 - - - - - 51,751 Living & Learning Center 30230 309,236 - 146,285 - 15,415 20,216 68,019 59,301 Military Studies 31200 54,787 - 26,795 - - 11,843 16,149 Residential Learning Communities 30231 483,731 50,193 258,487 - 24,509 8,030 139,061 3,451 Total - 39,924 28,246 218,923 130,652	Total	-	2,499,421	169,360	441,036	-	-	1,341,546	430,781	116,698	
Living & Learning Center 30230 309,236 - 146,285 - 15,415 20,216 68,019 59,301 Military Studies 31200 54,787 - 26,795 - - - 11,843 16,149 Residential Learning Communities 30231 483,731 50,193 258,487 - 24,509 8,030 139,061 3,451 Total 899,505 50,193 431,567 - 39,924 28,246 218,923 130,652	Other Instructional Programs										
Military Studies 31200 54,787 - 26,795 - - 11,843 16,149 Residential Learning Communities 30231 483,731 50,193 258,487 - 24,509 8,030 139,061 3,451 Total 899,505 50,193 431,567 - 39,924 28,246 218,923 130,652	Humanities Center	30000	51,751	-	-	-	-	-	-	51,751	-
Military Studies 31200 54,787 - 26,795 - - 11,843 16,149 Residential Learning Communities 30231 483,731 50,193 258,487 - 24,509 8,030 139,061 3,451 Total 899,505 50,193 431,567 - 39,924 28,246 218,923 130,652	Living & Learning Center	30230	309,236	-	146,285	-	15,415	20,216	68,019	59,301	-
Residential Learning Communities 30231 483,731 50,193 258,487 - 24,509 8,030 139,061 3,451 Total 899,505 50,193 431,567 - 39,924 28,246 218,923 130,652	Military Studies	31200		-		-					-
Total 899,505 50,193 431,567 - 39,924 28,246 218,923 130,652	Residential Learning Communities	30231		50,193		-	24,509	8,030			-
stal Calleges Schools & Programs 160 702 902 77 700 072 10 220 100 400 722 6 120 726 42 567 992 24 490 671 (1 006	Total	-					39,924	28,246			-
	otal Colleges, Schools, & Programs	-	169,702,893	77,799,973	19,320,100	-	400,732	6,139,736	42,567,882	24,480,671	(1,006,201)

			Faculty &		Staff Hourly	Other	Graduate		Operating, Eq &	:
	Dept	Total Expenditures	Admin Salaries	Staff Salaries	Wages	Wages/Compens	Student	Benefits	Libr Acquisition	Carry Forward
Extension & AG Research & Related Services										
Extension System										
Ext - State Ofc Staff	500xx	4,515,913	587,836	1,632,993	-	31,935	-	1,065,543	1,197,606	-
AG Research & Related Services										
Experiment Station		3,171,025	1,776,027	423,020	-	-	-	971,978	-	-
McIntire/Stennis	57000	453,311	202,715	111,648	-	-	-	138,948	-	-
Related Agricultural Services		565,965	-	6,656	-	-	-	2,942	556,367	-
Total	-	4,190,301	1,978,742	541,324	-	-	-	1,113,868	556,367	-
Total Extension & AG Research & Related Services	I	8,706,214	2,566,578	2,174,317	-	31,935	-	2,179,411	1,753,973	-
Academic Support										
Libraries & Learning Resources										
Libraries - Deans Office	58300	4,217,016	285,926	261,520	-	918	-	242,377	3,426,275	-
Bailey Howe Library	58328	3,576,978	765	-	-	189,598	-	338	3,386,277	-
Bailey Howe-Access & Tech Svcs	58320	1,255,535	219,613	651,077	-	-	-	384,845	-	-
Bailey Howe-Collectn Mgmt Svcs	58326	1,220,130	363,119	483,019	-	-	-	373,992	-	-
Bailey Howe-Info & Instruction	58322	995,402	655,967	34,326	-	-	-	305,109	-	-
Bailey Howe-Research Collectns	58324	639,112	327,949	115,263	-	-	-	195,900	-	-
Ctr for Teaching & Learning	58312	752,720	42,520	437,653	-	3,129	-	212,237	57,181	-
Dana Medical Library	58330	2,557,567	652,792	438,219	-	8,000	-	482,227	976,329	-
Learning and Info Tech	58314	482,739	72,942	261,829	-	-	-	147,968	-	-
Total	-	15,697,199	2,621,593	2,682,906	-	201,645	-	2,344,993	7,846,062	-
Research Support										
VP Research Admin Office	30600	897,094	266,694	312,872	-	1,260	-	256,168	60,100	-
Animal Care Management	30640	511,531	90,080	46,886	-	428	-	60,539	313,598	-
Radiation Safety	30620	285,411	-	179,678	-	420	-	79,418	25,895	-
Research Enrichment/Incentives	30600	200,000	-	-	-	-	-	-	200,000	-
Research Integrity & Administration	30610	815,474	155,000	363,788	-	-	-	229,304	67,382	-
Research Investment Fund	00006	933,636	-	-	-	-	-	-	933,636	-
Research Protections Office	30611	572,185	-	341,171	-	-	-	150,798	80,216	-
Sponsored Project Administration	30612	2,309,659	-	1,564,440	-	5,925	-	692,098	47,196	
Technology Commercialization	30630	777,357	-	347,381	-	-	-	153,542	276,434	-
University Cost Sharing/Match	30600	325,926	-	-	-	-	-	-	325,926	-
Vermont Technology Council	00011	136,079	-	-	-	-	-	-	136,079	-
VT Advanced Computing Ctr	30660	176,445	10,200	77,276	-	-	-	38,664	50,305	-
Total	-	7,940,797	521,974	3,233,492		8,033		1,660,531	2,516,767	

			Faculty &		Staff Hourly	Other	Graduate		Operating, Eq &	
	Dept	Total Expenditures	Admin Salaries	Staff Salaries	Wages	Wages/Compens	Student	Benefits	Libr Acquisition	Carry Forward
Other Academic Support										
Academic Program Review	30000	37,825	_	_	-	_	-	-	37,825	-
Academic Recruiting	10000	200,000	-	_	-	-	-	-	200,000	-
Community-University Partnerships	30017	162,637	-	85,072	-	12,000	-	37,602	· · · · ·	-
Continuing Education	50100	6,880,147	208,467	2,915,344	-	50,597	-	1,384,586		-
EPSCoR State Match	30010	380,326			-	-	-		380,326	-
Faculty Senate	30050	186,422	45,712	72,253	-	-	-	52,141		-
Faculty Unionization	30000	110,679	76,754		-	-	-	33,925		-
Fleming Museum	31100	660,912		455,660	-	2,585	-	201,402		-
Gund Institute for Environment	30030	148,538	-	97,874	-	_,	-	43,260		-
Pres Prov Strategic Investment	00005	1,446,350	-	-	-	-	-			-
U/G Research	58100	165,582	-	_	-	85,000	-	6,160		-
Writing in the Disciplines	30016	171,694	45,154	37,183	_	24,386	-	36,393	,	-
Strategic Investment Fund	30000	4,407,927	1,629,617	-	_	-	_	720,291	2,058,019	-
Total		14,959,039	2,005,704	3,663,386	-	174,568	-	2,515,760		-
Total Academic Support	ī	38,597,035	5,149,271	9,579,784		384,246		6,521,284	16,962,450	-
	-		, ,	, ,		,		, ,	, ,	
Student Services										
Total Student Services										
VP of Enrollment Mgmt	30210	764,098	211,665	185,645	-	420	-	175,611	,	-
VP University Relations & Campus Life	30300	1,328,772	353,552	498,018	-	420	-	376,396	,	-
Accommodations	30461	863,803	-	192,141	-	306,714	-	115,276		-
Admissions & Enrollment Mgmnt Student	30200	5,115,206	151,323	2,272,402	-	152,470	16,450	1,081,197		-
The Mosaic Center for Students of Color	10090	529,893	-	308,069	-	17,198	-	137,937		-
Athletics	30500	9,804,987	219,730	4,705,916	219,750	-	-	2,274,266		-
Career Services	30430	1,223,781	-	755,166	-	40,174	16,943	335,939		-
Ctr for Academic Success	30460	2,269,290	-	873,855	-	177,925	20,561	394,851		-
Ctr for Student Conduct	30440	244,690	-	157,766	-	-	101	69,745	,	-
Dean of Students Office	30400	387,233	115,314	113,159	-	10,680	-	101,297		-
Global Gateway	30020	1,372,000	-	-	-	-	-	-	-,,	-
International Educational Svcs Admin	30241	989,815	-	575,032	-	1,986	-	254,164		-
Living & Learning Housekeeping Registrar	30452	20,748	-	-	12,050	-	-	5,326		-
Student Bad Debt	30220	1,810,437	118,000	1,089,411	-	4,013	-	533,985		-
Student Financial Services Admin Student	11250	681,183	-	-	-	-	-	-	681,183	-
Life	11251	2,861,719	131,375	1,646,383	-	-	-	785,770		-
	30454	368,639	-	234,323	-	573	-	103,612		-
Total		30,636,294	1,300,959	13,607,286	231,800	712,573	54,055	6,745,372	7,984,249	-
Total Student Services	I	30,636,294	1,300,959	13,607,286	231,800	712,573	54,055	6,745,372	7,984,249	-
Institutional Support										
Executive Management										
Board of Trustees	10000	104,349							104,349	
Presidents Office	10000		-	276.001	-	50 509	-	-	,	-
riesidents Office	10000	2,801,211	832,300	376,091	-	50,598	-	537,343	1,004,879	-

			Faculty &		Staff Hourly	Other	Graduate		Operating, Eq &	
	Dept	Total Expenditures	Admin Salaries	Staff Salaries	Wages	Wages/Compens	Student	Benefits	Libr Acquisition	Carry Forward
Senior Vice President & Provost	30000	1,894,845	1,018,102	182,605	-	420	-	530,712	163,006	-
VP Finance	11000	497,026	248,857	43,508	-	-	-	129,226	75,435	-
VP HR, Diversity & MulticlAffairs	10030	982,903	225,522	416,051	-	840	-	283,576	56,914	-
VP Legal Affairs & General Counsel	10300	1,071,715	245,021	458,364	-	1,530	-	310,896	55,904	
Total	-	7,352,049	2,569,802	1,476,619	-	53,388	-	1,791,753	1,460,487	-
University Financial Services										
VP Finance & Controllers Office	11200	459,809	170,000	129,243	-	-	-	132,265	28,301	-
Cost Accounting Services	11270	329,809	-	196,539	-	-	-	86,870	46,400	-
Disbursement Center	11290	989,933	-	651,249	-	4,060	-	288,274	46,350	-
Financial Reporting & Acct Svcs	11220	276,075	-	185,697	-	-	-	82,078	8,300	-
Payroll Services	11280	580,915	-	389,643	-	-	-	172,222	19,050	-
Purchasing	11552	510,916	-	345,732	-	2,600	-	153,084	9,500	-
Treasury and Tax Services	11240	344,175	-	173,676	-	1,500	-	76,921	92,078	-
Total	-	3,491,632	170,000	2,071,779	-	8,160	-	991,714	249,979	-
Banking and Audit Services										
Audit Services	10100	736,854	190,194	305,329	-	429	-	219,021	21,881	-
External Auditor Fees	00001	358,020	-	-	-	-	-	-	358,020	-
Banking Operations	00001	452,091	-	-	-	-	-	-	452,091	-
Total	-	1,546,965	190,194	305,329	-	429	-	219,021	831,992	
Human Resources & Diversity Programming										
Benefit & Employee Operations	11340	1,368,568	-	888,128	-	-	-	392,552	87,888	-
Cultural Plurlsm&Racial Equity	30100	66,664	-	35,460	-	510	-	15,673	15,021	-
Curriculum Diversity	10030	70,952	-	-	-	-	-	-	70,952	-
Engagement & Prof Develp	11350	300,891	-	192,462	-	-	-	85,068	23,361	-
HR Srvcs & Affirmative Action	11330	1,351,676	-	901,560	-	840	-	398,490	50,786	-
LGBTQA Services	10080	234,696	-	154,970	-	-	-	68,497	11,229	-
President's Commissions	10030	1,137	-		-	-	-		1,137	-
Professional Develp & Training	11360	366,508	-	240,200	-	510	-	106,221	19,577	-
Women's Center	10050	375,357	-	246,075	-	-	-	108,765	20,517	-
Total		4,136,449	-	2,658,855	-	1,860	-	1,175,266	300,468	-
Community Relations										
State, Federal & Cmty Relations	10400	413,247	-	256,772	-	1,260	-	113,493	41,722	-
University Communications & Web Development	30550	1,774,129	-	1,004,742	-	17,224	-	445,422	306,741	-
University News & Public Affairs	30555	412,800	138,499	120,405	-	420	-	114,436	39,040	-
UVM Foundation Support	10200	8,325,000	-	-	-	-	-	-	8,325,000	-
Total	10200	10,925,176	138,499	1,381,919	-	18,904	-	673,351	8,712,503	-
Other Institutional Support										
Admin Business Service Ctr	20001	1,137,138	-	770,606	_	-	_	340,608	25,924	
Administrative Unit Review	10000	80,000	-	-	-	-	-		80,000	-
Commencement	10000	328,061	-	-	-	23,000	-	2,392	302,669	-
Compliance	10000		-		-	23,000				-
Compliance	10505	307,484	-	199,095	-	-	-	88,000	20,389	-

			Faculty &		Staff Hourly	Other	Graduate		Operating, Eq &	
	Dept	Total Expenditures	Admin Salaries	Staff Salaries	Wages	Wages/Compens	Student	Benefits	Libr Acquisition Ca	arry Forwai
Convocation	10000	40,000	-	-	-	3,000	-	312	36,688	
December Graduation	10000	15,000	-	-	-	-	-	-	15,000	
Financial Analysis & Budgeting	11400	860,208	155,907	419,229	-	428	-	254,399	30,245	
Institutional Memberships	10000	230,000	-	-	-	-	-	-	230,000	
Ofc of Institutional Research	30700	537,006	127,500	228,434	-	6,480	-	157,323	17,269	
Ofc of Operational Excellence	11011	369,915	-	246,556	-	-	-	108,978	14,381	
Office of Sustainability	11110	277,768	-	176,328	-	4,308	-	78,100	19,032	
Professional Services	10300	578,310	-	-	-	-	-	-	578,310	
Presidential Activities	10000	149,505	-	-	-	-	-	-	149,505	-
Public Occasions-Other	10000	25,000	-	-	-	-	-	-	25,000	
Staff Council	11002	152,133	-	98,434	-	-	-	43,508	10,191	
Total	-	5,087,528	283,407	2,138,682	-	37,216	-	1,073,620	1,554,603	-
Admin & Facilities Services										
Admin & Facilities Services	11500	3,229	2,239	-	-	-	-	990	-	
Conference & Event Services	11570	233,517	-	161,940	-	-	-	71,577	-	
Custodial Services	11508	5,504,804	-	358,832	2,972,873	2,040	-	1,473,516	697,543	
Environmental Safety	11531	1,040,225	-	580,616	-	4,200	-	256,632	198,777	
Mail Services	11580	433,695	-	270,959	-	7,661	-	120,007	35,068	
Police Services	11575	2,329,511	-	205,281	1,235,260	24,974	-	639,272	224,724	
Risk Management and Safety	11530	834,545	-	496,661		420	-	219,524	117,940	
Risk and Public Safety	11535	395,185	-	54,239	54,367	5,567	-	48,004	233,008	
University Insurance	00013	2,290,281	_	-	-	-	-	-	2,290,281	
Total		13,064,992	2,239	2,128,528	4,262,500	44,862	-	2,829,522	3,797,341	-
Capital Planning and Management										
Campus Planning	11104	1,201,071	-	673,785	-	-	-	297,813	229,473	
Capital Management Office	11100	283,806	127,443	63,884	-	-	-	84,567	7,912	
Facilities Design & Construction	11102	464,879	-	288,762	-	2,570	-	128,769	44,778	
Total	-	1,949,756	127,443	1,026,431	-	2,570	-	511,149	282,163	-
Enterprise Technology Services										
Database Administration	11650	1,028,891	-	698,998	-	-	-	308,957	20,936	
Enterprise Application Services	11660	2,313,935	-	1,561,527	-	-	-	690,195	62,213	
Enterprise Technology Services	11600	255,066	-	169,030	-	-	-	74,711	11,325	
ETS Client Services	11630	1,501,946	-	907,132	-	140,815	-	405,150	48,849	
Information Security Office	11670	499,477	-	333,319	-	-	-	147,327	18,831	
Systems Architecture & Admin	11620	1,786,221	-	1,215,770	-	1,873	-	537,370	31,208	
University Hardware & Software	00009	4,467,769	-	-,	-	-	-	-	4,467,769	
Total	-	11,853,305	-	4,885,776	-	142,688	-	2,163,710	4,661,131	-
otal Institutional Support		59,407,852	3,481,584	18,073,918	4,262,500	310,077		11,429,106	21,850,667	-

			Faculty &		Staff Hourly	Other	Graduate		Operating, Eq &	
	Dept	Total Expenditures	Admin Salaries	Staff Salaries	Wages	Wages/Compens	Student	Benefits	Libr Acquisition Car	rry Forwar
perations & Plant Maintenance										
Physical Plant										
Physical Plant Dept	11700	869,786	-	-	-	-	-	-	869,786	
PPDC-Automotive	11702	135,082	-	-	70,995	420	-	31,380	32,287	
PPDC-Director	11701	-	138,082	776,918	-	3,535	-	404,430	(1,322,965)	
PPDC-Grounds	11704	1,969,543	-	79,372	438,114	1,260	-	228,728	1,222,069	
PPDC-Life Safety Systems	11706	475,320	-	18,171	153,906	420	-	76,058	226,765	
PPDC-Materials Management	11707	219,274	-	30,519	84,698	420	-	50,926	52,711	
PPDC-Recycling & Solid Waste	11709	386,433	-	21,896	78,683	420	-	44,456		
PPDC-Service Ops Support	11710	60,638	-	42,051	-	-	-	18,587	-	
PPDC-Training & Compliance	11711	615,311	-	246,484	81,089	1,260	-	144,787	141,691	
PPDZ-Campus Projects Zone	11751	917,040	-	27,256	207,908	420	-	103,943	,	
PPDZ-Davis Zone	11752	1,308,565	-	57,048	560,425	420	-	272,923	,	
PPDZ-Medical Complex Zone	11753	1,915,826	-	113,214	744,990	1,680	-	379,327	676,615	
PPDZ-South Campus Zone	11754	1,305,291	-	32,448	550,150	1,260	-	257,508	,	
PPDZ-Trinity Zone	11755	1,045,599	-	93,179	390,854	420	_	213,942	,	
PPDZ-Utilities Zone	11756	3,286,500	-	363,378	1,100,013	1,142	_	646,819	,	
University Facilities Renewal	00015	2,769,399	_	-	-	-	_	-	2,769,399	
University Deferred Maintenance	00012	4,740,070	_	-	_	_	_	_	4,740,070	
University Real Estate Mgmt	00007	1,393,030	_	_	_	_	_	_	1,393,030	
University Utilities	00019	11,522,974	_	_	_	_	_	_	11,522,974	
Total		34,935,681	138,082	1,901,934	4,461,825	13,077	-	2,873,814	, ,	-
otal Operations & Plant Maintenance		34,935,681	138,082	1,901,934	4,461,825	13,077	-	2,873,814	25,546,949	-
ebt Service, Transfers, & Central Funds										
General Institutional Support										
General Fund Support of Debt Service	00004	20,600,000	-	-	-	-	-	-	20,600,000	
Contingency	00001	4,995,136	1,391,567	-	-	-	-	615,073	, ,	
Administrative Commitments	00001	331,116	-	-	17,188	-	-	7,597	306,331	
Administrative Transitions	00001	918,342	636,853	-	-	-	-	281,489	,	
Total		26,844,594	2,028,420		17,188		_	904,159		

			Faculty &		Staff Hourly	Other	Graduate		Operating, Eq &	
	Dept	Total Expenditures	Admin Salaries	Staff Salaries	Wages	Wages/Compens	Student	Benefits	Libr Acquisition	Carry Forwar
Benefits Offsets										
Benefit Activities Allocation	00001	(852,438)	-	(528,709)	-	-	-	(233,689)	(90,040)	-
Sabbatical Leave Allocation	00001	(4,632,000)	(3,212,205)	-	-	-	-	(1,419,795)	-	
Total	-	(5,484,438)	(3,212,205)	(528,709)	-	-	-	(1,653,484)	(90,040)	-
Benefit Rate										
Sabbatical Leave	00001	4,632,000	3,212,205	-	-	-	-	1,419,795	-	-
Benefits Administration	00001	655,545	-	279,494	-	-	-	123,536	252,515	-
Childcare	00001	271,000	-	-	-	-	-	-	271,000	-
Educators Legal Liability Insurance	00001	418,000	-	-	-	-	-	-	418,000	-
Employee Tuition Remission	00001	2,153,000	-	-	-	-	-	2,153,000	-	-
Federal Employment	00001	4,000	-	-	-	-	-	4,000	-	
Group Disability Insurance	00001	1,246,000	-	-	-	-	-	1,246,000	-	
Group Life Insurance Net	00001	147,000	-	-	-	-	-	147,000	-	
Health Care Plan	00001	48,977,240	-	-	-	-	-	48,977,240	-	
Health Insurance Grad Benefit	00001	1,301,000	-	-	-	-	-	1,301,000	-	-
Learning Services	00001	366,455	-	240,200	-	-	-	106,168	20,087	-
Outsourced Wellness Costs	00001	111,000	-	-	-	-	-	-	111,000	-
Retirement Costs	00001	21,037,000	-	-	-	-	-	21,037,000	-	-
Sick Leave Disability	00001	795,000	-	-	-	551,318	-	243,682	-	-
Social Security	00001	18,301,000	-	-	-	-	-	18,301,000	-	-
Unemployment Compensation	00001	427,000	-	-	-	-	-	427,000	-	
Workers Compensation	00001	1,900,000	-	-	-	-	-	-	1,900,000	-
Workers Compensation Admin	00001	13,000	-	9,015	-	-	-	3,985	-	-
Benefits Generated	00001	(102,755,240)	(3,212,205)	(528,709)	-	(551,318)	-	(95,490,407)	(2,972,601)	-
Total	-	-	•	•	-	-	-	•	-	-
al Debt Service, Transfers, & Central Funds	Ī	21,360,156	(1,183,785)	(528,709)	17,188	•	-	(749,325)	23,804,787	-
al General Fund Base Expenditures	;	363,346,125	89,252,662	64.128.630	8,973,313	1,852,640	6,193,791	71,567,544	122,383,746	(1.006.20)

*The difference between \$363,346,000 and the Board Approved budget of \$363,708,000 is due to unit-level scholarships awarded by the individual Colleges/Schools. These scholarships were included in operating expenses within the budget approved by the Board but are shown as a contra-revenue account in the Budget Book. As a result both General Fund Revenues and Expenses appear lower in the Budget Book.

Income/Expense Activities

Pages 23 - 29

Income/Expense Activities by	Direct	General Fund	TOTAL	Faculty & Admin	Staff	Staff Hourly	Other Wages &	Grad		Oper Equipment/Library	General Fund Support	Total
Functional Area:	Revenue	Support	REVENUES	Salaries	Salaries	Wages	Comp	Student	Benefits	Acquisitions	Costs	Expenditures
<u>Colleges, Schools & Programs</u> College of Agr & Life Sciences												
CDAE Copier	8,726	0	8,726	0	0	0	0	0	0	8,390	336	8,726
Ctr for Rural Study	366,153	0	366,153	7,500	129,141	0	28,000	11,750	63,958	64,779	61,025	366,153
Financial Training	0	0	0	0	0	0	0	0	0) 0	0	0
Nutrition Copier	14,049	0	14,049	0	3,735	0	0	0	1,651	6,189	2,474	14,049
Nutrition Publication	672	0	672	0	0	0	0	0	0	672	0	672
College of Agr & Life Sciences	389,600	0	389,600	7,500	132,876	0	28,000	11,750	65,609	80,030	63,835	389,600
College of Arts & Sciences												
Art Lab Fees	174,184	0	174,184	0	0	0	8,800	0	915	164,469	0	174,184
Biology Facility	439,249	0	439,249	0	33,693	0	0	0	14,892	380,249	10,415	439,249
CAP Curation	4,000	0	4,000	0	1,600	0	0	0	707	1,693	0	4,000
Chemistry Instrumentation	57,662	0	57,662	0	15,434	0	0	0	6,822	27,700	7,706	57,662
Chemistry Supplies & Serv	57,345	0	57,345	0	4,002	0	0	0	1,769	48,938	2,636	57,345
Consulting Archeology Serv	530,894	0	530,894	45,006	150,362	13,487	29,541	0	104,733	37,428	150,337	530,894
Cosmogenic Isotope Smpl	46,557	0	46,557	6,540	0	0	0	0	2,891	29,629	7,497	46,557
CRS State Data Center	96,672	0	96,672	0	41,250	0	3,500	0	18,560	17,250	16,112	96,672
Geology Youth Camps	13,097	0	13,097	0	0	0	7,322	0	761	2,831	2,183	13,097
Music Private Lessons	254,350	0	254,350	79,433	0	0	123,069	0	47,908	3,940	0	254,350
Noble Gas Geo Facility	133,688	0	133,688	3,157	46,121	0	3,000	0	22,092	43,096	16,222	133,688
Theatre	9,380	0	9,380	0	0	0	0	0	0	9,380	0	9,380
College of Arts & Sciences	1,817,078	0	1,817,078	134,136	292,462	13,487	175,232	0	222,050	766,603	213,108	1,817,078
College of Engineering & Math												
CEMS Copier	5,951	0	5,951	0	0	0	0	0	0	5,722	229	5,951
CEMS Testing & Comp Ext	8,195	0	8,195	0	3,750	0	0	0	1,658		1,366	8,195
Engineering Testing & Comp	39,636	0	39,636	0	15,000	0	0	0	6,630		6,606	39,636
High Temp Test Aero App	39,778	0	39,778	14,556	0	0	0	3,120	6,808		6,630	39,778
LIDAR Site Surveys & Data	9,623	0	9,623	1,125	0	0	485	0	497	6,250	1,266	9,623
Transport Res Ctr Outreach	12,384	0	12,384	0	5,499	0	800	0	2,514	1,507	2,064	12,384
TRC Gen Outreach & An Svcs	31,548	0	31,548	0	9,198	0	0	0	4,066	13,026	5,258	31,548
FIRST RoboticsCompetitn	7,500	0	7,500	0	0	0	0	0	0	6,250	1,250	7,500
CEMS Outreach	3,600	0	3,600	0	0	0	0	0	0	3,000	600	3,600
College of Eng & Math Sci	158,215	0	158,215	15,681	33,447	0	1,285	3,120	22,173	57,240	25,269	158,215

		General		Faculty &						Oper	General Fund	
Income/Expense Activities by	Direct	Fund	TOTAL	Admin	Staff	•	Other Wages &	Grad	D	Equipment/Library	Support	Total
Functional Area: College of Education & Social Sycs	Revenue	Support	REVENUES	Salaries	Salaries	Wages	Comp	Student	Benefits	Acquisitions	Costs	Expenditures
Asian Studies-China Summer	55,600	0	55,600	0	0	() 0	0	(53,462	2,138	55,600
CDCI Conf Admin Account	4.000	0	4,000	0	0	(0	(,	2,138	4,000
CDCI Conf BSI	101,260	0	101,260	0	0	(, 0	0	(16,877	· · ·
CDCI Conf General	8,760	0	8,760	0	0	(0	(1,460	,
CDCI Conf One Time	1.800	0	1,800	0	0	(, 0	0	(· · · · · · · · · · · · · · · · · · ·	300	1,800
CDCI Conf TPSID	202,916	0	202,916	69,463	11,016	(,	0	35,572	,	33,818	,
CDCI Copier	10,000	0	10,000	0,105	0	(,	0	(739	-
CDCI Outreach Evolve Plus	24,000	0	24,000	13,154	0	(0	5.814		4.000	· · · · ·
CDCI Outreach ISB Referral	141,677	0	141,677	3,792	0	(0	1,676	,	23,614	,
Child Care Ctr Staff Dev	3,026	0	3,026	0	0	(0	1,070		25,014	-
Childcare Center	855,625	270,300	1,125,925	0	616,751	(0	273,894	· · · · · · · · · · · · · · · · · · ·	43,305	,
VT Reads Inst Bridging	50,000	0	50,000	0	010,751	(<i>,</i>	0	213,0)		8,333	
VT Reads Inst Summer Inst	20,000	0	20,000	0	0	() 0	0	(3,333	,
Workshops on Adv Org Chng	25,300	0	25,300	0	0	14,412	2 0	0	6,370	· · · · · · · · · · · · · · · · · · ·	4,217	· · · · ·
College of Education & Social Svcs	1,503,964	270,300	1,774,264	86,409	627,767	14,412		0	323,320		142,917	
5		/			/				/		/	
College of Nursing And Health Sciences												
CNHS Student Liability Insurance	10,218	0	10,218	0	0	() 0	0	(,	0	10,210
Communication Services	369,000	0	369,000	23,093	92,006	() 14,200	0	52,351		8,706	369,000
Rural ER Medical Services	222,202	0	222,202	82,265	0	(0	38,622		37,034	,
College of Nursing and Hlth Sci	601,420	0	601,420	105,358	92,006	() 40,700	0	90,973	3 226,643	45,740	601,420
Larner College of Medicine												
Biometry Facility	363,224	0	363,224	92,285	150,715	(500	0	107,458	-250	12,516	363,224
COBRE	50,413	0	50,413	0	0	(0	(25,497	-
Continuing Med Education	1,224,231	0	1,224,231	0	276,163	(5,200	0	122,605		0	1,224,231
Flow Cytometry Facility	178,844	0	178,844	6,804	64,983	(<i>,</i>	0	31,729		18,758	
Med Cell Imaging	730,464	0	730,464	121,629	196,421	() 0	0	140,578		154,461	
MRI Ctr for Biomed Imaging	681,104	0	681,104	0	183,160	(10,820	0	82,082		0	681,104
MSBR	31,495	0	31,495	9,529	10,856	C	,	0	9,010		666	
Pathology Assay Lab	1,304,142	0	1,304,142	48,417	213,058	() 0	0	112,883	695,719	234,066	,
Vermont Cancer Ctr DNA Facility	169,424	0	169,424	0	68,096	() 0	0	30,098		51,519	, ,
Vermont Cancer Ctr MPS Facility	159,373	0	159,373	0	66,777	() 0	0	29,515		17,413	
Larner College of Medicine	4,892,714	0	4,892,714	278,664	1,230,229	() 16,520	0	665,958	3 2,186,447	514,896	4,892,714

		General		Faculty &						Oper	General Fund	
Income/Expense Activities by	Direct	Fund	TOTAL	Admin	Staff	-	Other Wages &	Grad		Equipment/Library	Support	Total
Functional Area:	Revenue	Support	REVENUES	Salaries	Salaries	Wages	Comp	Student	Benefits	Acquisitions	Costs	Expenditures
Rubenstein Sch of Env & Natl Res C-Hawk	10,371	487	10,858	0	6,332	C) 0	0	2,799	1,309	418	10,858
C-Hawk Melosira	76,779	7,629	84,408	0	6,332 34,826	C		0	2,799	· · · · · · · · · · · · · · · · · · ·	418 3,246	10,858 84,408
RSENR Copier	23,389	7,029	23,389	0	54,820 0	(,	0	10,855		5,240 900	23,389
RSENR Copier RSENR Ecosystem Monitoring	· · · ·	0	16,829	0	4,709	(0	2,322	· · · · · · · · · · · · · · · · · · ·	900 2.804	25,389 16,829
RSENR Vehicle	16,829 27,816	0	27,816	0	4,709	(· · · · ·	0	2,322	· · · · · ·	2,804	27,816
	27,810	0	20,135	0	0	(, 0	0		328	3.356	· · · · ·
Service Learning	20,133	0	20,133	0	23,589	C	-,	11,000 0	1,611 10,676		3,330 49,224	20,135
Spatial Analysis Lab Rubenstein Sch of Env & Natl Res	384,058	8,116	392,174	0	<u> </u>	(,	11,000	34,261	115,650	49,224 59,948	208,739 392,174
Rubenstein Sch of Env & Nau Res	304,030	0,110	372,174		09,430		50,255	11,000	34,201	107,230	37,740	392,174
Grossman School of Business												
BSAD FECC	3,103	0	3,103	0	0	C) 0	0	0	2,586	517	3,103
BSAD Software Course Support	152,863	0	152,863	0	45,471	C) 0	0	20,098	81,415	5,879	152,863
BSAD Technical Services	164,250	0	164,250	0	26,067	C) 0	0	11,522	120,344	6,317	164,250
Grossman School of Business	320,216	0	320,216	0	71,538	0) 0	0	31,620	204,345	12,713	320,216
Colleges, Schools, Programs	10,067,265	278,416	10,345,681	627,748	2,549,781	27,899	344,113	25,870	1,455,970	4,235,874	1,078,426	10,345,681
<u>UVM Extension System</u> UVM Extension System												
Diagnostic Clinic	500	0	500	0	0	C	0 0	0	0	417	83	500
Ext- goCrop Application	52,499	0	52,499	1,350	983	C	0 0	0	1,031	40,385	8,750	52,499
Ext Postage & Photocopy	51,956	0	51,956	0	820	C	0 0	0	362	48,775	1,999	51,956
Ext-COPE	97,487	0	97,487	0	10,457	C	40,000	0	8,782	22,000	16,248	97,487
Ext-Fleet 1	6,904	0	6,904	0	0	C) 0	0	0	6,904	0	6,904
Ext-Fleet 6	6,011	0	6,011	0	0	C) 0	0	0	6,011	0	6,011
Ext-Fleet 7	9,011	0	9,011	0	0	C) 0	0	0	9,011	0	9,011
Ext-Gen Sem and Workshops	192,500	0	192,500	8,772	12,138	C) 0	0	9,242	130,265	32,083	192,500
Ext-Grains Testing Lab	28,172	0	28,172	0	890	C	5,000	0	913	16,674	4,695	28,172
Ext-Media and Publications	2,600	0	2,600	0	0	C) 0	0	0	2,167	433	2,600
Ext-Sustainable Tran Cert Prog	153,506	0	153,506	0	53,187	C	19,000	0	25,485	30,250	25,584	153,506
Ext-Tax Education Workshop	149,389	0	149,389	0	9,078	C) 0	0	4,012	111,400	24,899	149,389
Ext-Innovation in Agr Equip	18,000	0	18,000	0	636	C) 0	0	280	14,084	3,000	18,000
Forage Analysis Lab	12,780	0	12,780	0	445	C) 0	0	197	10,525	1,613	12,780
Pest Application Training	3,000	0	3,000	0	0	C) 0	0	0	2,500	500	3,000
Master Gardner	72,200	0	72,200	0	28,540	C	5,400	0	13,177	13,050	12,033	72,200
UVM Extension System	856,515	0	856,515	10,122	117,174	0	69,400	0	63,481	464,418	131,920	856,515

Income/Expense Activities by Functional Area:	Direct	General Fund	TOTAL REVENUES	Faculty & Admin Salaries	Staff Salaries	•	Other Wages &	Grad Student	Derection	Oper Equipment/Library	General Fund Support Costs	Total
Related AG Services	Revenue	Support	REVENUES	Salaries	Salaries	Wages	Comp	Student	Benefits	Acquisitions	Costs	Expenditures
Related AG Services												
Agroecology Consulting	23,500	0	23,500	2,000	6.819	(0	0	3,898	6.866	3,917	23,500
Animal Science Course Fee	4,700	0	4,700	2,000	0,019	(0	0	5,090		0	4,700
Animal Science Field Trips	3,000	0	3,000	0	ů 0	(0	0	0	,	0	3,000
Apple Research Publication	550	0	550	0	0	(0	0	0	458	92	· · · ·
Apple Research Workshop	6,060	0	6,060	0	0	(0	0	0	5,050	1,010	
CALS Testing Services	134,000	0	134.000	0	29,452	(0	0	13,018		5,154	· ·
Cream Herd	202,100	0	202,100	0	29,432	(0	0	15,018	202,100	5,154	202,100
	9,000	0	9.000	0	0	(0	0	0	9,000	0	-
Entomology Research Vehicle	- ,		- ,	0	0	C	0	0	0	- ,	0	9,000
Entomology Workshop	15,732	0	15,732	0	5,000	(0	0	2,210		2,622	· · · ·
Greenhouse	246,492	0	246,492	0	119,540	0	750	0	52,909	32,211	41,082	246,492
Horse Barn	50,457	0	50,457	0	0	0	0	0	0	50,457	0	50,457
Maple Research	112,100	0	112,100	5,400	43,441	0	0	0	21,588	37,359	4,312	112,100
Morgan Horse Farm	261,526	0	261,526	0	60,000	0	55,000	0	32,240	104,227	10,059	261,526
Morgan Horse Farm Gift Shop	30,000	0	30,000	0	0	(0	0	0	25,000	5,000	30,000
Plant Biology Vehicle	7,200	0	7,200	0	0	(0	0	0	6,912	288	7,200
PSS Copier	8,212	0	8,212	0	0	0	0	0	0	6,921	1,291	8,212
PSS Vehicle	10,939	0	10,939	0	0	0	0	0	0	10,520	419	10,939
UVM Miller & Hort Farm	453,082	0	453,082	17,749	162,265	0	2,600	0	79,762	173,280	17,426	453,082
Related AG Services	1,578,650	0	1,578,650	25,149	426,517	(0	205,625	770,337	92,672	1,578,650

		General		Faculty &						Oper	General Fund	
Income/Expense Activities by	Direct	Fund	TOTAL	Admin	Staff		Other Wages &	Grad		Equipment/Library	Support	Total
Functional Area:	Revenue	Support	REVENUES	Salaries	Salaries	Wages	Comp	Student	Benefits	Acquisitions	Costs	Expenditures
<u>Academic Support</u>												
Continuing & Distance Education	1,707,522	0	1,707,522	47,423	0	0	44.002	0	0.509	1,306,588	200.000	1 707 522
Continuing Ed - Operations		0	30,000	47,425	0	0	1,005	0	9,508		300,000	1,707,522
Continuing Ed - Technology	30,000	-	· · · ·	-			,	-	1,664	,	0	30,000
Distance Education	95,000	0	95,000 1,832,522	0 47.423	0	0		0	0		200.000	95,000
Continuing & Distance Education	1,832,522	0	1,832,522	47,423	0	0	60,003	0	11,172	1,413,924	300,000	1,832,522
Libraries & Media Services												
Bailey Howe Copier	56,160	0	56,160	0	0	0	0	0	0	54,000	2,160	56,160
Dana Health Research Assoc	29,316	0	29,316	9,642	0	0	2,400	0	4,447	7,941	4,886	29,316
Dana Printer & Copier	4,300	0	4,300	0	0	0	0	0	0	4,135	165	4,300
Libraries & Media Services	89,776	0	89,776	9,642	0	0	2,400	0	4,447	66,076	7,211	89,776
Instrument & Model/Tech Support	250.005	0	250.005	0	105 000			0	(2) 200	17.000	0.045	
Instrument Modeling Facility	259,085	0	259,085	0	135,200	0	- /	0	60,320	,	9,965	,
Office Equipment Services	116,504	0	116,504	0	74,565	0		0	32,958		4,481	116,504
Technical Services Prg	7,636,070	0	7,636,070	0	2,730,200	0	,	0	1,209,839		160,431	7,636,070
Instrum&Model/Tech Support	8,011,659	0	8,011,659	0	2,939,965	0	60,900	0	1,303,117	3,532,800	174,877	8,011,659
Other Research Support												
Animal Care Resource Center	1,112,920	392,259	1,505,179	46,886	63,095	0	6,250	0	49,404	1,002,706	336,838	1,505,179
Calibration Services	4,935	34	4,969	0	1,172	0	0	0	518	3,223	56	4,969
Film Badge Services	10,502	1,391	11,893	0	3,969	0	0	0	1,754	3,852	2,318	11,893
Radioactive Waste	28,924	19,232	48,156	0	8,866	0	0	0	3,919	3,484	31,887	48,156
Technology Commercialization	8,700	0	8,700	0	0	0	0	0	0	8,365	335	8,700
VACC Computing Services	49,658	49,658	99,316	0	67,792	0	0	0	29,964	0	1,560	99,316
VGN Microarray Core AGTC	70,127	0	70,127	0	22,500	0	0	0	9,945	37,682	0	70,127
Other Research Support	1,285,766	462,574	1,748,340	46,886	167,394	0	6,250	0	95,504	1,059,312	372,994	1,748,340
Other Academic Support												
Fleming Museum	32,500	0	32,500	0	0	0	5.000	0	520	25,730	1,250	32,500
Global Gateways	5,298,959	0	5,298,959	703,505	431,871	0	- /	0	502,559	· · · · · · · · · · · · · · · · · · ·	1,230	5,298,959
Lane Series	246.396	0	246,396	0	7,125	0	20,207	0	3,254		9,477	246,396
PreMasters Program	618,204	0	618,204	64,827	51,640	0	,	37,211	55,944	· · · · · · · · · · · · · · · · · · ·	118,000	618,204
Other Academic Support	6,196,059	0	6,196,059	768,332	490.636	0	-	37,211	562,277	,	2,113,227	6,196,059
Academic Support	17,415,782	462,574	17,878,356	872,283	3,597,995	0	/	37,211	1,976,517	/ /	2,968,309	17,878,356

Income/Expense Activities by Functional Area:	Direct Revenue	General Fund Support	TOTAL REVENUES	Faculty & Admin Salaries	Staff Salaries	Staff Hourly Wages	Other Wages & Comp	Grad Student	Benefits	Oper Equipment/Library Acquisitions	General Fund Support Costs	Total Expenditures
Student Services		~~FF		2000-00			F		Denenito	1		
Athletics												
Adventure Day Camp	80,000	0	80,000	0	0	(46,000	0	4,082	16,585	13,333	80,000
Locker Rentals	8,000	0	8,000	0	0	() 0	0	(7,692	308	8,000
Athletic Vans	12,000	0	12,000	0	0	() 0	0	0) 11,538	462	12,000
Ice Rink Rental	85,000	0	85,000	0	0	() 0	0	(26,812	58,188	85,000
Athletics	185,000	0	185,000	0	0	() 46,000	0	4,082	62,627	72,291	185,000
Ctr For Health & Wellbeing	8,396,617	0	8,396,617	93,765	4,821,594	(62,460	16,050	2,179,506	1,094,543	128,699	8,396,617
Davis Student Center	8,059,273	0	8,059,273	0	868,755	(563,129	64,200	404,010	5,866,847	292,332	8,059,273
Residential Life												
Debt Support	0	0	0	0	0	() 0	0	0	11,695,559	0	11,695,559
Dining Contract	21,197,400	0	21,197,400	0	0	() 0	0	0	21,214,400	0	21,214,400
Residential Life	41,280,947	0	41,280,947	303,546	3,121,491	3,795,193	3 222,540	354,221	3,252,761	16,712,160	1,806,476	29,568,388
Residential Life	62,478,347	0	62,478,347	303,546	3,121,491	3,795,193	3 222,540	354,221	3,252,761	49,622,119	1,806,476	62,478,347
Student Life												
Exam Proctoring	2,875	0	2,875	0	1.531	() 0	0	677	552	115	2,875
Fraternity & Sorority Life	25,637	0	25,637	0	17.095	(0	7,556		986	25,637
Orientation	248.884	0	248,884	0	0	(2,800	4.199		9.573	,
Ropes Course	51,620	0	51,620	0	3,174	(- ,	0	4,307	,	1,985	51,620
Service TREK	30,600	0	30,600	0	0	(,	892	477		1,177	30,600
Wilderness TREK	149,350	0	149,350	0	5,099	() 46,570	0	5,825	86,112	5,744	,
Student Life	508,966	0	508,966	0	26,899	() 129,755	3,692	23,041	305,999	19,580	508,966
Other Student Services	82.220	0	82.220	_	24 (02	,		0	15 000	00.045	2 1 62	82.220
Career Services Grad Fair	82,220	0	82,220	0	34,683	(0	15,330		3,162	,
Dining Commissions	2,877,132	0	2,877,132	0	95,000	(0	41,990		30,250	2,877,132
University Licensing Other Student Services	50,000 3.009.352	0	50,000 3,009,352	0	26,438	(0	11,686	,	8,333 41,745	50,000
Other Student Services Student Services	3,009,352	0	3,009,352 82,637,555	397.311	156,121 8,994,860	3.795.193	, 0	438,163	<u>69,006</u> 5,932,406	, ,	41,745	/ /
Siudeni Services	02,037,555	U	02,037,555	397,311	0,774,000	3,793,193	, 1,023,884	430,103	5,952,400	59,094,015	2,301,123	02,037,335

Income/Expense Activities by Functional Area:	Direct Revenue	General Fund Support	TOTAL REVENUES	Faculty & Admin Salaries	Staff Salaries	Staff Hourly Wages	Other Wages & Comp	Grad Student	Benefits	Oper Equipment/Library Acquisitions	General Fund Support Costs	Total Expenditures
Institutional Support												
Institutional Support												
CATCard Service Center	757,787	0	757,787	0	356,554	0	13,500	0	158,222	161,511	68,000	757,787
Chemical Distribution	20,000	9,500	29,500	0	5,877	0	0	0	2,598	21,025	0	29,500
Conference & Event Svcs	4,086,437	0	4,086,437	0	716,640	129,016	132,135	0	383,325	2,591,521	133,800	4,086,437
Facilities Design & Constrctn	91,471	0	91,471	0	57,051	0	0	0	25,217	5,685	3,518	91,471
Mt Top Leases	52,841	0	52,841	0	0	0	0	0	0	4,198	48,643	52,841
Parking Services	2,560,991	0	2,560,991	0	271,262	500,852	26,450	0	343,678	1,320,249	98,500	2,560,991
Police Events	75,063	0	75,063	0	0	47,220	3,700	0	21,256	0	2,887	75,063
Print and Mail Center	800,000	0	800,000	0	268,571	0	0	0	118,708	352,447	60,274	800,000
Staff Council	27,100	0	27,100	0	0	0	0	0	0	27,100	0	27,100
Telecommunications	4,935,224	0	4,935,224	0	1,108,889	0	203,780	0	510,928	2,948,487	163,140	4,935,224
Transportation Services	1,677,736	0	1,677,736	0	164,787	454,895	58,640	0	278,589	656,297	64,528	1,677,736
Univ Communications-Photo Srv	12,000	0	12,000	0	0	0	0	0	0	12,000	0	12,000
University Hardware	55,000	0	55,000	0	0	0	0	0	0	55,000	0	55,000
University Store	9,885,000	0	9,885,000	0	1,153,056	0	92,615	0	517,814	8,003,515	118,000	9,885,000
Institutional Support	25,036,650	9,500	25,046,150	0	4,102,687	1,131,983	530,820	0	2,360,335	16,159,035	761,290	25,046,150
Operation & Maintenance of Plant										· · · · · · · · · · · · · · · · · · ·		
Surplus Disposal	0	20,800	20,800	0	0	0	0	0	0	20,000	800	20,800
Operation & Maintenance of Plant	0	20,800	20,800	0	0	0	0	0	0	20,000	800	20,800
TOTAL	137,592,417	771,290	138,363,707	1,932,613	19,789,014	4,955,075	2,192,395	501,244	11,994,334	89,604,492	7,394,540	138,363,707