




What is Flipgrid?

Flipgrid allows you to record directly from a laptop, tablet or smartphone, or you can upload your video recorded with other methods, like iMovie or Spark. You can use Flipgrid on any Android, Apple or computer device.

How do I Access Flipgrid?





- ⇒ It is highly recommended that you use Microsoft Edge or Google Chrome for the most positive experience with Flipgrid.
- ⇒ On mobile devices, download the FREE Flipgrid App for iOS and Android devices.
- ⇒ After you register to participate in the Create Your Own Invention Contest and/or the Rube Goldberg Challenge, you will be sent a **join code**. Type in www.flipgrid.com and then enter the join code you were sent. The contest will be private until voting begins.

How Do I Record My Video in Flipgrid?

1.  **Tap to record** - If prompted, allow Flipgrid to use your camera and microphone. Tap the record button on the bottom to start. Tap the arrow on the bottom right to advance.
2. **Review your video** - Tap the arrow in the bottom right to advance. 
3.  Use the selfie image to take a selfie. (You may need to use the arrow buttons to switch your camera view).
4. **Finalize your selfie**, add Your Name and Age (e.g., Jane D, age 11)
5. Click Submit video and then return to the grid.

Note: This grid is moderated, submissions will not be visible until reviewed.

How Do I Upload a Pre-Recorded Video to Flipgrid?

1.  **Tap to record** - Tap  next to the record button; it says “Options” under the three dots. Choose “upload clip.” Select your video on your computer or device and finish the steps to submit to Flipgrid.
2. **Review your video** - Tap the arrow in the bottom right to advance. 
3. Use the selfie image  spot to take a selfie. (You may need to use the arrow buttons to switch your camera view).
4. **Finalize your selfie**, add Your Name and Age (e.g., Jane D, age 11)
5. Click Submit video and then return to the grid.

Note: This grid is moderated, submissions will not be visible until reviewed.

Give a Response – Cheer On Other’s Inventions and Contraptions!

When voting opens we encourage everyone to watch other video submissions and give a response. Do you like the invention created? What do you like about it? What about the Rube Goldberg Contraptions? What did you like best? **Let’s support one another by cheering on each and every video submission!**

How do you do this? When you click on someone’s video and watch it, you have the option to **click “like”** and you can also **click on the “add a comment” button** and record a video comment.