Optimal Supply Networks III: Redistribution

Last updated: 2020/09/12, 14:01:53 EDT

Principles of Complex Systems, Vol. 1 | @pocsvox CSYS/MATH 300, Fall, 2020

Prof. Peter Sheridan Dodds | @peterdodds

Computational Story Lab | Vermont Complex Systems Center Vermont Advanced Computing Core | University of Vermont


























PoCS, Vol. 1 @pocsvox

Optimal Supply Networks III

Distributed Sources

Size-density l

A reasonable derivation

Public versus Priva





These slides are brought to you by:



PoCS, Vol. 1 @pocsvox

Optimal Supply Networks III

Distribute Sources

Size-density law
Cartograms
A reasonable derivation

A reasonable derivation Global redistribution Public versus Private







These slides are also brought to you by:

Special Guest Executive Producer



☑ On Instagram at pratchett_the_cat

PoCS, Vol. 1 @pocsvox

Optimal Supply Networks III

Distributed
Sources
Size-density law
Cartograms
A reasonable derivation
Global redistribution

References





9 a @ 3 of 48

Outline

Distributed Sources

Size-density law
Cartograms
A reasonable derivation
Global redistribution
Public versus Private

References

PoCS, Vol. 1 @pocsvox

Optimal Supply Networks III

Distributed Sources

Size-density law Cartograms A reasonable derivation Global redistribution







Many sources, many sinks

How do we distribute sources?

- Focus on 2-d (results generalize to higher dimensions).
- Sources = hospitals, post offices, pubs, ...
- Key problem: How do we cope with uneven population densities?
- Obvious: if density is uniform then sources are best distributed uniformly.
- Which lattice is optimal? The hexagonal lattice
- Q2: Given population density is uneven, what do we do?
- We'll follow work by Stephan (1977, 1984) [4, 5], Gastner and Newman (2006) [2], Um *et al.* (2009) [6], and work cited by them.

PoCS, Vol. 1 @pocsvox

Optimal Supply Networks III


Distributed Sources

Cartograms A reasonable derivatio Global redistribution











PoCS, Vol. 1 @pocsvox

Optimal Supply Networks III

Distributed Sources

Size-density law

Cartograms
A reasonable derivation

Global redistribution
Public versus Private







PoCS, Vol. 1 @pocsvox

Optimal Supply Networks III

Distributed Sources

A reasonable derivation

References

Solidifying the basic problem

- Given a region with some population distribution ρ , most likely uneven.
- Given resources to build and maintain N facilities.
- \bigcirc O: How do we locate these N facilities so as to minimize the average distance between an individual's residence and the nearest facility?



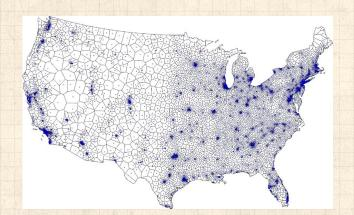






"Optimal design of spatial distribution networks" (2"

Gastner and Newman, Phys. Rev. E, **74**, 016117, 2006. [2]





Approximately optimal location of 5000 facilities.



Based on 2000 Census data.

PoCS, Vol. 1 @pocsvox

Optimal Supply Networks III

Distributed Sources

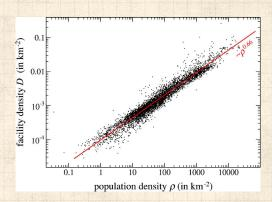
Size-density Cartograms

A reasonable derivati Global redistribution









PoCS, Vol. 1 @pocsvox

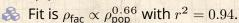
Optimal Supply Networks III

Distributed Sources

Cartograms
A reasonable derivation

References

 $lap{Optimal facility density $
ho_{
m fac}$ vs. population density $
ho_{
m pop}$.}$



🙈 Looking good for a 2/3 power ...





20 9 of 48

Size-density law:



 $ho_{
m fac} \propto
ho_{
m pop}^{2/3}$

- & Why?
- Again: Different story to branching networks where there was either one source or one sink.
- Now sources & sinks are distributed throughout region.



Optimal Supply Networks III

Distributed Sources

Size-density law

A reasonable derivation Global redistribution Public versus Private









"Territorial Division: The Least-Time Constraint Behind the Formation of Subnational Boundaries"

G. Edward Stephan, Science, **196**, 523–524, 1977. [4]

We first examine Stephan's treatment (1977) [4, 5]

Zipf-like approach: invokes principle of minimal effort.

Also known as the Homer Simpson principle.

PoCS, Vol. 1 @pocsvox

Optimal Supply Networks III

Distributed Sources

Size-density law

A reasonable derivatio Global redistribution Public versus Private





Consider a region of area A and population P with a single functional center that everyone needs to access every day.

Build up a general cost function based on time expended to access and maintain center.

Write average travel distance to center as \bar{d} and assume average speed of travel is \bar{v} .

Assume isometry: average travel distance \bar{d} will be on the length scale of the region which is $\sim A^{1/2}$

Average time expended per person in accessing facility is therefore

$$\bar{d}/\bar{v} = cA^{1/2}/\bar{v}$$

where c is an unimportant shape factor.

PoCS, Vol. 1 @pocsvox

Optimal Supply Networks III

Distributed Sources

Size-density law

A reasonable derivation Global redistribution Public versus Private







PoCS, Vol. 1 @pocsvox Optimal Supply Networks III

Next assume facility requires regular maintenance (person-hours per day).

Distributed Sources

& Call this quantity τ .

Size-density law Cartograms

All f burden of mainenance is shared then average cost per person is τ/P where P = population.

A reasonable derivation Global redistribution Public versus Private

 \Re Replace P by $\rho_{\mathsf{pop}}A$ where ρ_{pop} is density.

References

Important assumption: uniform density.

Total average time cost per person:

$$T = \bar{d}/\bar{v} + \tau/(\rho_{\sf pop}A) = cA^{1/2}/\bar{v} + \tau/(\rho_{\sf pop}A).$$



 $\red {\mathbb R}$ Now Minimize with respect to $A \dots$



Differentiating ...

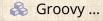
$$\begin{split} \frac{\partial T}{\partial A} &= \frac{\partial}{\partial A} \left(c A^{1/2}/\bar{v} + \tau/(\rho_{\mathsf{pop}} A) \right) \\ &= \frac{c}{2\bar{v} A^{1/2}} - \frac{\tau}{\rho_{\mathsf{pop}} A^2} = 0 \end{split}$$

Rearrange:

$$A = \left(rac{2ar{v} au}{c
ho_{\mathsf{pop}}}
ight)^{2/3} \propto
ho_{\mathsf{pop}}^{-2/3}$$

 \clubsuit # facilities per unit area ρ_{fac} :

$$ho_{
m fac} \propto A^{-1} \propto
ho_{
m pop}^{2/3}$$



PoCS, Vol. 1 @pocsvox

Optimal Supply Networks III

Sources

Size-density law

A reasonable derivation

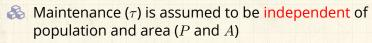




PoCS, Vol. 1 @pocsvox

Optimal Supply Networks III

An issue:



- The Readme is well worth reading (1995).

Sources Size-density law Cartograms

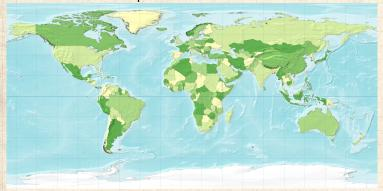
A reasonable derivation Global redistribution Public versus Private







Standard world map:



PoCS, Vol. 1 @pocsvox

Optimal Supply Networks III

Sources

Size-density law

Cartograms

A reasonable derivation Global redistribution Public versus Private







Cartogram of countries 'rescaled' by population:





PoCS, Vol. 1 @pocsvox

Optimal Supply Networks III

Distributed Sources

Size-density law Cartograms

A reasonable derivation Global redistribution Public versus Private







Diffusion-based cartograms:

- ldea of cartograms is to distort areas to more accurately represent some local density $\rho_{\rm pop}$ (e.g. population).
- Many methods put forward—typically involve some kind of physical analogy to spreading or repulsion.
- Algorithm due to Gastner and Newman (2004) [1] is based on standard diffusion:

$$\nabla^2 \rho_{\mathsf{pop}} - \frac{\partial \rho_{\mathsf{pop}}}{\partial t} = 0.$$

- Allow density to diffuse and trace the movement of individual elements and boundaries.
- $\ref{Diffusion}$ Diffusion is constrained by boundary condition of surrounding area having density $\bar{
 ho}_{pop}$.

PoCS, Vol. 1 @pocsvox

Optimal Supply Networks III

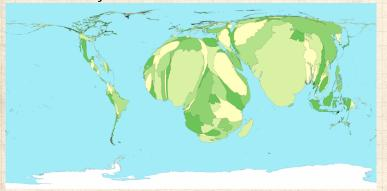
Sources
Size-density law
Cartograms
A reasonable derivation







Child mortality:



PoCS, Vol. 1 @pocsvox

Optimal Supply Networks III

Sources

Size-density law Cartograms

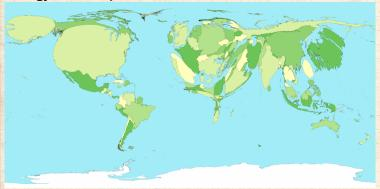
A reasonable derivation Global redistribution Public versus Private







Energy consumption:



PoCS, Vol. 1 @pocsvox

Optimal Supply Networks III

Sources

Size-density law Cartograms

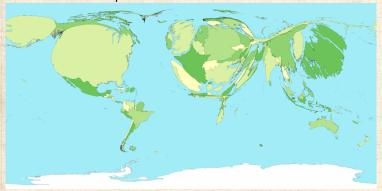
A reasonable derivation Global redistribution Public versus Private







Gross domestic product:



PoCS, Vol. 1 @pocsvox

Optimal Supply Networks III

Sources

Size-density law Cartograms

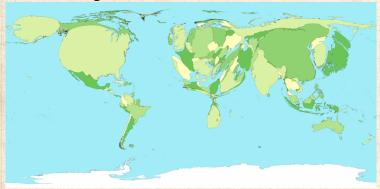
A reasonable derivation Global redistribution Public versus Private







Greenhouse gas emissions:



PoCS, Vol. 1 @pocsvox

Optimal Supply Networks III

Distributed Sources

Size-density law

Cartograms
A reasonable derivation
Global redistribution

Public versus Private
References







Spending on healthcare:



PoCS, Vol. 1 @pocsvox

Optimal Supply Networks III

Sources

Size-density law Cartograms

A reasonable derivation Global redistribution Public versus Private

References

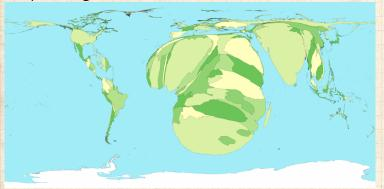






9 a € 25 of 48

People living with HIV:



PoCS, Vol. 1 @pocsvox

Optimal Supply Networks III

Sources

Size-density law Cartograms

A reasonable derivation Global redistribution Public versus Private

References







9 9 € 26 of 48

A larger collection can be found at worldmapper.org ♂.

W RLDMAPPER The world as you've never seen it before

PoCS, Vol. 1 @pocsvox

Optimal Supply Networks III

Sources Size-density law Cartograms

A reasonable derivation Global redistribution Public versus Private



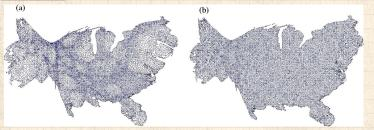


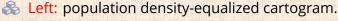


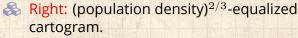


"Optimal design of spatial distribution networks"

Gastner and Newman, Phys. Rev. E, **74**, 016117, 2006. [2]







& Facility density is uniform for $ho_{pop}^{2/3}$ cartogram.

PoCS, Vol. 1 @pocsvox

Optimal Supply Networks III

Distributed Sources

Size-density la Cartograms

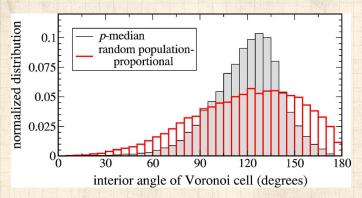
A reasonable derivation

References





9 q № 28 of 48



From Gastner and Newman (2006) [2]

Cartogram's Voronoi cells are somewhat hexagonal. PoCS, Vol. 1 @pocsvox

Optimal Supply Networks III

Distribute Sources

Size-density law Cartograms

A reasonable derivation Global redistribution Public versus Private







Deriving the optimal source distribution:

- Basic idea: Minimize the average distance from a random individual to the nearest facility. [2]
- Assume given a fixed population density ρ_{pop} defined on a spatial region $\Omega.$
- Formally, we want to find the locations of n sources $\{\vec{x}_1,\dots,\vec{x}_n\}$ that minimizes the cost function

$$F(\{\vec{x}_1,\dots,\vec{x}_n\}) = \int_{\Omega} \frac{\rho_{\mathsf{pop}}(\vec{x}) \min_i ||\vec{x} - \vec{x}_i|| \mathrm{d}\vec{x} \,.$$

- Also known as the p-median problem.
- Not easy ...in fact this one is an NP-hard problem. [2]
- Approximate solution originally due to Gusein-Zade [3].

PoCS, Vol. 1 @pocsvox Optimal Supply Networks III

Distributed
Sources
Size-density law
Cartograms
A reasonable derivation
Global redistribution
Public versus Private







Approximations:

- & For a given set of source placements $\{\vec{x}_1, ..., \vec{x}_n\}$, the region Ω is divided up into Voronoi cells \vec{C} , one per source.
- Define $A(\vec{x})$ as the area of the Voronoi cell containing \vec{x} .
- As per Stephan's calculation, estimate typical distance from \vec{x} to the nearest source (say i) as

$$c_i A(\vec{x})^{1/2}$$

where c_i is a shape factor for the ith Voronoi cell.

 $\begin{cases} \& \end{cases}$ Approximate c_i as a constant c.

PoCS, Vol. 1 @pocsvox Optimal Supply Networks III

Sources
Size-density law
Cartograms
A reasonable derivation
Global redistribution





Carrying on:

The cost function is now

$$F = c \int_{\Omega} \rho_{\rm pop}(\vec{x}) A(\vec{x})^{1/2} \mathrm{d}\vec{x} \,. \label{eq:F_pop}$$

- We also have that the constraint that Voronoi cells divide up the overall area of Ω : $\sum_{i=1}^{n} A(\vec{x}_i) = A_{\Omega}$.
- Sneakily turn this into an integral constraint:

$$\int_{\Omega} \frac{\mathrm{d}\vec{x}}{A(\vec{x})} = n.$$

- & So ...integral over each of the n cells equals 1.

PoCS, Vol. 1 @pocsvox

Optimal Supply Networks III

> Oistributed Ources Size-density law

A reasonable derivation
Global redistribution
Public versus Private





Now a Lagrange multiplier story:

 \S By varying $\{\vec{x}_1, \dots, \vec{x}_n\}$, minimize

PoCS, Vol. 1 @pocsvox **Optimal Supply** Networks III

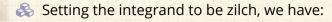
$$G(A) = c \int_{\Omega} \rho_{\mathsf{pop}}(\vec{x}) A(\vec{x})^{1/2} \mathrm{d}\vec{x} - \lambda \left(n - \int_{\Omega} \left[A(\vec{x}) \right]^{-1} \mathrm{d}\vec{x} \right) \underset{\text{Size-density law}}{\operatorname{Distributed}} \int_{\mathsf{Size-density law}} \mathrm{d}\vec{x} = 0$$

A reasonable derivation

I Can Haz Calculus of Variations ??

- & Compute $\delta G/\delta A$, the functional derivative \Box of the functional G(A).
- This gives

$$\int_{\Omega} \left[\frac{c}{2} \rho_{\mathsf{pop}}(\vec{x}) A(\vec{x})^{-1/2} - \lambda \left[A(\vec{x}) \right]^{-2} \right] \mathrm{d}\vec{x} \, = 0.$$



$$\rho_{\mathsf{pop}}(\vec{x}) = 2\lambda c^{-1} A(\vec{x})^{-3/2}.$$





Now a Lagrange multiplier story:

Rearranging, we have

$$A(\vec{x}) = (2\lambda c^{-1})^{2/3} \rho_{\mathsf{pop}}^{-2/3}.$$

- $\ref{eq:final_point}$ Finally, we indentify $1/A(\vec{x})$ as $ho_{\mathrm{fac}}(\vec{x})$, an approximation of the local source density.
- $\red{\$}$ Substituting $ho_{\mathsf{fac}} = 1/A$, we have

$$ho_{
m fac}(ec{x}) = \left(rac{c}{2\lambda}
ho_{
m pop}
ight)^{2/3}.$$

& Normalizing (or solving for λ):

$$\rho_{\rm fac}(\vec{x}) = n \frac{[\rho_{\rm pop}(\vec{x})]^{2/3}}{\int_{\Omega} [\rho_{\rm pop}(\vec{x})]^{2/3} {\rm d}\vec{x}} \propto [\rho_{\rm pop}(\vec{x})]^{2/3}.$$

PoCS, Vol. 1 @pocsvox

Optimal Supply Networks III

> Oistributed Ources Size-density law

A reasonable derivation
Global redistribution







Global redistribution networks

One more thing:

How do we supply these facilities?

How do we best redistribute mail? People?

How do we get beer to the pubs?

Gastner and Newman model: cost is a function of basic maintenance and travel time:

$$C_{\mathsf{maint}} + \gamma C_{\mathsf{travel}}.$$

 \ref{A} Travel time is more complicated: Take 'distance' between nodes to be a composite of shortest path distance ℓ_{ij} and number of legs to journey:

$$(1-\delta)\ell_{ij} + \delta(\#\mathsf{hops}).$$

& When $\delta = 1$, only number of hops matters.

PoCS, Vol. 1 @pocsvox

Optimal Supply Networks III

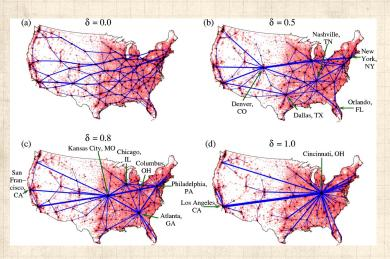
Distributed
Sources
Size-density law
Cartograms
A reasonable derivation
Global redistribution







Global redistribution networks



From Gastner and Newman (2006) [2]

PoCS, Vol. 1 @pocsvox

Optimal Supply Networks III

Distribute Sources

Size-density law

A reasonable derivation Global redistribution

References





9 a @ 38 of 48





PoCS, Vol. 1 @pocsvox

Optimal Supply Networks III

Sources

Size-density law

A reasonable derivation Global redistribution

References







9 9 € 39 of 48

Public versus private facilities

Beyond minimizing distances:

- "Scaling laws between population and facility densities" by Um et al., Proc. Natl. Acad. Sci., 2009. [6]
- When the connection between facility and population density

$$ho_{
m fac} \propto
ho_{
m pop}^{lpha}$$

does not universally hold with $\alpha = 2/3$.

- Two idealized limiting classes:
 - 1. For-profit, commercial facilities: $\alpha = 1$;
 - 2. Pro-social, public facilities: $\alpha = 2/3$.
- Um et al. investigate facility locations in the United States and South Korea.

PoCS, Vol. 1 @pocsvox Optimal Supply Networks III

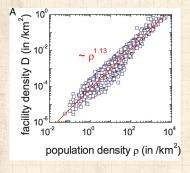
Distributed
Sources
Size-density law
Cartograms
A reasonable derivation
Global redistribution
Public versus Private

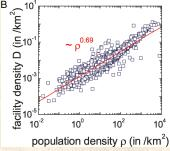




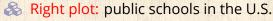


Public versus private facilities: evidence





Left plot: ambulatory hospitals in the U.S.



Note: break in scaling for public schools. Transition from $\alpha \simeq 2/3$ to $\alpha = 1$ around $\rho_{\rm pop} \simeq 100$.

PoCS, Vol. 1 @pocsvox

Optimal Supply Networks III

Distributed
Sources
Size-density law
Cartograms
A reasonable derivation

Public versus Private References





Public versus private facilities: evidence

US facility	α (SE)	R ²
Ambulatory hospital	1.13(1)	0.93
Beauty care	1.08(1)	0.86
Laundry	1.05(1)	0.90
Automotive repair	0.99(1)	0.92
Private school	0.95(1)	0.82
Restaurant	0.93(1)	0.89
Accommodation	0.89(1)	0.70
Bank	0.88(1)	0.89
Gas station	0.86(1)	0.94
Death care	0.79(1)	0.80
* Fire station	0.78(3)	0.93
* Police station	0.71(6)	0.75
Public school	0.69(1)	0.87
SK facility	α (SE)	R ²
Bank	1.18(2)	0.96
Parking place	1.13(2)	0.91
* Primary clinic	1.09(2)	1.00
* Hospital	0.96(5)	0.97
* University/college	0.93(9)	0.89
Market place	0.87(2)	0.90
* Secondary school	0.77(3)	0.98
* Primary school	0.77(3)	0.97
Social welfare org.	0.75(2)	0.84
* Police station	0.71(5)	0.94
Government office	0.70(1)	0.93
* Fire station	0.60(4)	0.93
* Public health center	0.09(5)	0.19

Rough transition between public and private at $\alpha \simeq 0.8$.

Note: * indicates analysis is at state/province level; otherwise county level.

PoCS, Vol. 1 @pocsvox

Optimal Supply Networks III

Sources

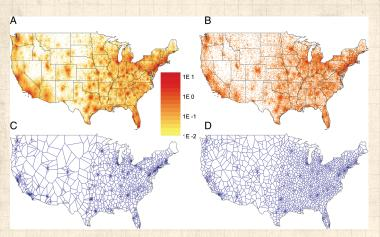
A reasonable derivation Public versus Private







Public versus private facilities: evidence



A, C: ambulatory hospitals in the U.S.; B, D: public schools in the U.S.; A, B: data; C, D: Voronoi diagram from model simulation.

PoCS, Vol. 1 @pocsvox

Optimal Supply Networks III

Distribute Sources

Size-density

reasonable derivatio

Public versus Private

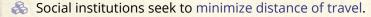






Public versus private facilities: the story

So what's going on?



Commercial institutions seek to maximize the number of visitors.

& Defns: For the *i*th facility and its Voronoi cell V_i , define

 n_i = population of the ith cell;

 $\langle r_i \rangle$ = the average travel distance to the ith facility.

 A_i = area of ith cell (s_i in Um ith ith cell (s_i in Um ith ith cell (s_i th ith ith cell (s_i th ith ith ith cell (s_i th ith ith

Objective function to maximize for a facility (highly constructed):

$$v_i = n_i \langle r_i \rangle^\beta \text{ with } 0 \leq \beta \leq 1.$$



 $\beta = 0$: purely commercial.

 $\beta = 1$: purely social.

PoCS, Vol. 1
@pocsvox
Optimal Supply
Networks III

Distributed
Sources
Size-density law
Cartograms
A reasonable derivation
Global redistribution
Public versus Private







Public versus private facilities: the story

PoCS, Vol. 1 @pocsvox Optimal Supply Networks III

A reasonable derivation

Public versus Private

References

Sources

Either proceeding as per the Gastner-Newman-Gusein-Zade calculation or, as Um et al. do, observing that the cost for each cell should be the same, we have:

$$\label{eq:rhofac} \begin{split} \rho_{\rm fac}(\vec{x}) &= n \frac{[\rho_{\rm pop}(\vec{x})]^{2/(\beta+2)}}{\int_{\Omega} [\rho_{\rm pop}(\vec{x})]^{2/(\beta+2)} \mathrm{d}\vec{x}} \propto [\rho_{\rm pop}(\vec{x})]^{2/(\beta+2)}. \end{split}$$

 β For $\beta = 0$, $\alpha = 1$: commercial scaling is linear.

 β For $\beta = 1$, $\alpha = 2/3$: social scaling is sublinear.







References I

[1] M. T. Gastner and M. E. J. Newman. Diffusion-based method for producing density-equalizing maps. Proc. Natl. Acad. Sci., 101:7499–7504, 2004. pdf

[2] M. T. Gastner and M. E. J. Newman. Optimal design of spatial distribution networks. Phys. Rev. E, 74:016117, 2006. pdf

[3] S. M. Gusein-Zade.

Bunge's problem in central place theory and its generalizations.

Geogr. Anal., 14:246–252, 1982. pdf

[4] G. E. Stephan.

Territorial division: The least-time constraint behind the formation of subnational boundaries.

Science, 196:523–524, 1977. pdf

PoCS, Vol. 1 @pocsvox Optimal Supply Networks III

Sources
Size-density law
Cartograms
A reasonable derivatio
Global redistribution

References





2 9 9 0 47 of 48

References II

[5] G. E. Stephan. Territorial subdivision. Social Forces, 63:145–159, 1984. pdf

[6] J. Um, S.-W. Son, S.-I. Lee, H. Jeong, and B. J. Kim. Scaling laws between population and facility densities.

Proc. Natl. Acad. Sci., 106:14236–14240, 2009. pdf 2

PoCS, Vol. 1 @pocsvox

Optimal Supply Networks III

Distributed Sources

Size-density law
Cartograms
A reasonable derivation
Global redistribution
Public versus Private



