Scaling—a Plenitude of Power Laws

Last updated: 2020/09/26, 14:41:34 EDT

Principles of Complex Systems, Vol. 1 | @pocsvox CSYS/MATH 300, Fall, 2020

Prof. Peter Sheridan Dodds | @peterdodds

Computational Story Lab | Vermont Complex Systems Center Vermont Advanced Computing Core | University of Vermont























Licensed under the Creative Commons Attribution-NonCommercial-ShareAlike 3.0 License.

PoCS, Vol. 1 @pocsvox

Scaling

Scaling-at-large

Allometry

Biology

Physics

People

Money

Language

Technology Specialization







These slides are brought to you by:



PoCS, Vol. 1 @pocsvox Scaling

Scaling-at-large Allometry Biology Physics People Money Language Technology Specialization







These slides are also brought to you by:

Special Guest Executive Producer



On Instagram at pratchett the _cat

PoCS, Vol. 1 @pocsvox Scaling

Scaling-at-large
Allometry
Biology
Physics
People
Money
Language
Technology
Specialization
References





9 a @ 3 of 106

Outline

Scaling-at-large

Allometry

Biology

Physics

People

Money

Language

Technology

Specialization

References

PoCS, Vol. 1 @pocsvox Scaling

Scaling-at-large

Allometry

Biology

Physics

People

Money Language

Technology

Specialization







The Boggoracle Speaks:

PoCS, Vol. 1 @pocsvox Scaling

Scaling-at-large

Allometry

Biology

Physics

People

Money

Language

Technology Specialization















PoCS, Vol. 1 @pocsvox Scaling

Scaling-at-large

Allometry

Biology

Physics

People

Money

Language Technology


Specialization







Archival object:



PoCS, Vol. 1 @pocsvox Scaling

Scaling-at-large

Allometry

Biology

Physics

People

Money

Language

Technology

Specialization

References







99€ 7 of 106

Scalingarama

General observation:

Systems (complex or not) that cross many spatial and temporal scales often exhibit some form of scaling.

Outline—All about scaling:

Basic definitions.

Examples.

In CocoNuTs:

Advances in measuring your power-law relationships.

Scaling in blood and river networks.

The Unsolved Allometry Theoricides.

PoCS, Vol. 1 @pocsvox Scaling

Scaling-at-large

Allometry

Biology

Physics

People

Money

Language Technology

Specialization





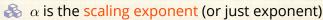


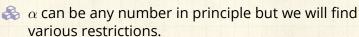
Definitions

PoCS, Vol. 1 @pocsvox Scaling

A power law relates two variables x and y as follows:

$$y = cx^{\alpha}$$





c is the prefactor (which can be important!)

Scaling-at-large

Allometry

Biology

Physics

People

Money

Language

Technology Specialization









Definitions

PoCS, Vol. 1 @pocsvox Scaling

- \clubsuit The prefactor c must balance dimensions.
- \clubsuit Imagine the height ℓ and volume v of a family of shapes are related as:

$$\ell = cv^{1/4}$$

Using [·] to indicate dimension, then

$$[c] = [l]/[V^{1/4}] = L/L^{3/4} = L^{1/4}.$$

 \clubsuit More on this later with the Buckingham π theorem.

Scaling-at-large

Allometry

Biology

Physics

People

Money

Language

Technology Specialization







Looking at data





Power-law relationships are linear in log-log space:

$$y = cx^{\alpha}$$

$$\Rightarrow \log_b y = \alpha \log_b x + \log_b c$$

with slope equal to α , the scaling exponent.



Much searching for straight lines on log-log or double-logarithmic plots.



Good practice: Always, always, always use base 10.



Yes, the Dozenalists are right, 12 would be better.



But: hands. And social pressure.



Talk only about orders of magnitude (powers of 10).

Allometry

Biology

People

Money

Language

Technology Specialization

References



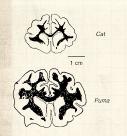


20 € 11 of 106

Scaling-at-large

¹Probably an accident of evolution—debated.

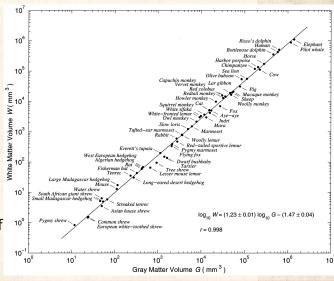
A beautiful, heart-warming example:

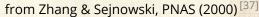


G = volume of gray matter: 'computing elements'

W = volume of white matter: 'wiring'

 $\&W \sim cG^{1.23}$





Why is $\alpha \simeq 1.23$?

Quantities (following Zhang and Sejnowski):

&G = Volume of gray matter (cortex/processors)

 $\Re W =$ Volume of white matter (wiring)

Rrightarrow T = Cortical thickness (wiring)

& L =Average length of white matter fibers

p = density of axons on white matter/cortex interface

A rough understanding:

 $rac{1}{4}$ $G\sim ST$ (convolutions are okay)

 $\Re W \sim \frac{1}{2}pSL$

 $Rrightarrow G \sim L^3 \leftarrow$ this is a little sketchy...

 \Leftrightarrow Eliminate S and L to find $W \propto G^{4/3}/T$

PoCS, Vol. 1 @pocsvox Scaling

Scaling-at-large

Allometry

Biology

Physics

People

Money

Language

Technology

Specialization

References





少 Q № 13 of 106

Why is $\alpha \simeq 1.23$?

A rough understanding:

- \clubsuit We are here: $W \propto G^{4/3}/T$
- \clubsuit Observe weak scaling $T \propto G^{0.10\pm0.02}$.
- \Longrightarrow Implies $S \propto G^{0.9} \rightarrow$ convolutions fill space.

 $\Longrightarrow W \propto G^{4/3}/T \propto G^{1.23\pm0.02}$

PoCS, Vol. 1 @pocsvox Scaling

Scaling-at-large

Allometry

Biology

Physics

People

Money

Language Technology

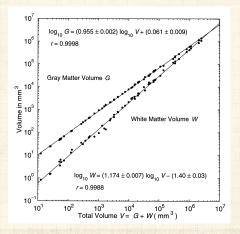
Specialization







Tricksiness:



 \Leftrightarrow With V = G + W, some power laws must be approximations.

Measuring exponents is a hairy business...

PoCS, Vol. 1 @pocsvox Scaling

Scaling-at-large

Allometry

Biology

Physics

People

Money

Language

Technology

Specialization

References





9 a € 15 of 106

Disappointing deviations from scaling:



Rer George Carlin 🗷

Yes, should be the median.
#painful

The koala \overline{C} , a few roos short in the top paddock:

Very small brains
 relative to body size.

💫 Wrinkle-free, smooth.

Not many algorithms needed:

- Only eat eucalyptus leaves (no water)
 (Will not eat leaves picked and presented to them)
 - Move to the next tree.
- Sleep.
- Defend themselves if needed (tree-climbing crocodiles, humans).
- Occasionally make more koalas.

PoCS, Vol. 1 @pocsvox Scaling

Scaling-at-large

Allometry

Biology

Physics

People

Money

Language

Technology Specialization

References







Image from here 🗷

Good scaling:

PoCS, Vol. 1 @pocsvox Scaling

General rules of thumb:

High quality: scaling persists over three or more orders of magnitude for each variable.

Medium quality: scaling persists over three or more orders of magnitude for only one variable and at least one for the other.

Very dubious: scaling 'persists' over less than an order of magnitude for both variables.

Scaling-at-large

Allometry

Biology

Physics

People

Money

Language

Technology

Specialization

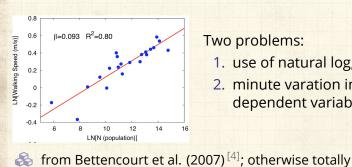






Unconvincing scaling:

population:



great-more later.

Two problems:

- 1. use of natural log, and
- minute varation in dependent variable.

PoCS, Vol. 1 @pocsvox Scaling

Scaling-at-large

Allometry

Biology

Physics

People

Money Language

Technology

Specialization

References









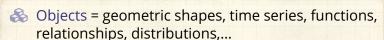


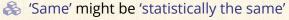
Average walking speed as a function of city

Definitions

Power laws are the signature of scale invariance:

Scale invariant 'objects' look the 'same' when they are appropriately rescaled.





To rescale means to change the units of measurement for the relevant variables PoCS, Vol. 1 @pocsvox Scaling

Scaling-at-large

Allometry

Biology

Physics

People

Money

Language Technology

Specialization







Scale invariance

Our friend $y = cx^{\alpha}$:

If we rescale x as x = rx' and y as $y = r^{\alpha}y'$,



$$r^{\alpha}y' = c(rx')^{\alpha}$$



$$\Rightarrow y' = cr^{\alpha}x'^{\alpha}r^{-\alpha}$$



$$\Rightarrow y' = cx'^{\alpha}$$

PoCS, Vol. 1 @pocsvox Scaling

Scaling-at-large

Allometry

Biology

Physics

People

Money

Language

Technology Specialization







Scale invariance

Compare with $y = ce^{-\lambda x}$:

If we rescale x as x = rx', then

$$y = ce^{-\lambda rx'}$$

- Original form cannot be recovered.
- Scale matters for the exponential.

More on $y = ce^{-\lambda x}$:

- \Rightarrow Say $x_0 = 1/\lambda$ is the characteristic scale.
- \clubsuit For $x \gg x_0$, y is small, while for $x \ll x_0$, y is large.

PoCS, Vol. 1 @pocsvox Scaling

Scaling-at-large

Allometry

Biology

Physics

People

Money

Language Technology

Specialization







Isometry:



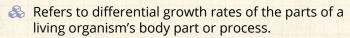
Dimensions scale linearly with each other.

Allometry:



Dimensions scale nonlinearly.

Allometry:



First proposed by Huxley and Teissier, Nature, 1936 "Terminology of relative growth" [15, 33] PoCS, Vol. 1 @pocsvox Scaling

Scaling-at-large

Allometry

Biology

Physics

People

Money Language

Technology

Specialization



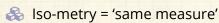




Definitions

PoCS, Vol. 1 @pocsvox Scaling

Isometry versus Allometry:



Allo-metry = 'other measure'

We use allometric scaling to refer to both:

- 1. Nonlinear scaling of a dependent variable on an independent one (e.g., $y \propto x^{1/3}$)
- 2. The relative scaling of correlated measures (e.g., white and gray matter).

Scaling-at-large

Allometry

Biology

Physics

People

Money

Language

Technology

Specialization










An interesting, earlier treatise on scaling:

ON SIZE AND LIFE

THOMAS A. McMAHON AND JOHN TYLER BONNER



McMahon and Bonner, 1983^[25] PoCS, Vol. 1 @pocsvox Scaling

Scaling-at-large Allometry

Biology

Physics

People

Money

Language

Technology

Specialization

References








24 of 106

The many scales of life:

The biggest living things (left). All the organisms are drawn to the same scale. 1. The largest flying bird (albatross); 2, the largest known animal (the blue whale), 3, the largest extinct land mammal (Baluchitherium) with a human figure shown for scale; 4, the tallest living land animal (giraffe); 5. Tvrannosaurus; 6, Diplodocus; 7, one of the largest flying reptiles (Pteranodon); 8, the largest extinct snake; 9, the length of the largest tapeworm found in man; 10, the largest living reptile (West African crocodile): 11, the largest extinct lizard; 12, the largest extinct bird (Aepyornis); 13, the largest jellyfish (Cyanea); 14, the largest living lizard (Komodo dragon); 15, sheep; 16, the largest bivalve mollusc (Tridacna); 17; the largest fish (whale shark); 18, horse; 19, the largest crustacean (Japanese spider crab): 20, the largest sea scorpion (Eurypterid): 21, large tarpon: 22, the largest lobster: 23, the largest mollusc (deep-water squid. Architeuthis): 24. ostrich; 25, the lower 105 feet of the largest organism (giant sequoia), with a 100-foot larch superposed.


p. 2, McMahon and Bonner [25]



The many scales of life:

Medium-sized creatures (above). 1, Dog; 2, common herring; 3, the largest egg (Aepyornis); 4, song thrush with egg; 5, the smallest bird (hummingbird) with egg; 6, queen bee; 7, common cockroach; 8, the largest stick insect; 9, the largest polyp (Branchiocerianthus); 10, the smallest marmal (Hying shrew); 11, the smallest vertebrate (a tropical frog); 12, the largest forg (goliath frog); 13, common grass frog; 14, house mouse; 15, the largest land snall (Achatina) with egg; 16, common snall, 17, the largest beetle (goliath beetle); 18, human hand; 19, the largest starfish (Luidia); 20, the largest free-moving protozoan (an extinct nummulite).

p. 3, McMahon and Bonner [25] More on the Elephant Bird here ...



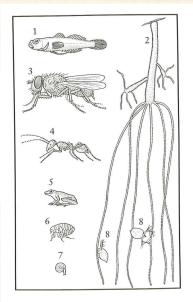
The many scales of life:

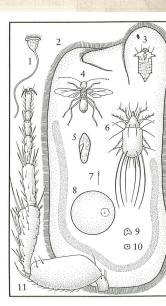
Small, "naked-eye" creatures (lower left).

1, One of the smallest fishes (Trimmatom narus); 2, common brown hydra, expanded; 3, housefly; 4, medium-sized and; 5, the smallest vertebrate (a tropical frog, the same as the one numbered 11 in the figure above); 6, flea (Xenopsylla cheopis); 7, the smallest land snail; 8, common water flea (Daphnia).


The smallest "naked-eye" creatures and some large microscopic animals and cells (below right). 1, Vorticella, a cliate? 2, the largest cliate protozona (Bursaña); 3, the smallest frampy-celled animal (a rotifer); 4, smallest frijng insect (Elaphis); 5, another cliate (Parameclum); 6, cheese mite; 7, human sperm, 8, human ovum; 9, dysentery amoeba; 10, human liver cell; 17, the cure to the Infea. (umbreed 6 in the figure to the Infea.)

3, McMahon and Bonner [25]

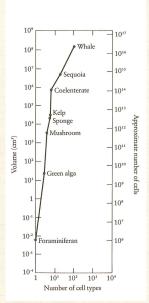




Size range (in grams) and cell differentiation:



 10^{-13} to 10^8 g, p. 3, McMahon and Bonner [25]



PoCS, Vol. 1 @pocsvox Scaling

Scaling-at-large Allometry

Biology

Physics

rilysics

People

Money

Language

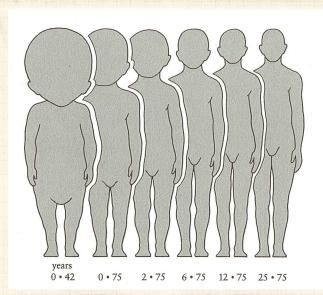
Technology

Specialization





Non-uniform growth:



p. 32, McMahon and Bonner [25]

PoCS, Vol. 1 @pocsvox Scaling

Scaling-at-large
Allometry

Biology

Dhysis

Physics

People

Money Language

Technology

Specialization

References

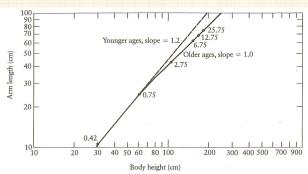




か q № 29 of 106

Non-uniform growth—arm length versus height:

Good example of a break in scaling:



A crossover in scaling occurs around a height of 1 metre.

p. 32, McMahon and Bonner [25]

PoCS, Vol. 1 @pocsvox Scaling

Scaling-at-large

Allometry

Biology

Physics

People

Money

Language

Technology

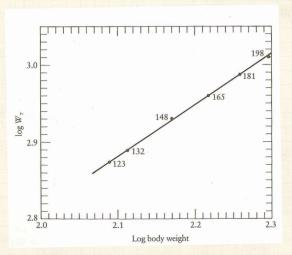
Specialization







Weightlifting: $M_{
m world\ record} \propto M_{
m lifter}^{2/3}$



Idea: Power \sim cross-sectional area of isometric lifters. p. 53, McMahon and Bonner [25]

PoCS, Vol. 1 @pocsvox Scaling

Scaling-at-large
Allometry

Biology

Physics

People

Money

Language

Technology Specialization

References

References





9 a № 31 of 106



"Scaling in athletic world records"

Savaglio and Carbone, Nature, **404**, 244, 2000. [32]




Figure 17 now whose circum search places appears the score into a provincence 17 may 2, America, at study, portraining study, and many places and many places are continued to the score of the score of

Eek: Small scaling regimes

Mean speed $\langle s \rangle$ decays with race time τ :

$$\langle s
angle \sim au^{-eta}$$

- $\red{8}$ Break in scaling at around $au \simeq 150\text{--}170$ seconds
- Anaerobic-aerobic transition
- Roughly 1 km running race
- Running decays faster than swimming

PoCS, Vol. 1 @pocsvox Scaling

Scaling-at-large
Allometry

Biology

Physics

eonle

Money Language

Technology

Specialization

References





少 Q ← 32 of 106



"Athletics: Momentous sprint at the 2156 Olympics?"

Tatem et al., Nature, **431**, 525–525, 2004. [34]

Linear extrapolation for the 100 metres:

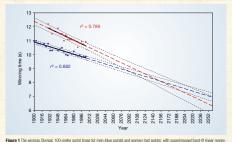


Figure 1 in woming cympic. Unlimite apprit dries for men place porting and women (sep porting, with appermission best in ear registers and insert place) between places (in less place) destingers of determination. The recognision lines are estappitated (private) beaut and of lines for men and women, respectively) and 55% confidence internals (dated black lines) based on the available points are superimposed. The projections internals (dated black lines) based on the available points are superimposed. The projections internals (dated black lines) based on the available points are superimposed. The projections internal internal internal and control of the available points are superimposed. The projections internal in

Tatem: 🗗 "If I'm wrong anyone is welcome to come and question me about the result after the 2156 Olympics."

PoCS, Vol. 1 @pocsvox Scaling

Scaling-at-large

Allometry

Biology

Physics

People

Money

Language

Technology

Specialization

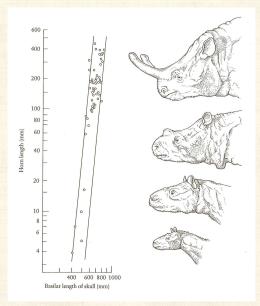
References





少 Q № 33 of 106

Titanothere horns: $L_{\rm horn} \sim L_{\rm skull}^4$



PoCS, Vol. 1 @pocsvox Scaling

Scaling-at-large
Allometry

Biology

5.0.08)

Physics

People

Money Language

Technology

Specialization

References





p. 36, McMahon and Bonner [25]; a bit dubious.

少 Q № 34 of 106

Stories—The Fraction Assassin:²



PoCS, Vol. 1 @pocsvox Scaling

Scaling-at-large

Allometry

Biology

Physics

People

Money

Language Technology

Specialization







^{1*}bonk bonk*

Animal power

Fundamental biological and ecological constraint:

$$P = c M^{\alpha}$$

P =basal metabolic rate M =organismal body mass







PoCS, Vol. 1 @pocsvox Scaling

Scaling-at-large Allometry

Biology

Physics

People

Money

Language Technology

Specialization





$P = c M^{\alpha}$

Prefactor *c* depends on body plan and body temperature:

Birds	39– 41° <i>C</i>
Eutherian Mammals	$36 38 {}^{\circ} C$
Marsupials	34– 36° <i>C</i>
Monotremes	30– 31° <i>C</i>





PoCS, Vol. 1 @pocsvox Scaling

Scaling-at-large

Allometry

Biology

Physics

People

Money Language

Technology

Specialization

References





少 Q № 37 of 106

What one might expect:

 $\alpha = 2/3$ because ...

Dimensional analysis suggests an energy balance surface law:

$$P \propto S \propto V^{2/3} \propto M^{\,2/3}$$

- Assumes isometric scaling (not quite the spherical cow).
- Lognormal fluctuations:

 Gaussian fluctuations in log P around $log c M^{\alpha}$.

Stefan-Boltzmann law for radiated energy:

$$\frac{\mathrm{d}E}{\mathrm{d}t} = \sigma \varepsilon S T^4 \propto S$$

PoCS, Vol. 1 @pocsvox Scaling

Scaling-at-large

Allometry

Biology

Physics

People

Money

Language Technology

Specialization







The prevailing belief of the Church of Quarterology:

$$\alpha = 3/4$$

 $P \propto M^{3/4}$

Huh?

PoCS, Vol. 1 @pocsvox Scaling

Scaling-at-large Allometry

Biology

Physics

People

Money

Language Technology

Specialization







The prevailing belief of the Church of Quarterology:

Most obvious concern:

$$3/4 - 2/3 = 1/12$$

- An exponent higher than 2/3 points suggests a fundamental inefficiency in biology.
- Organisms must somehow be running 'hotter' than they need to balance heat loss.

PoCS, Vol. 1 @pocsvox Scaling

Scaling-at-large Allometry

Biology

Physics

People

Money

Language

Technology

Specialization



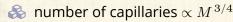






Related putative scalings:

Wait! There's more!:



 $\red{solution}$ time to reproductive maturity $\propto M^{1/4}$

 \clubsuit heart rate $\propto M^{-1/4}$

 \red cross-sectional area of aorta $\propto M^{3/4}$

 \clubsuit population density $\propto M^{-3/4}$

PoCS, Vol. 1 @pocsvox Scaling

Scaling-at-large Allometry

Biology

Physics

People

Money

Language Technology

Specialization









The great 'law' of heartbeats:

Assuming:

- $\red{\$}$ Average lifespan $\propto M^{\beta}$
- \clubsuit Average heart rate $\propto M^{-\beta}$
- \triangle Irrelevant but perhaps $\beta = 1/4$.

Then:

Average number of heart beats in a lifespan ≃ (Average lifespan) × (Average heart rate) $\propto M^{\beta-\beta}$

 $\propto M^0$

- Number of heartbeats per life time is independent of organism size!
- ≈ 1.5 billion....

PoCS, Vol. 1 @pocsvox Scaling

Scaling-at-large

Allometry

Biology

Physics

People

Money

Language Technology

Specialization











PoCS, Vol. 1 @pocsvox Scaling

Scaling-at-large
Allometry

Biology

olology

Physics

People

Money

Language

Technology

Specialization





Ecology—Species-area law:

Allegedly (data is messy): [20, 18]

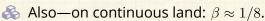


"An equilibrium theory of insular zoogeography" MacArthur and Wilson, Evolution, **17**, 373–387, 1963. [20]



 $N_{
m species} \propto A^{\,eta}$

& According to physicists—on islands: $\beta \approx 1/4$.



PoCS, Vol. 1 @pocsvox Scaling

Scaling-at-large Allometry

Biology

5.0.08)

Physics

People

Money Language

Technology

Specialization





Cancer:



"Variation in cancer risk among tissues can be explained by the number of stem cell divisions" 🕜

Tomasetti and Vogelstein, Science, **347**, 78–81, 2015. [35]




Fig. 1. The relationship between the number of stem cell divisions in the lifetime of a given tissue and the lifetime risk of cancer in that tissue Values are from table S1, the derivation of which is discussed in the supplementary materials.

Roughly: $p \sim r^{2/3}$ where p = life time probability and r = rate of stem cell replication.

PoCS, Vol. 1 @pocsvox Scaling

Scaling-at-large Allometry

Biology

DI .

Physics

copic

Money Language

ochnology

Specialization

References





2 Q ← 45 of 106



"How fast do living organisms move: Maximum speeds from bacteria to elephants and whales"

Meyer-Vernet and Rospars, American Journal of Physics, **83**, 719–722, 2015. [27]

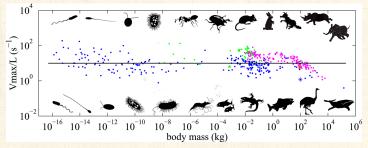


Fig. 1. Maximum relative speed versus body mass for 202 running species (157 mammals plotted in magenta and 85 non-mammals plotted in green), 127 swimming species and 9 micro-roganisms (plotted in blue). The sources of the data are given in Ref. 16. and solf in the maximum relative speed [Eq. (13)] estimated in Sec. III. The human world records are plotted as asterisks (upper for running and lower for swimming). Some examples of organisms of various masses are sketched in black (drawings by Francisis Mever).

Insert question from assignment 1 2

PoCS, Vol. 1 @pocsvox Scaling

Scaling-at-large

Allometry

Biology

Physics

People

Money

Language

Technology

Specialization







"A general scaling law reveals why the largest animals are not the fastest" 🗹

Hirt et al.,

Nature Ecology & Evolution, 1, 1116, 2017. [12]

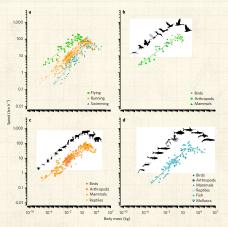


Figure 2 [Empirical data and nitime-dependent model fit for the allowance scaling of macritary spaces, a Comparing of the Commission of a scaling for the different scaling of macritary spaces, a Comparing Commission of a scaling for the different scaling of macritary spaces, and comparing (c.m. = 485) and macritary (

PoCS, Vol. 1 @pocsvox Scaling

Scaling-at-large

Allometry

Biology

Physics

People

Money

Language

Technology

Specialization

References





2 9 9 0 47 of 106



"A general scaling law reveals why the largest animals are not the fastest"

Hirt et al., Nature Ecology & Evolution, **1**, 1116, 2017. [12]

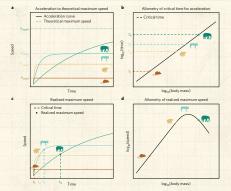


Figure 1 [Concept of time-dependent and mass-dependent realized maximum speed of animals. A Acceleration of animals follows a saturation and animals follows a saturation and animals follows a saturation and continuous processing the observation animals maximum speed (dotted lines) depending on body mass (color uscolor). B the time validation increases with body mass (old) mass following a power law, e.d. This critical time determines the realized maximum speed (c), yielding a hump-shaped increase of the determines the realized maximum speed (c).

PoCS, Vol. 1 @pocsvox Scaling

Scaling-at-large

Allometry

Biology

Physics

People

Money

Language

Technology

Specialization





Theoretical story:

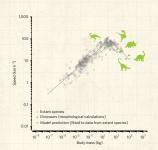


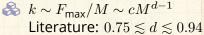
Figure 4 | Predicting the maximum speed of extinct species with the timedependent model. The model prediction (grey line) is fitted to data of extant species (grey circles) and extended to higher body masses. Speed data for dinosaurs (green triangles) come from detailed morphological model calculations (values in Table 1) and were not used to obtain model parameters

Maximum speed increases with size:

$$v_{\sf max} = a M^b$$

Takes a while to get going:

$$v(t) = v_{\text{max}}(1 - e^{-kt})$$



Acceleration time = depletion time for anaerobic energy:

$$\tau \sim f M^g$$

Literature: $0.76 \lesssim g \lesssim 1.27$

$$v_{\text{max}} = aM^b \left(1 - e^{-hM^i} \right)$$

PoCS, Vol. 1 @pocsvox Scaling

Scaling-at-large Allometry

Biology

People

Money

Language

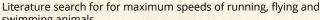
Technology Specialization



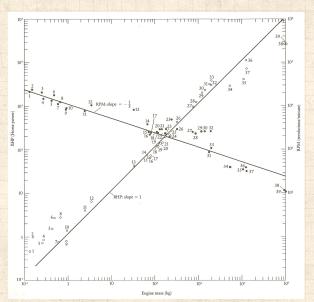








Engines:



PoCS, Vol. 1 @pocsvox Scaling

Scaling-at-large

Allometry

Biology

Physics

People

Money

Language

Technology

Specialization








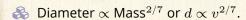
The allometry of nails:

Observed: Diameter \propto Length^{2/3} or $d \propto \ell^{2/3}$.





Since $\ell d^2 \propto \text{Volume } v$:



Length \propto Mass^{3/7} or $\ell \propto v^{3/7}$.

Nails lengthen faster than they broaden (c.f. trees).

PoCS, Vol. 1 @pocsvox Scaling

Scaling-at-large Allometry

Biology

Physics

People

Money

Language

Technology

Specialization

References





2 a a 51 of 106

p. 58-59, McMahon and Bonner [25]

The allometry of nails:

A buckling instability?:

- A Physics/Engineering result \Box : Columns buckle under a load which depends on d^4/ℓ^2 .
- \ref{A} To drive nails in, posit resistive force \propto nail circumference = πd .
- \red{lem} Match forces independent of nail size: $d^4/\ell^2 \propto d$.
- \Leftrightarrow Leads to $d \propto \ell^{2/3}$.
- Argument made by Galileo [11] in 1638 in "Discourses on Two New Sciences." Also, see here.
- Another smart person's contribution: Euler, 1757 🗹
- Also see McMahon, "Size and Shape in Biology," Science, 1973. [24]

PoCS, Vol. 1 @pocsvox Scaling

Scaling-at-large

Allometry

Biology

Physics

People

Money

Language

Technology Specialization







Rowing: Speed \propto (number of rowers)^{1/9}

7.93

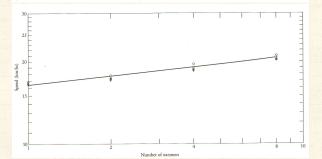
Single scull

Shell dimensions and performances. Time for 2000 m Boat mass (min) No. of Modifying Length, I Beam, b per oarsman oarsmen description (m) I/b(kg) m IV Heavyweight 18.28 0.610 14.7 5.87 5.92 Lightweight 18 28 0.598 30.6 14.7 22.3 With coxswain 12.80 0.574 18.1 Without coxswain 0.574 18.1 6.13 Double scull 9.76 0.381 25.6 13.6 Pair-oared shell 9.76 0.356 27.4 13.6

16.3

7.28

0.293



PoCS, Vol. 1 @pocsvox Scaling

Scaling-at-large

Allometry

Biology

Physics

People

Money

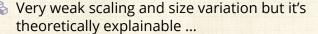
Language

Specialization









Physics:

PoCS, Vol. 1 @pocsvox Scaling

Scaling in elementary laws of physics:

Inverse-square law of gravity and Coulomb's law:

$$F \propto \frac{m_1 m_2}{r^2} \quad \text{and} \quad F \propto \frac{q_1 q_2}{r^2}.$$

- Force is diminished by expansion of space away from source.
- \implies The square is d-1=3-1=2, the dimension of a sphere's surface.
- We'll see a gravity law applies for a range of human phenomena.

Scaling-at-large

Allometry

Biology

Physics

People

Money

Language Technology

Specialization







Dimensional Analysis:

The Buckingham π theorem \square :3



"On Physically Similar Systems: Illustrations of the Use of Dimensional Equations" E. Buckingham, Phys. Rev., 4, 345-376, 1914. [7]

As captured in the 1990s in the MIT physics library:













PoCS, Vol. 1 @pocsvox Scaling

Scaling-at-large

Allometry

Biology

Physics

People

Money Language

Technology

Specialization





^{20 0 55} of 106

³Stigler's Law of Eponymy applies. See here More later.

Dimensional Analysis:4

Fundamental equations cannot depend on units:

- \ref{System} System involves n related quantities with some unknown equation $f(q_1,q_2,\ldots,q_n)=0.$
- Rewrite as a relation of $p \le n$ independent dimensionless parameters \square where p is the number of independent dimensions (mass, length, time, luminous intensity ...):

$$F(\pi_1,\pi_2,\dots,\pi_p)=0$$

- \clubsuit e.g., $A/\ell^2 1 = 0$ where $\pi_1 = A/\ell^2$.
- \clubsuit Another example: $F = ma \Rightarrow F/ma 1 = 0$.
- Plan: solve problems using only backs of envelopes.

Scaling-at-large

Allometry

Biology

Physics

People

Money

Language

Technology Specialization





PoCS, Vol. 1 @pocsvox Scaling

⁴Length is a dimension, furlongs and smoots ☑ are units

少 Q № 56 of 106

Example:

Simple pendulum:



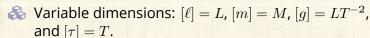


Idealized mass/platypus swinging forever.



Four quantities:

- 1. Length ℓ,
- 2. mass m_i
- 3. gravitational acceleration q, and
- 4. pendulum's period τ .





 \clubsuit Turn over your envelopes and find some π 's.

PoCS, Vol. 1 @pocsvox Scaling

Scaling-at-large Allometry

Biology

Physics

People

Money

Language

Technology

Specialization References









A little formalism:

Game: find all possible independent combinations of the $\{q_1,q_2,\ldots,q_n\}$, that form dimensionless quantities $\{\pi_1,\pi_2,\ldots,\pi_p\}$, where we need to figure out p (which must be $\leq n$).

 \clubsuit Consider $\pi_i = q_1^{x_1} q_2^{x_2} \cdots q_n^{x_n}$.

& We (desperately) want to find all sets of powers x_j that create dimensionless quantities.

 $\mbox{\ensuremath{\&}}$ Dimensions: want $[\pi_i] = [q_1]^{x_1} [q_2]^{x_2} \cdots [q_n]^{x_n} = 1.$

For the platypus pendulum we have $[q_1]=L, [q_2]=M, [q_3]=LT^{-2}, \text{ and } [q_4]=T,$ with dimensions $d_1=L$, $d_2=M$, and $d_3=T$.

\$ We now need: $x_1 + x_3 = 0$, $x_2 = 0$, and $-2x_3 + x_4$.

Time for matrixology ...

PoCS, Vol. 1 @pocsvox Scaling

Scaling-at-large

Allometry

Biology

Physics

People

Money

Language

Technology Specialization

References





少 Q ← 58 of 106

Well, of course there are matrices:

Thrillingly, we have:

$$\mathbf{A}\vec{x} = \left[\begin{array}{ccc} 1 & 0 & 1 & 0 \\ 0 & 1 & 0 & 0 \\ 0 & 0 & -2 & 1 \end{array} \right] \left[\begin{array}{c} x_1 \\ x_2 \\ x_3 \\ x_4 \end{array} \right] = \left[\begin{array}{c} 0 \\ 0 \\ 0 \end{array} \right]$$

- $\red{\$}$ A nullspace equation: $\mathbf{A}\vec{x} = \vec{0}$.
- Number of dimensionless parameters = Dimension of null space = n r where n is the number of columns of **A** and r is the rank of **A**.
- \clubsuit Here: n=4 and $r=3 \to F(\pi_1)=0 \to \pi_1$ = const.
- In general: Create a matrix \mathbf{A} where ijth entry is the power of dimension i in the jth variable, and solve by row reduction to find basis null vectors.
- We (you) find: $\pi_1 = \ell/g\tau^2 = \text{const.}$ Upshot: $\tau \propto \sqrt{\ell}$. Insert question from assignment 1

PoCS, Vol. 1 @pocsvox Scaling

Scaling-at-large

Allometry Biology

Diology

Physics People

Money

Language

Technology Specialization









"Scaling, self-similarity, and intermediate asymptotics" **3** 🗷

by G. I. Barenblatt (1996). [2]

G. I. Taylor, magazines, and classified secrets:

Self-similar blast wave:

1945 New Mexico Trinity test:



Radius: [R] = L, Time: [t] = T, Density of air: $[\rho] = M/L^3$, Energy: $[E] = ML^2/T^2$.

- Four variables, three dimensions.
- One dimensionless variable: $E = \text{constant} \times \rho R^5/t^2$.
- $\mbox{\&}$ Scaling: Speed decays as $1/R^{3/2}$.

Related: Radiolab's Elements on the Cold War, the Bomb Pulse, and the dating of cell age (33:30).

PoCS, Vol. 1 @pocsvox Scaling

Scaling-at-large
Allometry

Biology

Biology

Physics

People

Money

Language

Technology Specialization

References

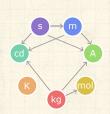




少 a ← 60 of 106

Sorting out base units of fundamental measurement:

SI base units were redefined in 2019:





- Now: kilogram is an artifact ☑ in Sèvres, France.
- Defined by fixing Planck's constant as $6.62607015 \times 10^{-34}$ $s^{-1} \cdot m^2 \cdot kg.^3$
- Metre chosen to fix speed of light at 299,792,458 $\text{m} \cdot \text{s}^{-1}$.
- Radiolab piece: ≤ kg
 Kg
 Radiolab piece: ≤ kg
 Radio



Scaling-at-large Allometry

Biology

Physics

People

Money

Language

Technology

Specialization References





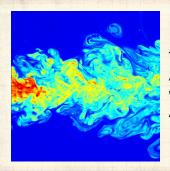
20 € 61 of 106

PoCS, Vol. 1 @pocsvox Scaling

³Not without some arguing ...

Turbulence:

PoCS, Vol. 1 @pocsvox Scaling



Big whirls have little whirls That heed on their velocity, And little whirls have littler whirls And so on to viscosity.

— Lewis Fry Richardson ☑

Scaling-at-large Allometry

Biology **Physics**

People

Money

Language

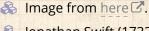
Technology Specialization

References









💫 Jonathan Swift (1733): "Big fleas have little fleas upon their backs to bite 'em, And little fleas have lesser fleas, and so, ad infinitum." The Siphonaptera.



"Turbulent luminance in impassioned van Gogh paintings" 🗹

Aragón et al., J. Math. Imaging Vis., **30**, 275–283, 2008. [1]

- \Leftrightarrow Examined the probability pixels a distance R apart share the same luminance.
- «Van Gogh painted perfect turbulence"

 Ø by Phillip Ball, July 2006.
- Apparently not observed in other famous painter's works or when van Gogh was stable.
- Oops: Small ranges and natural log used.

PoCS, Vol. 1 @pocsvox Scaling

Scaling-at-large

Allometry

Biology

Physics

People

Money

Language Technology

Specialization







Advances in turbulence:

In 1941, Kolmogorov, armed only with dimensional analysis and an envelope figures this out: [?]

$$E(k) = C\epsilon^{2/3}k^{-5/3}$$

& E(k) = energy spectrum function.

& ϵ = rate of energy dissipation.

Energy is distributed across all modes, decaying with wave number.

No internal characteristic scale to turbulence.

Stands up well experimentally and there has been no other advance of similar magnitude.

PoCS, Vol. 1 @pocsvox Scaling

Scaling-at-large

Allometry

Biology

Physics

People

Money

Language

Technology

Specialization







"The Geometry of Nature": Fractals



- "Anomalous" scaling of lengths, areas, volumes relative to each other.
- The enduring question: how do self-similar geometries form?
- Robert E. Horton : Self-similarity of river (branching) networks (1945). [13]
- Harold Hurst —Roughness of time series (1951). [14]
- & Lewis Fry Richardson ☑—Coastlines (1961).
- Benoît B. Mandelbrot —Introduced the term "Fractals" and explored them everywhere, 1960s on. [21, 22, 23]

Scaling-at-large

Allometry Biology

DI- ----

Physics

People

Money

Language Technology

Specialization

References





少 a ← 65 of 106

PoCS, Vol. 1 @pocsvox Scaling

^dNote to self: Make millions with the "Fractal Diet"

Scaling in Cities:



"Growth, innovation, scaling, and the pace of life in cities"

Bettencourt et al., Proc. Natl. Acad. Sci., 104, 7301-7306, 2007. [4]



Quantified levels of

- Infrastructure
- Wealth
- Crime levels
- Disease
- **Energy consumption**

as a function of city size N (population).

PoCS, Vol. 1 @pocsvox Scaling

Scaling-at-large

Allometry Biology

Physics

People

Money

Language Technology

Specialization







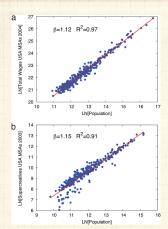


Fig. 1. Examples of scaling relationships. (a) Total wages per MSA in 2004 for the U.S. (blue points) vs. metropolitan population. (b) Supercreative employment per MSA in 2003, for the U.S. (blue points) vs. metropolitan population. Best-fit scaling relations are shown as solid lines.

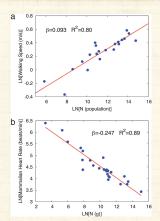


Fig. 2. The pace of urban life increases with city size in contrast to the pace of biological life, which decreases with organism size. (a) Scaling of walking speed vs. population for cities around the world. (b) Heart rate vs. the size (mass) of organisms.

PoCS, Vol. 1 @pocsvox Scaling

Scaling-at-large Allometry

Biology

Physics

People

Money

Language

Technology

Specialization







Scaling in Cities:

Table 1. Scaling exponents for urban indicators vs. city size

	뭐 하면 맛이 되는데 얼마가 맛있게 나는데 나는데 살아서 보면서 맛있다. [18] [18] [18]				
Y	β	95% CI	Adj-R ²	Observations	Country-year
New patents	1.27	[1.25,1.29]	0.72	331	U.S. 2001
Inventors	1.25	[1.22,1.27]	0.76	331	U.S. 2001
Private R&D employment	1.34	[1.29,1.39]	0.92	266	U.S. 2002
"Supercreative" employment	1.15	[1.11,1.18]	0.89	287	U.S. 2003
R&D establishments	1.19	[1.14,1.22]	0.77	287	U.S. 1997
R&D employment	1.26	[1.18,1.43]	0.93	295	China 2002
Total wages	1.12	[1.09,1.13]	0.96	361	U.S. 2002
Total bank deposits	1.08	[1.03,1.11]	0.91	267	U.S. 1996
GDP	1.15	[1.06,1.23]	0.96	295	China 2002
GDP	1.26	[1.09,1.46]	0.64	196	EU 1999-2003
GDP	1.13	[1.03,1.23]	0.94	37	Germany 2003
Total electrical consumption	1.07	[1.03,1.11]	0.88	392	Germany 2002
New AIDS cases	1.23	[1.18,1.29]	0.76	93	U.S. 2002-2003
Serious crimes	1.16	[1.11, 1.18]	0.89	287	U.S. 2003
Total housing	1.00	[0.99,1.01]	0.99	316	U.S. 1990
Total employment	1.01	[0.99,1.02]	0.98	331	U.S. 2001
Household electrical consumption	1.00	[0.94,1.06]	0.88	377	Germany 2002
Household electrical consumption	1.05	[0.89,1.22]	0.91	295	China 2002
Household water consumption	1.01	[0.89,1.11]	0.96	295	China 2002
Gasoline stations	0.77	[0.74,0.81]	0.93	318	U.S. 2001
Gasoline sales	0.79	[0.73,0.80]	0.94	318	U.S. 2001
Length of electrical cables	0.87	[0.82,0.92]	0.75	380	Germany 2002
Road surface	0.83	[0.74,0.92]	0.87	29	Germany 2002

Data sources are shown in SI Text. CI, confidence interval; Adj-R², adjusted R²; GDP, gross domestic product.

PoCS, Vol. 1 @pocsvox Scaling

Scaling-at-large

Allometry Biology

Physics

People Money

Language

Technology

Specialization





Scaling in Cities:

Intriguing findings:

- Global supply costs scale sublinearly with N ($\beta < 1$).
 - Returns to scale for infrastructure.
- \clubsuit Total individual costs scale linearly with N (eta=1)
 - Individuals consume similar amounts independent of city size.
- Social quantities scale superlinearly with N ($\beta > 1$)
 - Creativity (# patents), wealth, disease, crime, ...

Density doesn't seem to matter...

Surprising given that across the world, we observe two orders of magnitude variation in area covered by agglomerations of fixed populations.

PoCS, Vol. 1 @pocsvox Scaling

Scaling-at-large

Allometry Biology

nysics

People

Money

Language

echnology

Specialization

References





少 Q № 69 of 106



"Urban scaling and its deviations:
Revealing the structure of wealth,
innovation and crime across cities"
Bettencourt et al.,
PLoS ONE, **5**, e13541, 2010. [5]

Comparing city features across populations:

- 💫 Cities = Metropolitan Statistical Areas (MSAs)
- Story: Fit scaling law and examine residuals
- Does a city have more or less crime than expected when normalized for population?
- Same idea as Encephalization Quotient (EQ).

PoCS, Vol. 1 @pocsvox Scaling

Scaling-at-large

Allometry Biology

Physics

nysics

People

Money

Language

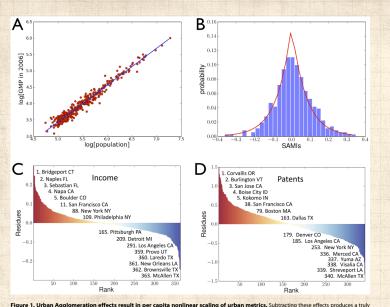
Technology

Specialization









local measure of urban dynamics and a reference scale for ranking cities. a) A typical superlinear scaling law (solid line): Gross Metropolitan Product of US MSAs in 2006 (red dots) vs. population; the slope of the solid line has exponent, $\beta = 1.126$ (95% C [1.101,1.149]). b) Histogram showing frequency of residuals, Solkl, see Eq. (21); the statistics of residuals is well described by a Laplace distribution (red line). Scale independent ranking (SAMIs) for US MSAs by c) personal income and d) patenting (red denotes above average performance, blue below). For more details see Text 51, Table 51 and Figure 51.

PoCS, Vol. 1 @pocsvox

Scaling

Scaling-at-large

Allometry Biology

Physics

People

Money

Language

chnology

Specialization







A possible theoretical explanation?



"The origins of scaling in cities" Luís M. A. Bettencourt. Science, **340**, 1438–1441, 2013. [3]

#sixthology

PoCS, Vol. 1 @pocsvox Scaling

Scaling-at-large

Allometry Biology

Physics

People

Money

Language

Technology

Specialization





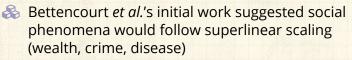


Non-simple scaling for death:



"Statistical signs of social influence on suicides"

Melo et al., Scientific Reports, **4**, 6239, 2014. [26]



- Homicide, traffic, and suicide [10] all tied to social context in complex, different ways.
- For cities in Brazil, Melo et al. show:
 - Homicide appears to follow superlinear scaling $(\beta = 1.24 \pm 0.01)$
 - Traffic accident deaths appear to follow linear scaling ($\beta = 0.99 \pm 0.02$)
 - Suicide appears to follow sublinear scaling. ($\beta = 0.84 \pm 0.02$)

PoCS, Vol. 1 @pocsvox Scaling

Scaling-at-large

Allometry Biology

Physics

Physics

People

Money

Language Technology

Specialization







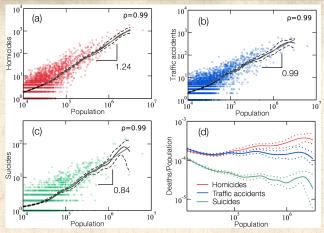


Figure 1 | Scaling relations for homicides, traffic accidents, and suicides for the year of 2009 in Brazil. The small circles show the total number of deaths by (a) homicides (red), (b) traffic accidents (blue), and (c) suicides (green) vs the population of each city. Each graph represents only one urban indicator, and the solid gray line indicate the best fit for a power-law relation, using OLS regression, between the average total number of deaths and the city size (population). To reduce the fluctuations we also performed a Nadaraya-Watson kernel regression^{17,18}. The dashed lines show the 95% confidence band for the Nadaraya-Watson kernel regression applied to the data on homicides in (a) reveals an allometric exponent $\beta = 1.24 \pm 0.01$, with a 95% confidence interval estimated by bootstrap. This is compatible with previous results obtained for U.S.* that also indicate a super-linear scaling relation with population and an exponent $\beta = 1.16$. Using the same procedure, we find $\beta = 0.99 \pm 0.02$ and 0.84 ± 0.02 for the numbers of deaths in traffic accidents (b) and suicides (c), respectively. The values of the Pearson correlation coefficients ρ associated with these scaling relations are shown in each plot. This non-linear behavior observed for homicides and suicides certainly reflects the complexity of human social relations and strongly suggests that the the topology of the social network plays an important role on the rate of these events. (d) The solid lines show the Nadaraya-Watson kernel regression rate of deaths (total number of deaths divided by the population of a city) for each urban indicator, namely, homicides (red), traffic accidents (blue), and suicides (green). The dashed lines represent the 95% confidence bands. While the rate of fatal traffic accidents remains approximately invariant, the rate of homicides systematically increases, and the rate of suicides decreases with population.

Dynamics (Brazil):


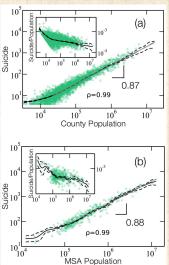


Figure 2 | Temporal evolution of allometric exponent β for homicides (red squares), deaths in traffic accidents (blue circles), and suicides (green diamonds). Time evolution of the power-law exponent β for each behavioral urban indicator in Brazil from 1992 to 2009. We can see that the non-linear behavior for homicides and suicides are robust for this 19 years period, and for the traffic accidents the exponent remain close to 1.0.

US data:



PoCS, Vol. 1 @pocsvox

Scaling

Scaling-at-large

Allometry Biology

Physics

People

Money

Language

Technology

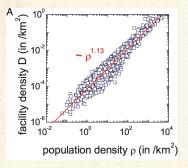
Specialization

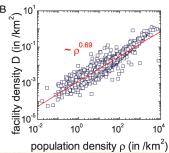






Density of public and private facilities:





 $\rho_{\rm fac} \propto \rho_{\rm pop}^{\alpha}$



Left plot: ambulatory hospitals in the U.S.



Right plot: public schools in the U.S.

PoCS, Vol. 1 @pocsvox Scaling

Scaling-at-large

Allometry Biology

Physics

People

Money

Language

Technology Specialization









"Pattern in escalations in insurgent and terrorist activity"

Johnson et al., Science Magazine, 333, 81-84, 2011. [16]

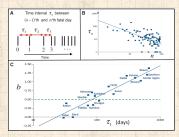
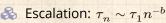


Fig. 1. (A) Schematic timeline of successive fatal days shown as vertical bars. \(\tau_1\) is the time interval between the first two fatal days, labeled 0 and 1. (B) Successive time intervals to between days with IED fatalities in the Afghanistan province of Kandahar (squares). On this log-log plot, the best-fit power-law progress curve is by definition a straight (blue) line with slope -b (b is an escalation rate). (C) The solid blue line shows best linear fit through progress-curve parameter values t₁ and b for individual Afghanistan provinces (blue squares) for all hostile fatalities (all coalition military fatalities attributed to insurgent activity). The green dashed line shows value b = 0.5, which is the situation in which there are no correlations. The subset of fatalities recorded in icasualties as "southern Afghanistan" is shown as a separate region because of their likely connection to operations near the Pakistan border



- b = scaling exponent(escalation rate)
- \mathbb{R} Interevent time τ_n between fatal attacks n-1 and n (binned by days)
- Learning curves organizations [36]
- More later on size distributions [9, 17, 6]

PoCS, Vol. 1 @pocsvox Scaling

Scaling-at-large

Allometry

Biology

People

Money

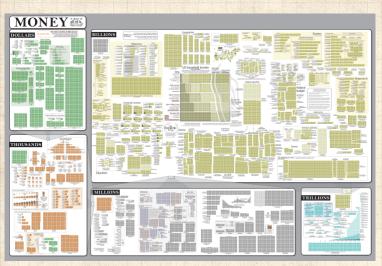
Language

Specialization









Explore the original zoomable and interactive version here: http://xkcd.com/980/2.

PoCS, Vol. 1 @pocsvox Scaling

Scaling-at-large

Allometry

Biology

Physics

People

Money

Language

Technology Specialization







Cleaning up the code that is English:



"Quantifying the evolutionary dynamics of language" 🖸

Lieberman et al., Nature, **449**, 713–716, 2007. [19]



- Exploration of how verbs with irregular conjugation gradually become regular over time.
- Comparison of verb behavior in Old, Middle, and Modern English.

PoCS, Vol. 1 @pocsvox Scaling

Scaling-at-large

Allometry

Biology

People

Money

Language

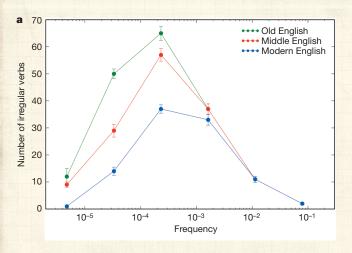
Technology Specialization

References





少 Q № 79 of 106



8

Universal tendency towards regular conjugation Rare verbs tend to be regular in the first place PoCS, Vol. 1 @pocsvox Scaling

Scaling-at-large

Allometry

Biology

Physics

People

Money

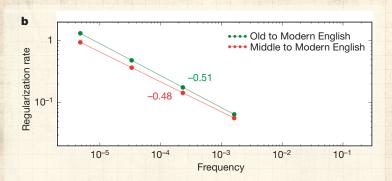
Language Technology

Specialization









Rates are relative.

The more common a verb is, the more resilient it is to change.

PoCS, Vol. 1 @pocsvox Scaling

Scaling-at-large

Allometry

Biology

Physics

People

Money

Language

Technology Specialization







Table 1 | The 177 irregular verbs studied

Frequency	Verbs	Regularization (%)	Half-life (yr) 38,800	
10-1-1	be, have	0		
10-2-10-1	come, do, find, get, give, go, know, say, see, take, think	0	14,400	
10-3-10-2	begin, break, bring, buy, choose, draw, drink, drive, eat, fall, fight, forget, grow, hang, help, hold, leave, let, lie, lose,	10	5,400	
	reach, rise, run, seek, set, shake, sit, sleep, speak, stand, teach, throw, understand, walk, win, work, write			
10-4-10-3	arise, bake, bear, beat, bind, bite, blow, bow, burn, burst, carve, chew, climb, cling, creep, dare, dig, drag, flee, float,	43	2,000	
	flow, fly, fold, freeze, grind, leap, lend, lock, melt, reckon, ride, rush, shape, shine, shoot, shrink, sigh, sing, sink, slide,			
	slip, smoke, spin, spring, starve, steal, step, stretch, strike, stroke, suck, swallow, swear, sweep, swim, swing, tear,			
10-5-10-4	wake, wash, weave, weep, weigh, wind, yell, yield bark, bellow, bid, blend, braid, brew, cleave, cringe, crow,	72	700	
10 -= 10	dive, drip, fare, fret, glide, gnaw, grip, heave, knead, low, milk, mourn, mow, prescribe, redden, reek, row, scrape,		700	
	seethe, shear, shed, shove, slay, slit, smite, sow, span, spurn, sting, stink, strew, stride, swell, tread, uproot, wade,			
10-6-10-5	warp, wax, wield, wring, writhe bide, chide, delve, flay, hew, rue, shrive, slink, snip, spew,	91	300	

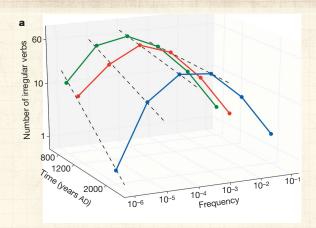
177 Old English irregular verbs were compiled for this study. These are arranged according to frequency bin, and in alphabetical order within each bin. Also shown is the percentage of verbs in each bin that have regularized. The half-life is shown in years. Verbs that have regularized are indicated in red. As we move down the list, an increasingly large fraction of the verbs are red; the frequencydependent regularization of irregular verbs becomes immediately apparent.



Red = regularized



 \Leftrightarrow Estimates of half-life for regularization ($\propto f^{1/2}$)



'Wed' is next to go.



-ed is the winning rule...



PoCS, Vol. 1 @pocsvox Scaling

Scaling-at-large

Allometry Biology

Physics People

Money

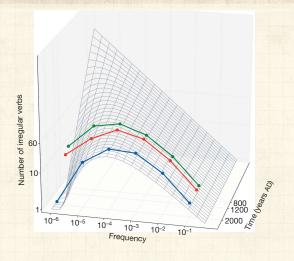
Language

Technology Specialization









Projecting back in time to proto-Zipf story of many tools.

PoCS, Vol. 1 @pocsvox Scaling

Scaling-at-large

Allometry

Biology

Physics

People Money

Language

Technology Specialization



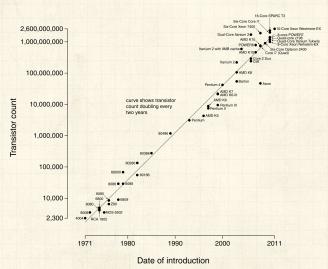






Moore's Law:

Microprocessor Transistor Counts 1971-2011 & Moore's Law



PoCS, Vol. 1 @pocsvox Scaling

Scaling-at-large

Allometry

Biology

Physics

People

Money

Language

Technology Specialization











"Factors affecting the costs of airplanes" T. P. Wright,
Journal of Aeronautical Sciences, **10**, 302–328, 1936. [36]





- Power law decay of cost with number of planes produced.
- "The present writer started his studies of the variation of cost with quantity in 1922."

PoCS, Vol. 1 @pocsvox Scaling

Scaling-at-large

Allometry Biology

Physics

People

Money

Language Technology

Specialization References







Scaling laws for technology production:

"Statistical Basis for Predicting Technological Progress" Nagy et al., PLoS ONE, 2013. [30]

 $\Re y_t$ = stuff unit cost; x_t = total amount of stuff made.

Wright's Law, cost decreases as a power of total stuff made: [36]

$$y_t \propto x_t^{-w}$$
.

Moore's Law ☑, framed as cost decrease connected with doubling of transistor density every two years: [29]

$$y_t \propto e^{-m\,t}.$$

Sahal's observation that Moore's law gives rise to Wright's law if stuff production grows exponentially: [31]

$$x_t \propto e^{gt}$$
.

Sahal + Moore gives Wright with w = m/g.

PoCS, Vol. 1 @pocsvox Scaling

Scaling-at-large

Allometry

Biology

Physics

People

Money

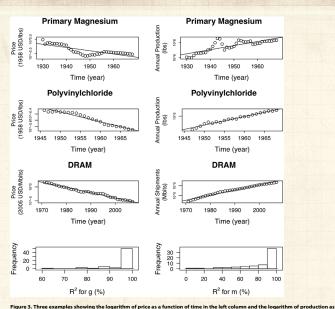
Language

Technology Specialization









A motion of time in the right column, based on industry-wide data. We have chosen these examples to be representative. The top row contains an example with one of the worst fit, the second row an example with an ent flow worst fit, the second row an example with an intermediate goodness of fit, and the third row one of the best examples. The fourth row of the figure shows histograms of R^2 values for fitting g and m for the G2 datasets.

PoCS, Vol. 1 @pocsvox Scaling

Scaling-at-large

Allometry

Biology

Physics

reopie

Money

Language

Technology Specialization







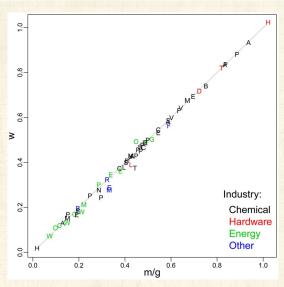

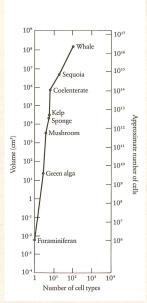


Figure 4. An illustration that the combination of exponentially increasing production and exponentially decreasing cost are equivalent to Wright's law. The value of the Wright parameter w is plotted against the prediction m/g based on the Sahal formula, where m is the exponent of cost reduction and g the exponent of the increase in cumulative production. doi:10.1371/journal.pone.0052669.g004

Size range (in grams) and cell differentiation:



 10^{-13} to 10^8 g, p. 3, McMahon and Bonner [25]



PoCS, Vol. 1 @pocsvox Scaling

Scaling-at-large Allometry

Biology

Physics

People

Money

Language Technology

Specialization







Scaling of Specialization:

"Scaling of Differentiation in Networks: Nervous Systems, Organisms, Ant Colonies, Ecosystems, Businesses, Universities, Cities, Electronic Circuits, and Legos" Changizi, McDannald, and Widders,

y = 85.441x - 102.12 $R^2 = 0.7316$ og # Lego piece types 200 100 v = 0.7092x + 0.2706 $R^2 = 0.9029$ 0 Log # Lego pieces Log # Lego pieces

J. Theor. Biol, 218, 215-237, 2002. [8]

Fig. 3. Log-log (base 10) (left) and semi-log (right) plots of the number of Lego piece types vs. the total number of parts in Lego structures (n = 391). To help to distinguish the data points, logarithmic values were perturbed by adding a random number in the interval [-0.05, 0.05], and non-logarithmic values were perturbed by adding a random number in the interval [-1, 1].



🙈 2012 wired.com write-up 🗹

PoCS, Vol. 1 @pocsvox Scaling

Scaling-at-large

Allometry

Biology

People

Money

Language Technology

Specialization







$C \sim N^{1/d}$, $d \ge 1$:

& C = network differentiation = # node types.

& Low d: strongly specialized parts.

High *d*: strongly combinatorial in nature, parts are reused.

& Claim: Natural selection produces high d systems.

Claim: Engineering/brains produces low d systems.

Scaling-at-large

Allometry Biology

Physics People

Money

Language

Technology

Specialization References







TABLE 1 Summary of results*

Summary of results												
Network	Node	No. data points	Range of log N	Log-log R ²	Semi-log R ²	Ppower/Plug	Relationship between C and N	Comb. degree	Exponent v for type-net scaling	Figure in text		
Selected networks Electronic circuits	Component	373	2.12	0.747	0.602	0.05/4e-5	Power law	2.29	0.92	2		
Legos™	Piece	391	2.65	0.903	0.732	0.09/1e-7	Power law	1.41		3		
Businesses												
military vessels	Employee	13	1.88	0.971	0.832	0.05/3e-3	Power law	1.60		4		
military offices	Employee	8	1.59	0.964	0.789	0.16/0.16	Increasing	1.13	-	4		
universities	Employee	9	1.55	0.786	0.749	0.27/0.27	Increasing	1.37		4		
insurance co.	Employee	52	2.30	0.748	0.685	0.11/0.10	Increasing	3.04		4		
Universities												
across schools	Faculty	112	2.72	0.695	0.549	0.09/0.01	Power law	1.81	100 - No. 100 - 10	5		
history of Duke	Faculty	46	0.94	0.921	0.892	0.09/0.05	Increasing	2.07		5		
Ant colonies												
caste = type	Ant	46	6.00	0.481	0.454	0.11/0.04	Power law	8.16	10-11-12-12-12-12-12-12-12-12-12-12-12-12-	6		
size range = type	Ant	22	5.24	0.658	0.548	0.17/0.04	Power law	8.00	- T	6		
Organisms	Cell	134	12.40	0.249	0.165	0.08/0.02	Power law	17.73		7		
Neocortex	Neuron	10	0.85	0.520	0.584	0.16/0.16	Increasing	4.56		9		
Competitive networks Biotas	Organism						Power law	≈3	0.3 to 1.0			
Cities	Business	82	2.44	0.985	0.832	0.08/8e-8	Power law	1.56		10		

^{*(1)} The kind of network, (2) what the nodes are within that kind of network, (3) the number of data points, (4) the logarithmic range of network sizes N (i.e. log(N_{max}/N_{mi})), (5) the log-log correlation, (6) the semi-log correlation, (7) the serial-dependence probabilities under, respectively, power-law and logarithmic models. (8) the empirically determined best-fit relationship to the between differentiation C and organizations use N (if one of the two models can be refuled with p = 0.03; otherwise we just surf-increasing." to denote that neither model can be rejected, (9) the combinatorial degree (i.e. the inverse of the best-fit slope of a log-log lot of C versus N), (10) the scaling exponent for how quickly the dege-degree δ scales with type-network size C (in those pleases for which data exist), (10) figuie in this text where the plots are presented. Values for biots represent the broad trend from the literature.

PoCS, Vol. 1 @pocsvox Scaling

Scaling-at-large

Allometry Biology

olology

Physics

People

Money Language

Technology

Specialization References







Shell of the nut:

- Scaling is a fundamental feature of complex systems.
- Basic distinction between isometric and allometric scaling.
- 🙈 Powerful envelope-based approach: Dimensional analysis.
- "Oh yeah, well that's just dimensional analysis" said the [insert your own adjective] physicist.
- Tricksiness: A wide variety of mechanisms give rise to scalings, both normal and unusual.

Scaling-at-large

Allometry

Biology

Physics

People

Money

Language

Technology

Specialization References









References I

PoCS, Vol. 1 @pocsvox Scaling

[1] J. L. Aragón, G. G. Naumis, M. Bai, M. Torres, and P. K. Maini.

Turbulent luminance in impassioned van Gogh paintings.

J. Math. Imaging Vis., 30:275–283, 2008. pdf

[2] G. I. Barenblatt.
Scaling, self-similarity, and intermediate
asymptotics, volume 14 of Cambridge Texts in
Applied Mathematics.
Cambridge University Press, 1996.

[3] L. M. A. Bettencourt.

The origins of scaling in cities.

Science, 340:1438–1441, 2013. pdf

Scaling-at-large

Allometry

Biology

Physics

People

Money

Language

Technology Specialization





References II

[4] L. M. A. Bettencourt, J. Lobo, D. Helbing, Kühnhert, and G. B. West. Growth, innovation, scaling, and the pace of life in cities.

Proc. Natl. Acad. Sci., 104(17):7301–7306, 2007. pdf

[5] L. M. A. Bettencourt, J. Lobo, D. Strumsky, and G. B. West. Urban scaling and its deviations: Revealing the structure of wealth, innovation and crime across cities.

PLoS ONE, 5:e13541, 2010. pdf

[6] J. C. Bohorquez, S. Gourley, A. R. Dixon, M. Spagat, and N. F. Johnson. Common ecology quantifies human insurgency. Nature, 462:911–914, 2009. pdf PoCS, Vol. 1 @pocsvox Scaling

Scaling-at-large

Allometry

Biology

Physics

People

Money

Language

Technology Specialization

References





少 Q ← 96 of 106

References III

[7] E. Buckingham.
On physically similar systems: Illustrations of the use of dimensional equations.
Phys. Rev., 4:345–376, 1914, pdf

[8] M. A. Changizi, M. A. McDannald, and D. Widders. Scaling of differentiation in networks: Nervous systems, organisms, ant colonies, ecosystems, businesses, universities, cities, electronic circuits, and Legos.

J. Theor. Biol, 218:215-237, 2002. pdf

[9] A. Clauset, M. Young, and K. S. Gleditsch. On the Frequency of Severe Terrorist Events. Journal of Conflict Resolution, 51(1):58–87, 2007. pdf PoCS, Vol. 1 @pocsvox Scaling

Scaling-at-large

Allometry

Biology

Physics

People

Money

Language Technology

Specialization





References IV

PoCS, Vol. 1 @pocsvox Scaling

[10] E. Durkheim. Suicide: A study in sociology. Free Press, 2005. Reissue edition (February 1, 1997).

[11] G. Galilei. Dialogues Concerning Two New Sciences. Kessinger Publishing, 2010. Translated by Henry Crew and Alfonso De Salvio.

[12] M. R. Hirt, W. Jetz, B. C. Rall, and U. Brose. A general scaling law reveals why the largest animals are not the fastest.

Nature Ecology & Evolution, 1:1116, 2017. pdf ☑

Scaling-at-large

Allometry

Biology

Physics

People

Money

Language

Technology Specialization







References V

[13] R. E. Horton.

Erosional development of streams and their drainage basins; hydrophysical approach to quatitative morphology.

Bulletin of the Geological Society of America, 56(3):275-370, 1945. pdf

[14] H. E. Hurst. Long term storage capacity of reservoirs. Transactions of the American Society of Civil Engineers, 116:770-808, 1951.

[15] J. S. Huxley and G. Teissier. Terminology of relative growth. Nature, 137:780-781, 1936. pdf PoCS, Vol. 1 @pocsvox Scaling

Scaling-at-large

Allometry

Biology

Physics

People

Money

Language

Technology

Specialization







References VI

[16] N. Johnson, S. Carran, J. Botner, K. Fontaine, N. Laxague, P. Nuetzel, J. Turnley, and B. Tivnan. Pattern in escalations in insurgent and terrorist activity. Science Magazine, 333:81-84, 2011. pdf

[17] N. F. Johnson, M. Spagat, J. A. Restrepo, O. Becerra, J. C. Bohorquez, N. Suarez, E. M. Restrepo, and R. Zarama. Universal patterns underlying ongoing wars and terrorism, 2006. pdf

[18] S. Levin. The problem of pattern and scale in ecology. Ecology, 73(6):1943-1967, 1992. . pdf

PoCS, Vol. 1 @pocsvox Scaling

Scaling-at-large

Allometry

Biology

Physics

People

Money

Language Technology

Specialization







References VII

[19] E. Lieberman, J.-B. Michel, J. Jackson, T. Tang, and M. A. Nowak.

Quantifying the evolutionary dynamics of language.

Nature, 449:713-716, 2007. pdf

- [20] R. H. MacArthur and E. O. Wilson. An equilibrium theory of insular zoogeography. Evolution, 17:373-387, 1963. pdf
- [21] B. B. Mandelbrot. How long is the coast of britain? statistical self-similarity and fractional dimension. Science, 156(3775):636-638, 1967. pdf
- [22] B. B. Mandelbrot. Fractals: Form, Chance, and Dimension. Freeman, San Francisco, 1977.

PoCS, Vol. 1 @pocsvox Scaling

Scaling-at-large

Allometry

Biology

Physics

People

Money

Language

Technology

Specialization

References





20 € 101 of 106

References VIII

[23] B. B. Mandelbrot. The Fractal Geometry of Nature. Freeman, San Francisco, 1983.

[24] T. McMahon. Size and shape in biology. Science, 179:1201-1204, 1973. pdf

[25] T. A. McMahon and J. T. Bonner. On Size and Life. Scientific American Library, New York, 1983.

[26] H. P. M. Melo, A. A. Moreira, É. Batista, H. A. Makse, and J. S. Andrade. Statistical signs of social influence on suicides. Scientific Reports, 4:6239, 2014. pdf

PoCS, Vol. 1 @pocsvox Scaling

Scaling-at-large

Allometry

Biology

Physics

People

Money

Language

Technology

Specialization





References IX

[27] N. Meyer-Vernet and J.-P. Rospars. How fast do living organisms move: Maximum speeds from bacteria to elephants and whales. American Journal of Physics, pages 719–722, 2015. pdf 🖸

[28] J.-B. Michel, Y. K. Shen, A. P. Aiden, A. Veres, M. K. Gray, T. G. B. Team, J. P. Pickett, D. Hoiberg, D. Clancy, P. Norvig, J. Orwant, S. Pinker, M. A. Nowak, and E. A. Lieberman. Quantitative analysis of culture using millions of digitized books.

Science Magazine, 2010. pdf

[29] G. E. Moore. Cramming more components onto integrated circuits. Electronics Magazine, 38:114-117, 1965.

PoCS, Vol. 1 @pocsvox Scaling

Scaling-at-large

Allometry Biology

Physics

People

Money

Language Technology

Specialization

References







20 € 103 of 106

References X

PoCS, Vol. 1 @pocsvox Scaling

[30] B. Nagy, J. D. Farmer, Q. M. Bui, and J. E. Trancik. Statistical basis for predicting technological progress. PloS one, 8(2):e52669, 2013. pdf

[31] D. Sahal. A theory of progress functions. AIIE Transactions, 11:23-29, 1979.

[32] S. Savaglio and V. Carbone. Scaling in athletic world records. Nature, 404:244, 2000. pdf

[33] A. Shingleton. Allometry: The study of biological scaling. Nature Education Knowledge, 1:2, 2010.

Scaling-at-large

Allometry

Biology

Physics

People

Money

Language

Technology

Specialization





References XI

PoCS, Vol. 1 @pocsvox Scaling

[34] A. J. Tatem, C. A. Guerra, P. M. Atkinson, and S. I. Hay.

Athletics: Momentous sprint at the 2156 Olympics?

Nature, 431(7008):525-525, 2004. pdf

[35] C. Tomasetti and B. Vogelstein.

Variation in cancer risk among tissues can be explained by the number of stem cell divisions.

Science, 347:78–81, 2015. pdf

[36] T. P. Wright.

Factors affecting the costs of airplanes.

Journal of Aeronautical Sciences, 10:302–328,

1936. pdf♂

Scaling-at-large

Allometry

Biology

Physics

People

Money

Language

Technology Specialization





References XII

PoCS, Vol. 1 @pocsvox Scaling

[37] K. Zhang and T. J. Sejnowski.

A universal scaling law between gray matter and white matter of cerebral cortex.

Proceedings of the National Academy of Sciences, 97:5621-5626, 2000. pdf

Scaling-at-large

Allometry

Biology

Physics

People

Money Language

Technology

Specialization





