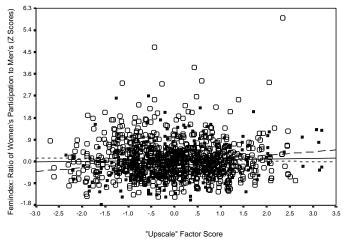
FIGURE X-O

Community Life Factors and Women's Participation

Plot 1 Women's Participation by "Upscale" Factor Score

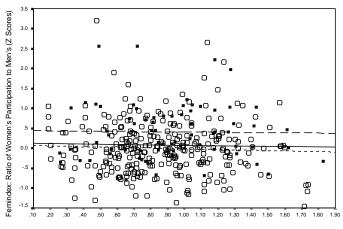




All meetings Night Meetings @ Day Meetings &

Plot 2 Women's Participation by Community Culture Shock

359 Town Meetings 1987 - 1992

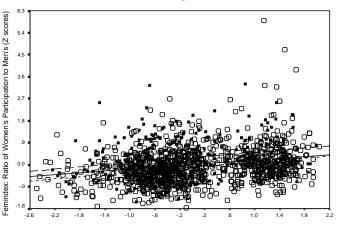


All meetings Meetings in towns of <450 registered Meetings in towns of ≥ 450 registered voters

Culture Shock: Loss of Farmers and Native Vermonters; Gain in Population

Plot 3 Women's Participation by the Sanders' Factor Score

1376 Town Meetings 1970 - 1998



All meetings Meetings in towns of <450 registered Meetings in towns of voters

Sanders' Factor Score