

Student Affairs Committee
Minutes
427a Waterman
March 9, 2017

Present Kenneth Allen (CNHS), David Brandt (SGA), Jeffrey Hughes\* (RSENR), William

Louisos (CEMS), Jane Molofsky (CALS), Jennifer Prue (CESS), Martin Thaler (CAS),

Cathy Paris (FS President)

**Absent** Zail Berry (COM), Hillary Brown (GSS) Thomas Chittenden (GSB), Dan DeSanto

(LIB), Don Loeb (CAS), Kristen Pierce (COM), Omar Oyarzabal (EXT)

**Guests** Stacey Kostell, Brian Reed, Annie Stevens, Beth Wiser

Co-Chair Jennifer Prue called the meeting to order at 8:37 in Waterman 427a.

- 1. Minutes. The minutes of January 19, 2017 and February 9, 2017, approved as written.
- 2. Admissions, Stacey Kostell and Beth Wiser.
  - A. International Students, Presentation by Stacey Kostell and Beth Wiser.



# International student pipelines

#### **Direct Admission**

- 25-40 new FTFY
- · High TOEFL
- Country diversity
- Most competitive
- Travel to ~27 countries

#### **Global Gateway**

- 150 new transfers
- Meet transfer admission requirements
- Proven performance (ave UVM GPA: ~3.0)

#### **USPP**

- 20 new transfers
- 3.0 required for admission

### Fall 2016 USPP Enrollment by College

College/School	New USPP Transfers	Total USPP Enrolled
CALS	1	6
RSENR	0	0
CAS	3	12
GSB	5	11
CEMS	8	33
CESS	1 2	1
CNHS	2	4
Total	20	67
900	8.5.20	
20		
d's		

#### Fall 2016 Global Gateway Program Enrollment

College/School	New GGP Transfers	Total GGP Enrolled
CALS	9	26
RSENR	4	7
CAS	39	97
GSB	34	107
CEMS	31	81
CESS	3	9
CNHS	0	4
Total	120	331

# Challenges

- Competition for international students
- Reliance on rankings to select colleges
- Location
- Focus on quality status and diversity

# Opportunities

- Successful students, pipeline for future enrollment
- Students are interested in a variety of academic programs
- UVM Global Gateway Program

The University is working with Institutional Research on looking at success rates of international students. They will have a much better understanding by April when they present at the Faculty Senate meeting. These students tend to do better in classes that rely less on language skills.

What are things needed for international students?

How can faculty manage feedback on the international students?

- Have contacts for faculty to use when they experience individual cases.
- Getting information out to those who need it in a timely manner.
- Add individual cases into the data research so there is a broader clearer picture.
- Faculty working with international students need support.

What are things needed for international students?

- Find ways to incorporate international students on campus, both socially and in classes.
- Provide students with vocabulary needed for classes before the class starts.
- Referring students to the writing center.
- Working on the transition part of moving on from GGP.
- Pairing international and domestic students, it does exist on campus as a "buddy program," add more structure?

Understanding that codes of ethics may be different between cultures.

**B.** Vermont Students, presentation by Stacey Kostell.



# Admissions Policies

### Minimum Entrance Requirements

- · Four years of English
- · Three years of mathematics Algebra I, Algebra II and geometry (or equivalents)
- · Three years of a natural or physical science, including a laboratory science
- · Three years of social sciences
- · Two years of the same foreign language

#### Minimum Entrance Requirements - College/School

GSB: Requires additional math

CAS: Recommends additional coursework

CEMS: Requires additional math and science for some majors

CNHS: Requires additional math and science for some majors

CALS: Requires additional math and science for some majors

RSENR: Requires additional math and science

CESS: Requires additional math and science for some majors

#### **Admissions Targets** 140 145 140 173 155 RSENR 217 175 325 105 117 116 110 106 CEMS CESS 2310 2400 2330 2496 2450 CNHS CALS RSENR 15 20 22 20 75 75 40 62 CEMS CESS 450

#### Vermont Application Trends

		Vermont			
Semester	# Applicants	Admit %	# Admits	Yield %	# Enrolls
Fall 2007	2,086	72.9%	1,521	41.7%	635
Fall 2008	2,107	71.2%	1,500	42.0%	630
Fall 2009	2,103	74.0%	1,557	41.4%	644
Fall 2010	2,133	70.0%	1,494	40.3%	602
Fall 2011	2,071	74.7%	1,548	41.3%	640
Fall 2012	2,263	69.8%	1,580	34.2%	541
Fall 2013	2,143	73.1%	1,567	38.5%	603
Fall 2014	2,219	66.9%	1,484	36.8%	546
Fall 2015	2,218	64.2%	1,423	33.7%	479
Fall 2016	2,180	63.8%	1,391	37.7%	524

# **Out-of-State Application Trends**

		Out-of-	State		
Semester	# Applicants	Admit %	# Admits	Yield %	# Enrolls
Fall 2007	16,728	69.1%	11,558	15.7%	1,815
Fall 2008	18,955	64.1%	12,151	15.1%	1,838
Fall 2009	20,262	70.6%	14,299	13.8%	1,975
Fall 2010	20,184	70.6%	14,258	13.1%	1,870
Fall 2011	20,271	75.4%	15,293	11.7%	1,783
Fall 2012	19,545	77.4%	15,136	12.1%	1,831
Fall 2013	20,238	78.0%	15,790	12.0%	1,892
Fall 2014	22,014	74.1%	16,313	10.8%	1,764
Fall 2015	23,057	71.5%	16,484	11.7%	1,921
Fall 2016	20,296	69.5%	14,104	14.0%	1,972



# Outreach to

- Vermonters
  Visit every Vermont high school annually
- Vermont reception for VT residents at
- Admitted Student Reception (ASV) for Vermonters
- Research Vermont for high achieving Vermont juniors
- Upward Bound Sophomore Summit Three for All bus tour for HS freshmen and sophomores
- · Annual school counselor breakfasts/lunches across the state
- · Vermont college fair



# Outreach to Vermonters Green and Gold scholarship

- **Catamount Commitment**
- Competitive financial aid
- · Programs with Community College of Vermont
- · Waive application fee for early action Vermont applicants
- Participation in College Pathways Programs hosted by VSAC
- Visit to schools with international populations

# Admissions and Recruitment Overview

Stacey Kostell, VP for Enrollment Management Student Affairs Committee, Faculty Senate November 2016



#### President's Strategic Action Plan

#### Implement a new Enrollment Management Plan that

- · Recruits and supports transfer students
- Increases international student undergraduate enrollment to approximately 5% to 7% (from the present 1%) by creating a new recruitment and "student preparation pathway" plan
- Continues to annually value and promote domestic student diversity

## President's Strategic Action Plan

#### Implement a new Enrollment Management Plan that

- Designs and offers graduate education programs in a way that ensures an optimal size, scale, and scope of the Graduate College consistent with and supportive of the "vision statement" of the University
- Broadens student recruitment efforts outside the present, targeted geographic market to offset the effects of regional demographic trends
- Increases the number of applications, selectivity, and yield for a well-prepared, diverse entering class
- Rebalances the student-faculty ratio in order to enhance instruction and advising



# ACADEMIC EXCELLENCE GOAL #7

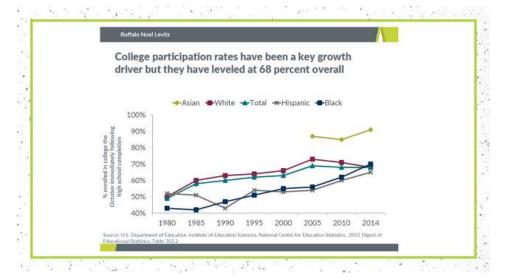
Increase domestic diversity & grow international student enrollment across the University

# Undergraduate Enrollment 2007 vs. 2016

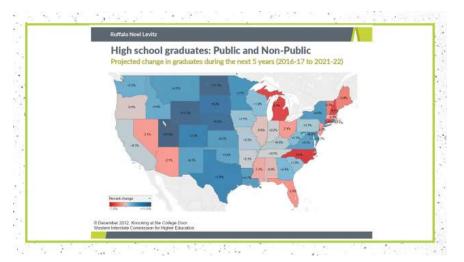
	2007	2016
Total Enrollment	9,454	10,267
Percent Vermont	35%	28%
Percent Female	55%	57%
Percent ALANA	7%	11%
Percent International	0.5%	5.2%
FTFY Retention Rate	85.6%	86.4%
4-Year Graduate Rate	57%	64%

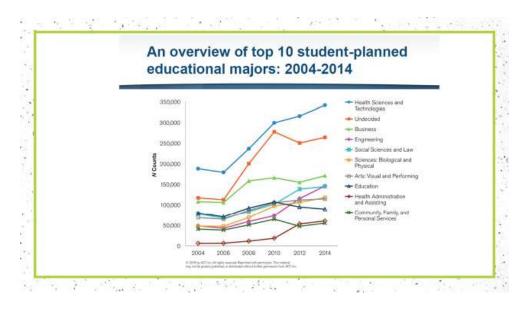
# Major National Trends

- College participation rates slow
- Demographic shifts
- Student academic interest









There is a perception on campus that out of state students are admitted over Vermont students. This belief is based on the out of state students paying higher tuition. That is not the case and it is the role of the SAC to make sure that faculty on campus knows this.

Vermont has one of the highest graduation rates in the country however; it also has one of the lowest rates of students going to college. This combined with the decrease of population in graduating seniors makes admitting Vermont students a challenge. The University of Vermont is working on ways to attract Vermont seniors and transfer students to the University of Vermont while maintain high academic standards.

- **3. Advising Software.** Stacey Kostell discussed the universities need for advising and retention software. Sharing information for advising is a necessity. There are communication and analytical needs. Stacey is looking for a member of the SAC to work with this group on finding appropriate software. Jennifer Prue will send out an invitation to the whole committee via e-mail to get a representative to work with this group.
- **4. Third Party Vendor.** The committee did not have time to discuss this topic. It will be included on the April agenda.
- **5. First Year Experience**. Jennifer Prue reported that the FYE committee continues to work on the FYE model. She will report to the SAC on the April agenda.
- **6.** New Business. There was no new business at this time.

The SAC meeting adjourned at 10:07am