Headspace Partner Family Plan

Invitation and enrollment flow

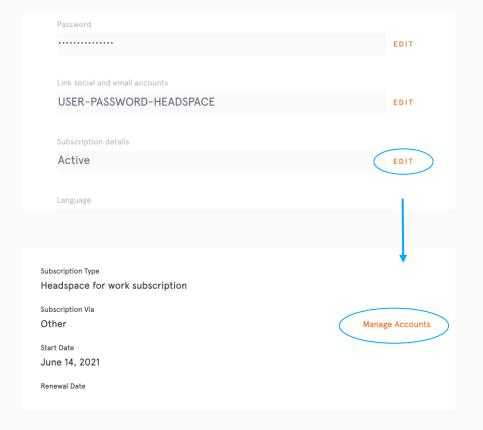




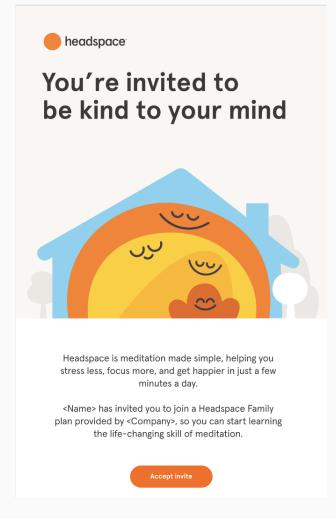
Existing employee members can access this page by going to:

https://www.headspace.com/family/manage

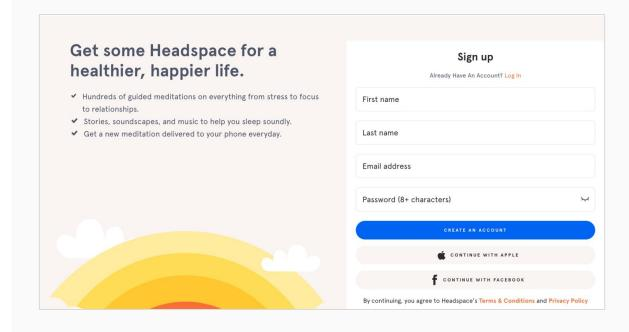
They can also access it on the Accounts tab of my.headspace.com. Once there, they will choose 'Edit' next to Subscription details and then 'Manage Accounts.'



Friends and family will receive an email inviting them to enroll.



The invite will bring them to the sign-up page where they can create an account, or log in to an existing one.



After signing in, friends and family members will choose 'Accept invite' to join your organization's Partner Family Plan.



Once enrolled, friends and family will be prompted to download the Headspace app on iOS or Android.

