Data from our man Zipf

Last updated: 2023/08/22, 11:48:25 EDT

Principles of Complex Systems, Vols. 1, 2, & 3D CSYS/MATH 6701, 6713, & a pretend number, 2023–2024| @pocsvox

Prof. Peter Sheridan Dodds | @peterdodds

Computational Story Lab | Vermont Complex Systems Center Santa Fe Institute | University of Vermont



























The PoCSverse Data from our

Zipfian empirics

Yet more Zipfian

References

man Zipf

These slides are brought to you by:



The PoCSverse Data from our man Zipf 2 of 40

Zipf in brief
Zipfian empirics

Yet more Zipfian Empirics



These slides are also brought to you by:

Special Guest Executive Producer



☑ On Instagram at pratchett_the_cat

The PoCSverse Data from our man Zipf 3 of 40 Zipf in brief

Zipfian empirics

Yet more Zipfian Empirics



Outline

Zipf in brief

Zipfian empirics

Yet more Zipfian Empirics

References

The PoCSverse Data from our man Zipf 4 of 40 Zipf in brief

Zipfian empirics

Yet more Zipfian Empirics



In brief:



🚓 Zipf 🗹 (1902–1950) was a linguist at Harvard, specializing in Chinese languages.

The PoCSverse Data from our man Zipf 5 of 40

Zipf in brief

Zipfian empirics

Yet more Zipfian **Empirics**



In brief:

Zipf ☑ (1902–1950) was a linguist at Harvard, specializing in Chinese languages.

Unusual passion for statistical analysis of texts.

The PoCSverse Data from our man Zipf 5 of 40

Zipf in brief

Zipfian empirics

Yet more Zipfian Empirics



In brief:

Zipf (1902–1950) was a linguist at Harvard, specializing in Chinese languages.

🙈 Unusual passion for statistical analysis of texts.

Studied human behavior much more generally ...

The PoCSverse Data from our man Zipf 5 of 40

Zipf in brief

Zipfian empirics

Yet more Zipfian Empirics



In brief:

Zipf ☑ (1902–1950) was a linguist at Harvard, specializing in Chinese languages.

Unusual passion for statistical analysis of texts.

Studied human behavior much more generally ...

Zipf's masterwork:

"Human Behavior and the Principle of Least Effort" Addison-Wesley, 1949 Cambridge, MA^[2] The PoCSverse Data from our man Zipf 5 of 40

Zipf in brief
Zipfian empirics

Yet more Zipfian



In brief:

Zipf ☑ (1902–1950) was a linguist at Harvard, specializing in Chinese languages.

Unusual passion for statistical analysis of texts.

Studied human behavior much more generally ...

Zipf's masterwork:

"Human Behavior and the Principle of Least Effort" Addison-Wesley, 1949 Cambridge, MA^[2]

The PoCSverse Data from our man Zipf 5 of 40

Zipf in brief

Zipfian empirics

Yet more Zipfian Empirics



In brief:

Zipf ☑ (1902–1950) was a linguist at Harvard, specializing in Chinese languages.

Unusual passion for statistical analysis of texts.

Studied human behavior much more generally ...

Zipf's masterwork:

"Human Behavior and the Principle of Least Effort" Addison-Wesley, 1949 Cambridge, MA^[2]

🙈 Bonus 'word' word: Glossolalia. 🗹

The PoCSverse Data from our man Zipf 5 of 40

Zipf in brief

Zipfian empirics

Yet more Zipfian Empirics



Human Behavior/Principle of Least Effort:

The PoCSverse Data from our man Zipf 6 of 40

Zipf in brief
Zipfian empirics

Yet more Zipfian Empirics

References

From the Preface—

Nearly twenty-five years ago it occurred to me that we might gain considerable insight into the mainsprings of human behavior if we viewed it purely as a natural phenomenon like everything else in the universe, ...



Human Behavior/Principle of Least Effort:

The PoCSverse Data from our man Zipf 6 of 40

Zipf in brief
Zipfian empirics

Yet more Zipfian Empirics

References

From the Preface—

Nearly twenty-five years ago it occurred to me that we might gain considerable insight into the mainsprings of human behavior if we viewed it purely as a natural phenomenon like everything else in the universe, ...

And-

... the expressed purpose of this book is to establish The Principle of Least Effort as the primary principle that governs our entire individual and collective behavior ...



The Principle of Least Effort:

Zipf's framing (p. 1):

"... a person in solving his immediate problems will view these against the background of his probable future problems as estimated by himself."

The PoCSverse Data from our man Zipf 7 of 40

Zipf in brief
Zipfian empirics

Yet more Zipfian

Empirics References



The Principle of Least Effort:

Zipf's framing (p. 1):

"... a person in solving his immediate problems will view these against the background of his probable future problems as estimated by himself."

"... he will strive ... to minimize the *total work* that he must expend in solving *both* his immediate problems *and* his probable future problems."

The PoCSverse Data from our man Zipf 7 of 40

Zipf in brief
Zipfian empirics

Yet more Zipfian Empirics



The Principle of Least Effort:

Zipf's framing (p. 1):

"... a person in solving his immediate problems will view these against the background of his probable future problems as estimated by himself."

"... he will strive ... to minimize the *total work* that he must expend in solving *both* his immediate problems *and* his probable future problems."

"[he will strive to] minimize the *probable average rate of his work-expenditure...*"

The PoCSverse Data from our man Zipf 7 of 40

Zipf in brief
Zipfian empirics

Yet more Zipfian Empirics



Rampaging research

Within Human Behavior and the Principle of Least Effort:

- City sizes
- # retail stores in cities
- # services (barber shops, beauty parlors, cleaning,
- # people in occupations
- # one-way trips in cars and trucks vs. distance

new items by dateline

- weight moved between cities by rail
- # telephone messages between cities
- # people moving vs. distance
- # marriages vs. distance

The PoCSverse Data from our man Zipf 8 of 40

Zipf in brief

Zipfian empirics Yet more Zipfian



Rampaging research

Within Human Behavior and the Principle of Least Effort:

City sizes

retail stores in cities

services (barber shops, beauty parlors, cleaning, ...)

people in occupations

one-way trips in cars and trucks vs. distance

new items by dateline

weight moved between cities by rail

telephone messages between cities

people moving vs. distance

marriages vs. distance

The PoCSverse Data from our man Zipf 8 of 40

Zipf in brief
Zipfian empirics

Yet more Zipfian

References

Observed general dependency of 'interactions' between cities A and B on $P_A P_B / D_{AB}$ where P_A and P_B are population size and D_{AB} is distance between A and B.



Rampaging research

Within Human Behavior and the Principle of Least Effort:

City sizes

retail stores in cities

services (barber shops, beauty parlors, cleaning, ...)

people in occupations

one-way trips in cars and trucks vs. distance

new items by dateline

weight moved between cities by rail

telephone messages between cities

people moving vs. distance

marriages vs. distance

The PoCSverse Data from our man Zipf 8 of 40

Zipf in brief
Zipfian empirics

Yet more Zipfian Empirics

References

 $\ \, \bigotimes$ Observed general dependency of 'interactions' between cities A and B on P_AP_B/D_{AB} where P_A and P_B are population size and D_{AB} is distance between A and $B. \Rightarrow$ 'Gravity Law.'





(f = frequency, r = rank).

TABLE 2-1 Arbitrary Ranks with Frequencies

in James Joyce's Ulysses (Hanley Index)				
Rank (r)	II Frequency (f)	Product of I and II (r × f = C)	IV Theoretical Length of Ulysses $(C \times 10)$	
10	2,653	26,530	265,500	
20	1,311	26,220	262,200	
30	926	27,780	277,800	
40	717	28,680	286,800	
50	556	27,800	278,800	
100	265	26,500	265,000	
200	133	26,600	266,000	
300	84	25,200	252,000	
400	62	24,800	248,000	
500	50	25,000	250,000	
1,000	26	26,000	260,000	
2,000	12	24,000	240,000	
3,000	8	24,000	240,000	
4,000	6	24,000	240,000	
5,000	5	25,000	250,000	
10,000	2	20,000	200,000	
20,000	1	20,000	200,000	
29,899	1	29,899	298,990	

The PoCSverse Data from our man Zipf 9 of 40

Zipf in brief

Zipfian empirics

Yet more Zipfian **Empirics**



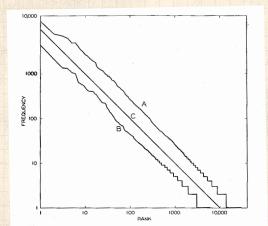


Fig. 2-1. The rank-frequency distribution of words. (A) The James Joyce data; (B) the Eldridge data; (C) ideal curve with slope of negative unity.

The PoCSverse Data from our man Zipf 10 of 40

Zipf in brief

Zipfian empirics

Yet more Zipfian Empirics



Forces of Unification and Diversification:

& Easiest for the speaker to use just one word.

The PoCSverse Data from our man Zipf 11 of 40 Zipf in brief

Zipfian empirics

Yet more Zipfian Empirics



Forces of Unification and Diversification:

& Easiest for the speaker to use just one word.

Zipf uses the analogy of tools: one tool for all tasks.

The PoCSverse Data from our man Zipf 11 of 40

Zipf in brief

Zipfian empirics

Yet more Zipfian Empirics



Forces of Unification and Diversification:

& Easiest for the speaker to use just one word.

Zipf uses the analogy of tools: one tool for all tasks.

Optimal for listener if all pieces of information correspond to different words (or morphemes). The PoCSverse Data from our man Zipf 11 of 40

Zipfian empirics

Yet more Zipfian Empirics



Forces of Unification and Diversification:

& Easiest for the speaker to use just one word.

Zipf uses the analogy of tools: one tool for all tasks.

Optimal for listener if all pieces of information correspond to different words (or morphemes).

Analogy: a specialized tool for every task.

The PoCSverse Data from our man Zipf 11 of 40

Zipi ili bilei

Zipfian empirics

Yet more Zipfian Empirics



Forces of Unification and Diversification:

- 🙈 Easiest for the speaker to use just one word.
 - Encoding is simple but decoding is hard
- Zipf uses the analogy of tools: one tool for all tasks.
- Optimal for listener if all pieces of information correspond to different words (or morphemes).
- Analogy: a specialized tool for every task.

The PoCSverse Data from our man Zipf 11 of 40

Zipi ili bi le

Zipfian empirics

Yet more Zipfian Empirics



Forces of Unification and Diversification:

- & Easiest for the speaker to use just one word.
 - Encoding is simple but decoding is hard
- Zipf uses the analogy of tools: one tool for all tasks.
- Optimal for listener if all pieces of information correspond to different words (or morphemes).
- Analogy: a specialized tool for every task.
 - Decoding is simple but encoding is hard

The PoCSverse Data from our man Zipf 11 of 40

Zipi ili brie

Zipfian empirics

Yet more Zipfian Empirics



Forces of Unification and Diversification:

Easiest for the speaker to use just one word.

Encoding is simple but decoding is hard

Zipf uses the analogy of tools: one tool for all tasks.

Optimal for listener if all pieces of information correspond to different words (or morphemes).

Analogy: a specialized tool for every task.

Decoding is simple but encoding is hard

Zipf thereby argues for a tension that should lead to an uneven distribution of word usage. The PoCSverse Data from our man Zipf 11 of 40

Zipt in br

Zipfian empirics

Yet more Zipfian Empirics



Forces of Unification and Diversification:

🙈 Easiest for the speaker to use just one word.

Encoding is simple but decoding is hard

Zipf uses the analogy of tools: one tool for all tasks.

Optimal for listener if all pieces of information correspond to different words (or morphemes).

Analogy: a specialized tool for every task.

Decoding is simple but encoding is hard

Zipf thereby argues for a tension that should lead to an uneven distribution of word usage.

No formal theory beyond this... (more later [1])

The PoCSverse Data from our man Zipf 11 of 40

Zipt in bri

Zipfian empirics

Yet more Zipfian Empirics





 $\red{8}$ Number of meanings $m_r \propto f_r^{1/2}$ where r is rank and f_r is frequency.

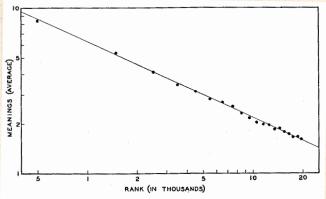


Fig. 2-2. The meaning-frequency distribution of words.

The PoCSverse Data from our man Zipf 12 of 40

Zipf in brief

Zipfian empirics

Yet more Zipfian **Empirics**





Article length in the Encyclopedia Britannica:

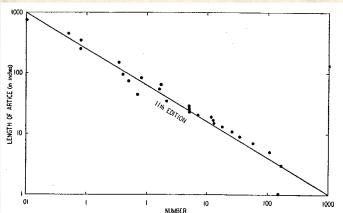


Fig. 5-3. The number of different articles of like length in samples of the 11th edition of the Encyclopaedia Britannica. Lengths in inches.



Not a rank-ordered plot; flipped frequency distribution.



(?) slope of -3/5 corresponds to $\gamma = 5/3$.

The PoCSverse Data from our man Zipf 13 of 40

Zipfian empirics

Yet more Zipfian Empirics



Population size of districts:

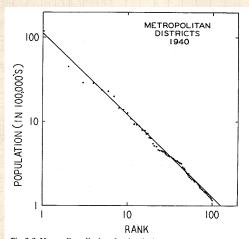


Fig. 9-2. Metropolitan districts. One hundred largest in the U. S. A. in 1940, ranked in the order of decreasing population size.

 $\alpha = 1$ corresponds to $\gamma = 1 + 1/\alpha = 2$.

The PoCSverse Data from our man Zipf 14 of 40

Zipf in brief

Zipfian empirics

Yet more Zipfian **Empirics**





Number of employees in organizations

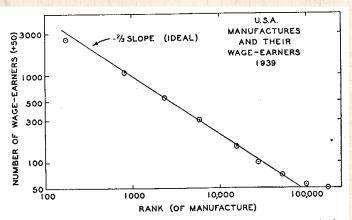


Fig. 9-8. Manufactures and their wage earners in the U.S. A. in 1939, with the manufactures ranked in the order of their decreasing number of wage earners.

The PoCSverse Data from our man Zipf 15 of 40

Zipfian empirics

Yet more Zipfian





 \clubsuit D = distance, P_1 = Chicago's population

Solid line = +1 exponent.

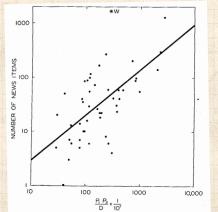


Fig. 9-10. Number of different news items in *The Chicago Tribune* (W is the dateline of Washington, D. C.).

The PoCSverse Data from our man Zipf 16 of 40

Zipf in brief

Zipfian empirics

Yet more Zipfian Empirics



\$ # obituaries in the New York Times for locations with population P_2 .

Rrack D = distance, P_1 = New York's population

Solid line = +1 exponent.

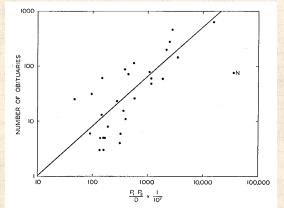


Fig. 9-11. Number of obituaries in *The New York Times* (N represents Newark, New Jersey).

The PoCSverse Data from our man Zipf 17 of 40

Zipf in brief

Zipfian empirics

Yet more Zipfian Empirics



Movement of stuff between cities

 \clubsuit D = distance, P_1 and P_2 = city populations.

Solid line = +1 exponent.

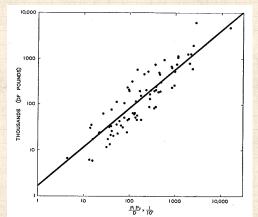


Fig. 9-14. Railway express. The movement by weight (less carload lots) between 13 arbitrary cities in the U. S. A., May 1939.

The PoCSverse Data from our man Zipf 18 of 40

Zipf in brief

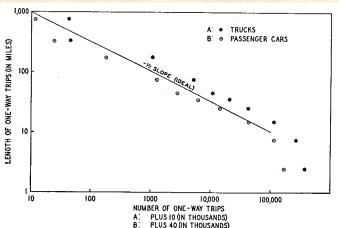
Zipfian empirics

Yet more Zipfian Empirics



& Le

Length of trip versus frequency of trip. Not a rank-ordered plot; flipped frequency distribution. Solid line = -1/2 exponent corresponds to $\gamma=2$.



The PoCSverse Data from our man Zipf 19 of 40

Zipi ili bilei

Zipfian empirics

Yet more Zipfian Empirics



Fig. 9-19. Trucks and passenger cars: the number of one-way trips of like length.

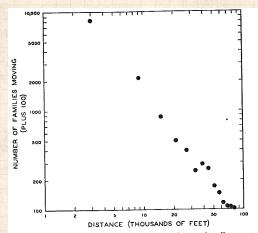


Fig. 9-23. Number of families (plus 100) moving varying distances within or between separated areas in Cleveland during 1933-1935 (adapted from the data of S. A. Stouffer).

The PoCSverse Data from our man Zipf 20 of 40

Zipf in brief

Zipfian empirics
Yet more Zipfian

Empirics





The probability of marriage?



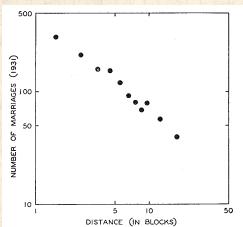


Fig. 9-22. Number of marriage licenses issued to 5,000 pairs of applicants living within Philadelphia in 1931 and separated by varying distances (the data of J. H. S. Bossard).

The PoCSverse Data from our man Zipf 21 of 40

Zipf in brief

Zipfian empirics

Yet more Zipfian **Empirics**



Comment #60 in Math and the City by Strogatz, NYT:

60. May 20, 2009 9:26 am

Link

George Kingsley Zipf was my teacher at Harvard...He had given a class project where we were to see if Chemical Companies when ranked by the number of different chemicles they produced, followed his Law of Least Effort. I missed turning in my assignment due to the accidental death of my father....When I returned from the funeral I was given a message to call Dr. Zipf immediately. I did and when I explained why I was late turning in the data. He said, "Well, your father's gone and I (Zipf) have no pipeline to God. I expect the data will be on my desk tomorrow morning!".....My mother, sister and extended family spread huge books of trade magazines on the kitchen and dining room tables and furiously went to work....We worked until late in the night and finished the project..... I drove to Harvard the next morning and angrily gave the hundreds of 'three by five cards' to Zipf. All he said was, "Thank you." Years later, I wondered whether his'meaness' had really been his way of helping me and my family to take our minds of our grief that day and concentrate on finishing my assignment. In my youth I thought not, but now as I approach 80, I like to think his seemingly hurtful attitude was really an act of kindness,,,,,

TABLE 2-2

The Number-Frequency Relationship, $N\left(f^2-1/4\right)=C$, of (I) some Arbitrary Lower Frequencies of (II) Joyce's *Ulysses* and (III) four Latin plays of Plautus.

1	Calculated N(f ² - 1/4)					
Frequency (f)	II Ulysses	III Plautus				
1	12,324	4,075				
2	15,410	4,490				
3	19,193	4,280				
4	20,239	4,750				
5	22,424	3,985				
6	22,773	4,504				
7	23,546	4,241				
8	23,651	4,399				
9	24,063	4,366				
10	22,145	4,289				
15	21,576	2,922				
20	27,844	5,996				
30	18,000	3,600				
40	25,600	4,800				
50	22,500	5,000				

The PoCSverse Data from our man Zipf 23 of 40

Zipf in brief
Zipfian empirics

Yet more Zipfian Empirics



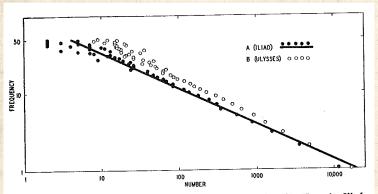


Fig. 2-3. The number-frequency relationship of words. (A) Homer's *Iliad;* (B) James Joyce's *Ulysses*.

The PoCSverse Data from our man Zipf 24 of 40

Zipf in brief

Zipfian empirics
Yet more Zipfian



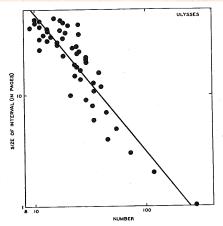


Fig. 2-4. The interval-frequency relationship. The number of different intervals of like size (in pages) between the repetitions of words occurring five times in Joyce's *Ulysses*.

The PoCSverse Data from our man Zipf 25 of 40

Zipf in brief
Zipfian empirics

Yet more Zipfian Empirics



TABLE 2-3

Calculated values of negative slopes, errors, and Y-intercepts of the number, N, of interval-sizes, I_p between the repetition of words in 14 frequency-classes, f_i as fitted to the equation aX + Y = C where $X = \log N$ and $Y = \log I_p$ and where I_f has integral values from 1 through 21 inclusive.

I No. of Analysis	II Frequency of Occur. (f)	III No. of Different Words of like f	Slope of Best Line of Y's (negative) (Y = log It)	V Error (root-mean- square)	VI Y-intercept (antilog thereof)
1	5	906	1.21	.151	716
2	6	637	1.20	.169	666
3	10	222	1.27	.106	677
4	12	155	1.24	.111	491
5	15	96	1.15	.096	328
6	16	86	.96	.124	153
7	17	79	1.22	.174	422
8	18	62	1.20	.120	264
9	19	63	1.21	.148	350
10	20	69	1.29	.124	944
11	21	52	1.05	.138	212
12	22	50	1.10	.117	264
13	23	44	1.24	.113	352
14F	24	34	1.01	.158	136
15Z	24	34	1.05	.147	153

The PoCSverse Data from our man Zipf 26 of 40

Zipf in brief

Zipfian empirics
Yet more Zipfian

Empirics



TABLE 2-4

The dispersion of single-page intervals between the f-1 repetitions of all words that occur with ten arbitrarily selected frequencies of occurrence, f, in Joyce's Ulysses (Hanley's Index).

The First 12 Intervals between Repetitions

No. of	f	/-1	Intervals between Repetitions in Order of Appearance											
Sample	Ľ		1	2	3	4	5	6	7	8	9	10	11	12
1	6	5	62	55	62	58	52		_			-		1
2	12	11	7	19	15	16	9	12	18	16	12	15	14	1
3	16	15	6	10	10	13	18	11	16	11	11	9	11	9
4	17	16	4	3	5	6	4	8	5	10	11	9	14	5
5	18	17	9	11	6	5	6	7	1 7	6	9	6	2	6
6	19	18	3	8	5	11	5	6	13	9	6	5	6	8
7	21	20	3	4	10	5	8	9	3	10	8	11	1 7	7
8	22	21	7	5	8	12	5	0	5	9	6	7	5	Ŕ
9	23	22	3	5	6	- 4	8	4	3	2	7	3	4	1 4
10	24	23	3	5	2	1	3	3	3	3	4	5	2	3

The Intervals from 13 through 23

No. of	,	f - 1	1	nterv	als be	ween	Repe	titions	in O	der o	f App	earan	De .
Sample	Ĺ		13	14	15	16	17	18	19	20	21	22	23
3	16 17	15 16	6	8	12	8							
5 6	18 19	17 18	5	6	10	5	4 7	4					
7 8	21 22	20 21	6	6	2 7	10	7	8 10	4 9	2	2		
9 10	23 24	22 23	5 7	7	3 2	6 2	2 0	7	2	3	1 2	3 8	3

The PoCSverse Data from our man Zipf 27 of 40

Zipf in brief
Zipfian empirics

Yet more Zipfian Empirics






Fig. 2-5. The distribution of intervals between repetitions among the words occurring twenty-four times in James Joyce's *Ulysses*.

The PoCSverse Data from our man Zipf 28 of 40

Zipf in brief
Zipfian empirics

Yet more Zipfian



TABLE 3-1

The Frequencies and Average Lengths of Words (A) in terms of the number of phonemes, and (B) in terms of the number of syllables in (A) American newspaper English and in (B) the Latin of Plautus.

(A) AMERICAN NEWSPAPER ENGLISH

(B) LATIN OF PLAUTUS

		(According to R. C. Eldridge)												
	Number of Occur- rences	Number of Words	Average Number of Phonemes	Number of Occur- rences	Number of Words	Average Number of Phonemes	Number of Occur- rences	Number of Words	Average Number of Syllables	Number of Occur- rences	Number of Words	Average Number of Syllables		
64	10	2976 1079 516 294 212 151 105 84 86 45	(6.656) (6.151) (6.015) (6.081) (5.589) (5.768) (5.333) (5.654) (5.174) (5.377) (4.825)	31 32 33 34 35 36 37 39 40 41 42	6 4 6 2 5 3 2 2 4 1 7	(3.903)	1 2 3 4 5 6 7 8 9	5429 1198 492 299 161 126 87 69 54 43	(3.23) (2.92) (2.77) (2.05) (2.60) (2.53) (2.39) (2.44) (2.35) (2.32) (2.29)	31 32 33 34 35 36 37 38 39 40	8 3 4 6 3 5 7 2 4 3 5	(2.05)		
	12 13 14 15 16 17 18 19 20 21 22 23	37 25 28 26 17 18 10 15 16 13	(5.459) (5.560) (5.00) (4.807) (5.058) (4.166) (6.100) (4.733) (4.687)	43 44 45 46 47 48 49 50 51 52 54	1 4 1 2 5 1 3 3 1 3 1 3 1		12 13 14 15 16 17 18 19 20 21 22	36 33 31 13 25 21 21 11 15 10 8	(2.30) (2.30) (2.09) (2.07) (2.40) (2.09) (2.04) (2.18)	43 44 45 46 47 48 49 50 51 53 54	1 1 1 3 1 1 2 2 4	(1.70)		
	22 23 24 25 26 27 28 29	6 8 6 10 9 6 5	(3.455)	55 56 58 60 61–4290	1 2 1 71	(3.333)	23 24 25 26 27 28 29	8 9 11 7 7 9 12 4 4 4	(2.08)	54 55 56 58 61 62-514 33,094	1 2 1 3 71 8,437	(1.40)		

The PoCSverse Data from our man Zipf 29 of 40

Zipf in brief
Zipfian empirics

Yet more Zipfian Empirics



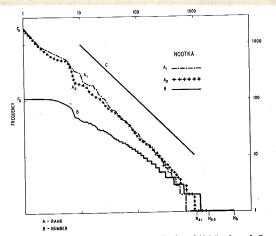


Fig. 3–1. Nootka. The rank-frequency distribution of (A_i) "varimorphs," (A_2) morphemes, and (B) holophrases.

The PoCSverse Data from our man Zipf 30 of 40

Zipf in brief

Zipfian empirics
Yet more Zipfian



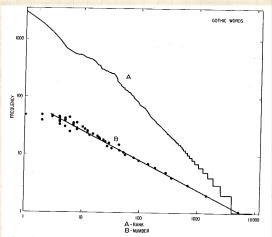


Fig. 3–7. Gothic words. (A) Rank-frequency distribution; (B) number-frequency distribution.

The PoCSverse Data from our man Zipf 31 of 40

Zipf in brief

Zipfian empirics
Yet more Zipfian



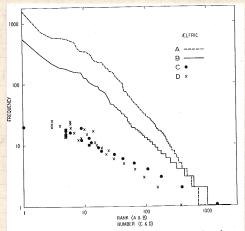


Fig. 3-8. Aelfric's Old English. (A) Rank-frequency distribution of morphemes; (B) rank-frequency distribution of words; (C) number-frequency distribution of morphemes; (D) number-frequency distribution of words.

The PoCSverse Data from our man Zipf 32 of 40

Zipf in brief

Zipfian empirics
Yet more Zipfian

Empirics



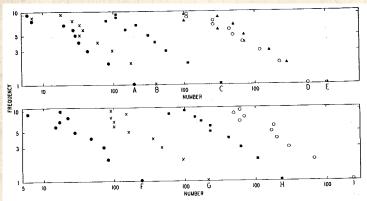


Fig. 3-9. English and German morphemes. The number-frequency distributions of nine different authors.

The PoCSverse Data from our man Zipf 33 of 40

Zipf in brief
Zipfian empirics

Yet more Zipfian Empirics



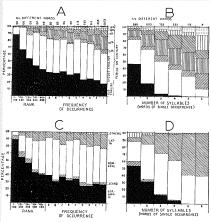


Fig. 3-10. Cultural-chronological strata in English (Eldridge analysis), (A) Chronological strata in words of all occurrences; (B) chronological strata in all words occurring once, according to size in syllables; (C) cultural strata in words of all occurrences; (D) cultural strata in all words occurring once, according to syllables.

The PoCSverse Data from our man Zipf 34 of 40

Zipf in brief

Zipfian empirics
Yet more Zipfian
Empirics



Zipfian empirics (p. 176):

Article length in the Encylopedia Brittanica

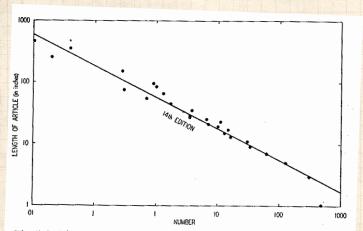


Fig. 5-2. The number of different articles of like length in samples of the 14th edition of the Encyclopaedia Britannica. Lengths in inches.

The PoCSverse Data from our man Zipf 35 of 40

Zipf in brief

Zipfian empirics Yet more Zipfian

Empirics



TABLE 6-1

The X Number of Different Genera of Like Y Number of Different Species of the Flora of Ceylon (After J. C. Willis).

No. of Genera X	No. of Species Y
573	1
176	2
85	3
49	4
36	5
20	6
etc.	

The PoCSverse Data from our man Zipf 36 of 40

Zipf in brief

Zipfian empirics

Yet more Zipfian Empirics



The PoCSverse Data from our man Zipf 37 of 40

Zipf in brief

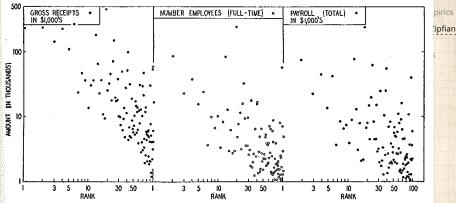


Fig. 9-9. Gross receipts, number of full-time employees, and total payroll of service establishments in the U. S. A. in 1939 when the service establishments are ranked in the order of their decreasing number of members as in Fig. 9-4 supra.



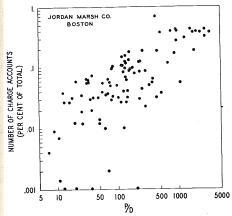


Fig. 9-13. Charge accounts of Jordan Marsh Co., Boston, in 96 cities and towns in Massachusetts, New Hampshire, and Maine, with their percentages of total charge accounts plotted against the communities values of P/D.

The PoCSverse Data from our man Zipf 38 of 40

Zipf in brief

Zipfian empirics
Yet more Zipfian





🙈 # species per genera:

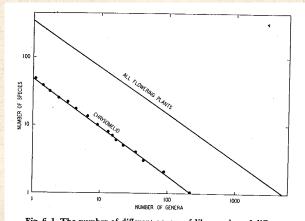


Fig. 6-1. The number of different genera of like number of different species for all flowering plants and for Chrysomelid beetles (from the J. C. Willis data, after reversing the co-ordinates).

The PoCSverse Data from our man Zipf 39 of 40

Zipf in brief

Zipfian empirics

Yet more Zipfian **Empirics**



References I

The PoCSverse Data from our man Zipf 40 of 40

Zipfian empirics

Yet more Zipfian Empirics

References

[1] R. Ferrer-i-Cancho and R. V. Solé. Least effort and the origins of scaling in human language. Proc. Natl. Acad. Sci, 100:788–791, 2003. pdf

[2] G. K. Zipf. Human Behaviour and the Principle of Least-Effort.

Addison-Wesley, Cambridge, MA, 1949.

